# UNITED STATES SECURITIES AND EXCHANGE COMMISSION

**WASHINGTON, DC 20549** 

### Form 10-K

(Mark One)

[X] ANNUAL REPORT PURSUANT TO SECTION 13 OR 15(d) OF THE SECURITIES EXCHANGE ACT OF 1934

For the fiscal year ended December 31, 2020

or

[ ] TRANSITION REPORT PURSUANT TO SECTION 13 OR 15(d) OF THE SECURITIES EXCHANGE ACT (	<b>)F 1934</b>
--	----------------

For the transition period from

Commission file number: 001-38797

### **IMAC Holdings, Inc.**

(Exact Name of Registrant as Specified in its Charter)

### Delaware

(State or Other Jurisdiction of Incorporation or Organization)

### **83-0784691** (I.R.S. Employer

(I.R.S. Employer Identification No.)

### 1605 Westgate Circle, Brentwood, Tennessee

(Address of Principal Executive Offices)

**37027** (Zip Code)

### (844) 266-4622

(Registrant's Telephone Number, Including Area Code)

Securities registered pursuant to Section 12(b) of the Act:

Title of Each Class	Name of Each Exchange on Which Registered	
Common Stock, par value \$0.001 per share	NASDAQ Capital Market	
Warrants to Purchase Common Stock	NASDAQ Capital Market	

Securities registered pursuant to Section 12(g) of the Act: None

Indicate by check mark if the registrant is a well-known seasoned issuer, as defined in Rule 405 of the Securities Act. Yes [ ] No [X]

Indicate by check mark if the registrant is not required to file reports pursuant to Section 13 or Section 15(d) of the Act. Yes [ ] No [X]

Indicate by check mark whether the registrant: (1) has filed all reports required to be filed by Section 13 or 15(d) of the Securities Exchange Act of 1934 during the preceding 12 months (or for such shorter period that the registrant was required to file such reports), and (2) has been subject to such filing requirements for the past 90 days. Yes [X] No [ ]

Indicate by check mark whether the registrant has submitted electronically every Interactive Data File required to be submitted posted pursuant to Rule 405 of Regulation S-T (§232.405 of this chapter) during the preceding 12 months (or for such shorter period that the registrant was required to submit such files). Yes [X] No [ ]

Indicate by check mark whether the registrant is a large accelerated filer, an accelerated filer, a non-accelerated filer, a smaller reporting company, or an emerging growth company. See the definitions of "large accelerated filer," "smaller reporting company," and "emerging growth company" in Rule 12b-2 of the Exchange Act.

Large accelerated filer	[]	Accelerated filer	[]
Non-accelerated filer	[X]	Smaller reporting company	[X]
		Emerging growth company	[X]

If an emerging growth company, indicate by check mark if the registrant has elected not to use the extended transition period for complying with any new or revised financial accounting standards provided pursuant to Section 13(a) of the Exchange Act. [ ]

Indicate by check mark whether the registrant has filed a report on and attestation to its management's assessment of the effectiveness of its internal control over financial reporting under Section 404(b) of the Sarbanes-Oxley Act (15 U.S.C. 7262(b)) by the registered public accounting firm that prepared or issued its audit report.

Indicate by check mark whether the registrant is a shell company (as defined in Rule 12b-2 of the Exchange Act). Yes [ ] No [X]

The aggregate market value of the registrant's voting common stock held by non-affiliates based on the closing stock price on December 31, 2020, was approximately \$17 million. For purposes of this computation only, all executive officers and directors have been deemed affiliates.

The number of outstanding shares of the registrant's common stock, par value \$0.001 per share, as of February 28, 2021 was 13,257,441.

### DOCUMENTS INCORPORATED BY REFERENCE

None.		

### IMAC HOLDINGS, INC.

### FORM 10-K—ANNUAL REPORT For the Fiscal Year Ended December 31, 2020

### **Table of Contents**

		Page
PART I		1
Item 1	<u>Business</u>	1
Item 1A	Risk Factors	15
Item 1B	<u>Unresolved Staff Comments</u>	25
Item 2	<u>Properties</u>	25
Item 3	<u>Legal Proceedings</u>	25
Item 4	Mine Safety Disclosures	25
PART II		26
Item 5	Market for Registrant's Common Equity, Related Stockholder Matters and Issuer Purchases of Equity Securities	26
Item 6	Selected Financial Data	26
Item 7	Management's Discussion and Analysis of Financial Condition and Results of Operations	27
Item 7A	Quantitative and Qualitative Disclosures About Market Risk	43
Item 8	Financial Statements and Supplementary Data	44
Item 9	Changes in and Disagreements with Accountants on Accounting and Financial Disclosures	66
Item 9A	Controls and Procedures	66
Item 9B	Other Information	66
PART III		67
Item 10	Directors, Executive Officers and Corporate Governance	67
Item 11	Executive Compensation	71
Item 12	Security Ownership of Certain Beneficial Owners and Management and Related Stockholder Matters	74
Item 13	Certain Relationships and Related Transactions, and Director Independence	76
Item 14	Principal Accounting Fees and Services	79
PART IV		81
Item 15	Exhibits, Financial Statement Schedules	81
Item 16	Form 10-K Summary	82
<u>Signatures</u>		83

### PART I

### **Cautionary Statement Regarding Forward-Looking Statements**

Portions of this Annual Report on Form 10-K (including information incorporated by reference) include "forward-looking statements" based on our current beliefs, expectations, and projections regarding our business strategies, market potential, future financial performance, industry, and other matters. This includes, in particular, "Item 7 — Management's Discussion and Analysis of Financial Condition and Results of Operations" of this Annual Report on Form 10-K, as well as other portions of this Annual Report on Form 10-K. The words "believe," "expect," "anticipate," "project," "could," "would," and similar expressions, among others, generally identify "forward-looking statements," which speak only as of the date the statements were made. The matters discussed in these forward-looking statements are subject to risks, uncertainties, and other factors that could cause our actual results to differ materially from those projected, anticipated, or implied in the forward-looking statements. The most significant of these risks, uncertainties, and other factors are described in "Item 1A — Risk Factors" of this Annual Report on Form 10-K. Except to the limited extent required by applicable law, we undertake no obligation to update or revise any forward-looking statements, whether as a result of new information, future events, or otherwise.

Unless the context requires otherwise, references herein to "we," "our," "our company," "our business" or "IMAC Holdings" are to IMAC Holdings, Inc., a Delaware corporation, and prior to the Corporate Conversion discussed herein, IMAC Holdings, LLC, a Kentucky limited liability company, and in each case, their consolidated subsidiaries.

### ITEM 1. BUSINESS

### Overview

We are a growing chain of Innovative Medical Advancements and Care (IMAC) Regeneration Centers, combining life science advancements with traditional medical care for movement-restricting diseases and conditions. Our mix of medical and physical procedures is designed to improve patient experiences and outcomes and reduce healthcare costs as compared to other available treatment options. As of December 31, 2020, we own seven, manage seven, and sublease two outpatient clinics that provide regenerative, orthopedic and minimally invasive procedures and therapies. Our treatments are performed by licensed medical practitioners through our regenerative rehabilitation protocols designed to improve the physical health, to advance the quality of life and to lessen the pain of our patients. We do not prescribe opioids, but instead offer an alternative to conventional surgery or joint replacement surgery by delivering minimally invasive medical treatments to help patients with sports injuries, back pain, knee pain, joint pain, ligament and tendon damage, and other related soft tissue conditions. Our employees focus on providing exceptional customer service to give our patients a memorable and caring experience. We believe that we have priced our treatments to be affordable by 95% of the population and are well positioned in the expanding regenerative medical sector.

Our licensed healthcare professionals provide each patient a custom treatment plan that integrates innovative regenerative medicine protocols (representing 16% of our revenue) with traditional, minimally invasive (minimizing skin punctures) medical procedures (representing 50% of our revenue) in combination with physical therapies (representing 31% of our revenue from physical therapy, and remaining 3% of our revenue from chiropractic). We do not use or offer opioid-based prescriptions as part of our treatment options in order to help our patients avoid the dangers of opioid abuse and addiction. We have successfully treated patients that were previously addicted to opioids because of joint or soft tissue related pain. Further, our procedures comply with all professional athletic league drug restriction policies, including the NFL, NBA, NHL and MLB.

Dr. Matthew Wallis, DC, our Chief Operating Officer, opened the first IMAC Regeneration Center in Paducah, Kentucky in August 2000, which remains the flagship location of our current business. Dr. Jason Brame, DC joined Dr. Wallis in 2008. In 2015, Drs. Wallis and Brame hired Jeffrey S. Ervin as our Chief Executive Officer to collectively create and implement their growth strategy. The result was the formal creation of IMAC Holdings, LLC to expand IMAC clinics outside of western Kentucky, with such facilities to remain owned or operated under the group using the IMAC Regeneration Center name and services. In June 2018, we completed a corporate conversion in which IMAC Holdings, LLC was converted to IMAC Holdings, Inc. to consolidate ownership of existing clinics and implement our growth strategy. In February 2019, we completed an initial public offering and our shares commenced trading on the Nasdaq Capital Market.

Since May 2016, IMAC has opened seven outpatient medical clinics, acquired nine physical medicine practices and subleased two outpatient medical clinics for a total of 18 clinics in Kentucky, Missouri, Tennessee, Illinois and Florida. In 2020, we closed two acquired facilities. We intend to further expand the reach of our facilities to other strategic locations throughout the United States. In order to enhance our brand, we have partnered with several active and former professional athletes including Ozzie Smith, David Price, Tony Delk, and Mike Ditka. Our brand ambassadors help deliver awareness to our non-opioid services, emphasizing our ability to treat sports and orthopedic injuries as an alternative to traditional surgeries for joint repair or replacement.

We are focused on providing natural, non-opioid solutions to pain as consumers increasingly demand conservative treatments for an aging population. The demand for our services continues to grow fueled by consumer preferences for organic healthcare solutions over traditionally invasive orthopedic practices. We believe that our regenerative rehabilitation treatments are provided to patients at a much lower price than our primary competitors, including orthopedic surgeons, pain management clinics and hospital systems targeting invasive joint reconstruction. Surgical joint replacements cost several times more than our therapies initially treating the same condition. The U.S. government has recently adopted strict surgery pre-approval initiatives to reduce the cost for CMS and limit the proliferation of opioids since they accompany substantially all joint replacement surgeries.

1

We believe patient satisfaction is driven by our five fundamental beliefs:

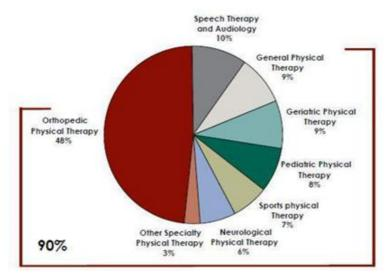
- We believe that the body has the ability to heal itself, and better results occur with our solutions to unlock the body's natural healing process;
- We believe in the power of doctors, from many different specializations, working together for the best patient care possible;
- We believe that employees should know patients by their face, not by a chart number;
- We believe consumers have a choice regardless of physician referral or insurance coverage; and
- We believe a medical setting should be comforting.

We are led by senior executive officers who together have more than 70 years of combined experience in the healthcare services industry. Jeffrey S. Ervin, co-founder of IMAC Holdings and our Chief Executive Officer, joined us in March 2015. Mr. Ervin has a history of sourcing private equity investments and managing private equity operations in the healthcare and other growth industries.. Mr. Ervin earned an M.B.A. degree from Vanderbilt University. The founder of our company, Matthew C. Wallis, DC, a licensed chiropractor, is our Chief Operating Officer. Dr. Wallis has implemented strategies in the company to create consistent operating efficiencies for our sales, marketing and service delivery operations. Sheri F. Gardzina serves as our Chief Financial Officer and joined the company in November 2017. Mrs. Gardzina earned an M.B.A. and M.S. from Northeastern University and is a licensed Certified Public Accountant.

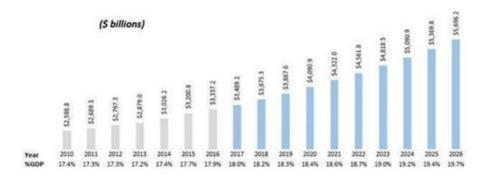
### **Our Market Opportunity**

IBIS World estimated that outpatient rehabilitation in the U.S. is an approximately \$30 billion industry, with approximately 90% of that revenue generated from physical rehabilitation services, including orthopedic, sports, geriatric and other forms of physical medicine. Outpatient rehabilitation is anticipated to grow at a rate of 2% to 7% in the coming years, according to these industry research companies, due to the aging baby boomer generation, sustained high rates of obesity and healthcare reform. As healthcare insurance providers seek to reduce medical costs and government regulation restricts access to opioid pain prescriptions, physical therapy and outpatient services are poised to capture a larger share of healthcare spending. As the workforce continues to grow, employer-based insurance expenditures will increase. In addition, government spending on Medicare will continue to be significant.

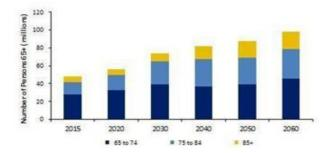
### **Outpatient Rehabilitation Spending by Segment**



According to the Centers for Medicare & Medicaid Services' National Health Expenditure Projections 2017-2026, national healthcare expenditures continue to rise and are projected to grow from an estimated \$3.5 trillion in 2017 to \$5.7 trillion by 2026, representing an average annual rate of growth of 5.5%, reaching a projected 19.7% of U.S. gross domestic product in 2026, as shown below.



Demand for minimally invasive movement corrections and non-opioid pain management has surged with the growth of the baby boomer generation. The U.S. Census estimates that the U.S. population over 65 years of age is projected to more than double from 47.8 million to nearly 98.2 million persons and the 85 and older population is expected to more than triple, from 6.3 million to 19.7 million persons, between 2015 and 2060. Additionally, according to the U.S. Census Bureau, the number of older Americans is increasing as a percentage of the total U.S. population with the number of persons older than 65 estimated to comprise 14.9% of the total U.S. population in 2015 and projected to grow to 23.6% by 2060.



Source: U.S. Census Bureau

This significant demographic shift is changing healthcare consumption patterns. At the same time, individuals who are not eligible for Medicare have faced a significant rise in health insurance premiums. As consumers assume the burden of greater healthcare costs, they are price shopping and considering second opinions from conservative treatment providers like our company.

Despite ongoing consolidation in the outpatient rehabilitation services industry, the industry remains highly fragmented, which has allowed many competitors to enter the market. In such an environment, reputable and successful outpatient clinics will be able to grow through organic expansion and combining services with other providers. While there is significant competition in the industry, we believe no single participant currently captures more than 10% of the market, which may allow existing market participants to distinguish themselves from their competitors as they grow. The attractiveness of outpatient facilities to reduce medical costs has also been seen in other medical areas. Insurer UnitedHealth Group recently purchased surgical care centers and medical practices, with an apparent aim to reduce hospital spending.

### **Our Operations**

We currently operate 16 outpatient medical clinics in five states as of December 31, 2020. Our original clinic opened in August 2000 and remains the flagship location of our current business, which was formally organized in March 2015 with the mission of expanding the reach of our facilities to other strategic locations throughout the United States. Our flagship medical clinic has been operated for more than 20 years by Matthew C. Wallis, DC and Jason Brame, DC, two of our co-founders, and, since March 2015, together with Jeffrey S. Ervin, our third co-founder and the current Chief Executive Officer of our company. This management team continues today throughout the organization incorporating the same strategies used to build and operate the company's flagship location. During 2016 and 2017, we opened five medical clinics and expanded into two new states, Missouri and Tennessee. In 2018, we opened one medical clinic and acquired four physical therapy clinics. In 2019, we acquired a management company that manages three clinics and entered into a management to manage a fourth clinic in Illinois. In 2020, we acquired a chiropractic clinic in Florida, acquired a chiropractic clinic in Missouri and entered into a sublease in Kentucky for a shared space arrangement. During the second half of 2019, we began the implementation of an updated medical and financial platform in our clinics with full integration of this platform during 2020.

Below is a list of our outpatient medical clinics and information about how we own or control these medical clinics:

Clinic Name	Location of Clinic	Date Opened or Acquired	Form and Date of Control	Primary Services Performed
IMAC Regeneration Center	Paducah, Kentucky	August 2000	Managed since June 28, 2018	Regenerative medicine, medical evaluations with x-ray, fluoroscopic spine, joint and appendage injections, and physical medicine
Ozzie Smith Center	Chesterfield, Missouri	May 2016	Full ownership effective June 1, 2018, when remaining 64% interest was acquired	Regenerative medicine, medical evaluations with x-ray, fluoroscopic spine, joint and appendage injections, and physical medicine
IMAC Regeneration Center	Murray, Kentucky	February 2017	Managed since June 28, 2018	Medical evaluations with x-rays, fluoroscopic joint and appendage injections, and physical medicine
David Price Center	Brentwood, Tennessee	May 2017	Managed since November 1, 2016	Regenerative medicine, medical evaluations with x-ray, fluoroscopic spine, joint and appendage injections, and physical medicine
Ozzie Smith Center	St. Peters, Missouri	August 2017	Full ownership effective June 1, 2018, when remaining 64% interest was acquired	Medical evaluations with x-ray, fluoroscopic joint and appendage injections, and physical medicine
David Price Center	Murfreesboro, Tennessee	November 2017	Managed since November 2017	Medical evaluations with x-ray, fluoroscopic joint and appendage injections, and physical medicine
Tony Delk Center	Lexington, Kentucky	July 2018	Managed since July 2, 2018	Medical evaluations with x-ray, fluoroscopic joint and appendage injections, and physical medicine
Advantage Therapy	South Springfield, Missouri	August 2018 (originally opened August 2004)	Full ownership effective August 1, 2018, when 100% interest was acquired	Regenerative medicine, medical evaluations with x-ray, fluoroscopic spine, joint and appendage injections, and physical medicine
Advantage Therapy	North Springfield, Missouri	August 2018 (originally opened March 2013)	Full ownership effective August 1, 2018, when 100% interest was acquired	Occupational and physical therapy
Advantage Therapy	Ozark, Missouri	August 2018 (originally opened November 2015)	Full ownership effective August 1, 2018, when 100% interest was acquired	Medical evaluations , joint and appendage injections, and physical medicine
Mike Ditka Center	Arlington Heights, Illinois	April 2019	Managed since April 19, 2019	Regenerative medicine, medical evaluations with x-ray, fluoroscopic spine, joint and appendage injections, and physical medicine
Mike Ditka Center	Elgin, Illinois	April 2019	Managed since April 19, 2019	Medical evaluations with x-ray, joint and appendage injections, and physical medicine
IMAC Regeneration Center	Rockford, Illinois	November 2019	Managed since November 7, 2019	Regenerative medicine, joint and appendage injections, and physical medicine
IMAC Regeneration Center	Bonita Springs, Florida	January 2020	Full ownership effective January 13, 2020	Medical evaluations , joint and appendage injections, and physical medicine
IMAC Regeneration Center	Richmond, Kentucky	August 2020	Sublease arrangement effective August 18, 2020	Medical evaluations , joint and appendage injections, and physical medicine
Ozzie Smith Center	Webster Groves, Missouri	November 2020	Full ownership effective November 16, 2020	Medical evaluations , joint and appendage injections, and physical medicine

Below is a description of each of our outpatient medical clinics:

*Integrated Medicine and Chiropractic Regeneration Center PSC.* In November 2015, we relocated our Paducah, Kentucky operations into a 10,200 square foot build-to-suit facility. This facility serves as an anchor clinic for the western Kentucky market of roughly 50,000 residents. The clinic performs medical evaluations with x-ray, fluoroscopic spine, joint and appendage injections, regenerative medicine and physical medicine. The lease term ended in December 2020 and is now continuing on a month-to-month basis.

We opened a 4,700 square foot facility in Murray, Kentucky, a town of nearly 15,000 residents near the Tennessee border. This facility provides medical evaluations, fluoroscopic joint and appendage injections, and physical medicine and refers patients to Paducah for regenerative PRP medical procedures. The lease is scheduled to expire in December 2023.

We entered into a sublease agreement for a facility in Richmond, Kentucky in August 2020. The shared space arrangement allows us full access to the space twice weekly. This facility provides chiropractic care and will allow collaboration opportunities in the future.

IMAC of St. Louis, LLC. In January 2016, IMAC of St. Louis, LLC, doing business as the Ozzie Smith Center, executed a lease for a 13,300 square foot facility in Chesterfield, Missouri, a suburb 18 miles west of downtown St. Louis. The Ozzie Smith Center opened in May 2016. The lease agreement runs until August 2026. Dr. Devin Bell, D.O. is the medical director. The clinic performs medical evaluations with x-ray, fluoroscopic spine, joint and appendage injections, regenerative PRP medicine and physical medicine. Namesake Ozzie Smith was inducted into the Major League Baseball Hall of Fame in 2002 and replicas of his 13 gold glove trophies are in the lobby of the clinic.

The Ozzie Smith Center opened a satellite facility in St. Peters, Missouri to assist with demand from suburbs west of the Missouri River. The St. Peters clinic opened for business in July 2017. The lease expires in August 2022. The facility operates under the direction of Dr. Bell and offers patient medical evaluations with x-ray, fluoroscopic joint and appendage injections, and physical medicine.

The Ozzie Smith Center acquired the chiropractic clinic of Lockwood Chiropractic in Webster Groves, Missouri, a suburb of St. Louis, in November 2020. The facility will continue to operate under the direction of Sharon Whalen, D.C. and gives us the opportunity to expand medical services to reach prospective patients while expanding into neighboring suburbs.

**IMAC Regeneration Center of Nashville, PC.** The David Price Center opened in Brentwood, Tennessee in May 2017. Dr. Rachel Rome, M.D. is an anesthesiologist and interventional pain management specialist and serves as its medical director. The 7,500 square foot clinic is leased through July 2024. The clinic performs medical evaluations with x-ray, fluoroscopic spine, joint and appendage injections, regenerative PRP medicine and physical medicine.

In November 2017, we opened a 5,500 square foot facility in Murfreesboro, Tennessee, a southeastern suburb of Nashville with more than 100,000 residents and hometown to David Price. Mr. Price, who was born and raised in middle Tennessee, was the first pick of the 2007 Major League draft from Vanderbilt University. This facility performs patient medical evaluations with x-ray, fluoroscopic joint and appendage injections, and physical medicine. We occupy 10% of the building and the lease expires in October 2022.

*Tony Delk Center.* In March 2018, we purchased a medical practice building in Lexington, Kentucky, for \$1.2 million. The Lexington, Kentucky clinic was our seventh IMAC outpatient medical clinic, which we named the Tony Delk Center, and opened on July 2, 2018. This building was sold in June 2020 and we then entered into a lease for the building that expires in July 2025.

**Advantage Therapy.** In August 2018, we acquired the physical and occupational therapy provider, Advantage Therapy, which operated four locations in the Springfield, Missouri metropolitan area. The South Springfield location originally occupied 5,000 square feet, until it was relocated in September 2019 to a 7,520 square feet location which has a lease that expires in August 2024. The North Springfield, Monett and Ozark locations function as satellite locations. The North Springfield location functions within 2,400 square feet with a lease that expires in May 2022. The Monett location occupied 2,200 square feet pursuant to a lease that expired in February 2021. We negotiated with the landlord to exit the lease early, and closed the facility in December 2020. The Ozark location operated in approximately 1,000 square feet, until it was relocated in 2019 to a 2,740 square foot location with a lease that expires in May 2024. Advantage Therapy is an established business with more than ten years of operations in the Springfield, Missouri market.

**Progressive Health and ISDI.** In April 2019, we acquired the non-medical assets of, and management agreements for, a regenerative medicine and physical medicine practice operating in three locations in the Chicago, Illinois metropolitan area. The Arlington Heights location occupies 3,390 square feet and has a lease which expires in July 2023. The Buffalo Grove location occupied 2,850 square feet and had a lease which expired in July 2020 and was not renewed. The Elgin location occupies 3,880 square feet and has a lease which expires in October 2023.

*Integrative RehabMedicine, SC.* In November 2019, we entered into a management agreement for an occupational and physical therapy practice in Rockford, Illinois. This location occupies 3,056 square feet and has a lease that expires in July 2023.

*Chiropractic Health of Southwest Florida.* In January 2020, we acquired the assets and assumed the building lease liability of Chiropractic Health of Southwest Florida, Inc. in Bonita Springs, Florida. The building lease expires in <u>December</u> 2024. The acquisition of this practice expands our presence into a new market where we have extended our service offering to incorporate medical procedures, to the existing physical therapy, chiropractic care and soft tissue therapies.

### **Our Services**

The licensed healthcare professionals at our clinics work with each patient to create a protocol customized for each patient by utilizing a combination of the following traditional and innovative treatments:

**Medical Treatments.** Our specialized team of doctors work together to provide the latest minimally invasive, prescription-free treatments for movement challenges or pain related to orthopedic conditions. The treatments are customized to treat the underlying condition instead of addressing the challenge with prescriptions or surgeries.

Regenerative Medicine. Regenerative therapy at IMAC Regeneration Centers utilizes undifferentiated cellular tissue to regenerate damaged tissue. The majority of our procedures utilize cells from the patient, harvested under minimal manipulation, and applied during the same visit to the clinic. These autologous cells help to heal degenerative soft tissue conditions, which cause pain or compromise the patient's quality of life. Platelet therapies comprise the greatest percentage of regenerative procedures. Independent studies in this area, including a recent safety and feasibility study published by Dr. Peter B. Fodor, "Adipose Derived Stromal Cell Injections for Pain Management of Osteoarthritis in the Human Knee Joint" (Aesthetic Surgery Journal, February 2016), have supported claims that autologous cell treatments using adipose and bone marrow lead to improved function and decreased pain within joints, muscles and connective tissue and can help alleviate osteoarthritis and degenerative disease. We believe that we have followed the increasingly accepted protocols described in this and other similar studies in connection with our regenerative therapies.

**Physical Medicine.** Our team of medical practitioners start by collaboratively building a personalized physical medicine treatment plan designed to help patients get back to living the life they deserve.

*Physical Therapy.* With a combination of biomechanical loading and tissue mobilization, our licensed physical rehabilitation therapists work with each patient to help the body restore skill within the joint or soft tissue.

*Spinal Decompression.* During this treatment, the spine is stretched and relaxed intermittently in a controlled manner, creating a negative pressure in the disc area that can pull herniated or bulging tissue back into the disc. Whether caused by trauma or degeneration, we realize the impact a spinal injury can have on the quality of one's life and are committed to providing the most innovative, minimally invasive medical technology and care to relieve back pain and restore function.

*Chiropractic Manipulation.* Common for spine conditions, manual manipulation is used to increase range of motion, reduce nerve irritability and improve function.

### **FDA Clinical Trial**

In November 2017, we engaged a medical consulting group to advise us on current regenerative medicine therapy protocols and to organize a clinical trial towards an investigational new drug application (IND) with the FDA, while pursuing a voluntary Regenerative Medicine Advanced Therapy (RMAT) designation. This process is defined under Section 3033 of the 21st Century Cures Act. We intend to conduct an investigator-initiated trial utilizing regenerative advancements to alleviate symptoms of debilitating, neurological conditions and diseases. Stem cell therapy is emerging as a potentially revolutionary new way to treat disease and injury, with wide-ranging medical benefits. It aims to repair damaged and diseased body parts with Healthy new cells provided by stem cell transplants.

The medical consulting group has assisted us in conducting research, establishing patient engagement tools and developing clinical strategies to achieve the IND and RMAT. We executed a technology transfer agreement with a research university to license an FDA Phase I approved mesenchymal stem cell drug candidate. We submitted an IND application with the FDA using this therapeutic product in May 2020, and the FDA Office of Tissues and Advanced Therapies authorized the Phase I clinical trial in August 2020. IMAC physicians were trained to administer treatments within IMAC facilities and the FDA approved opening enrollment for the trial in November 2020. The first enrollee was treated in December 2020, utilizing umbilical cord-derived allogenic mesenchymal stem cells for the treatment of bradykinesia due to Parkinson's disease. The Phase 1 clinical trial consists of a 15-patient dose escalation safety and tolerability study. The trial is being divided into three groups: (1) five patients with bradykinesia due to Parkinson's disease will receive a low dose, (2) five patients will receive a medium intravenous dose, (3) and five patients will receive a high intravenous dose. Each trial participant will receive an intravenous infusion of stem cells and be tracked for 12 months for data collection, as required within the study.

No assurance can be given that the FDA will approve advancement beyond a Phase I study or the RMAT designation. We believe the RMAT designation may be helpful in differentiating our services and gaining a broader collaborative connection with the FDA. Failure to earn the RMAT designation will result in unfulfilled research expenses, but should not have a materially adverse effect on our operations or financial condition.

### **Our Growth and Expansion Strategy**

We have developed a comprehensive approach and well-defined model for new clinic openings ranging from site selection to staffing to acquisition targets and performance metrics. Given the current market valuations, we favor growth through acquisitions of profitable physical medicine centers with a decade or more of history in a current location. We believe these targets can be found with favorable long-term transaction prices in contiguous or current markets to capitalize on operational and marketing efficiencies.

The key elements of our strategy that we believe will continue to propel our growth and expansion are:

*Open New Outpatient Locations and Facilities.* We are in the process of identifying new locations at which to lease, develop, or acquire operating practices to transition into new IMAC Regeneration Centers. We anticipate expansion by acquisition of operating clinics in the midwest and southern United States within the next 12 months. By branching into states with significant demand and underserved populations, we anticipate broader brand recognition and early adoption by patients. We anticipate small expansions within a two hour drive of existing markets will allow us to capitalize on our regional market familiarity and to leverage locally established administrative infrastructure.

Expand Our Service Offerings to Employers, Government Programs, and Self-Insured Health Plans. We launched a corporate accounts division in March 2019 to target employers researching conservative treatment options for their employees. The program is in place to focus on minimizing employee time away from work due to injuries or occupational hazards and limit use of aggressive orthopedic treatments and the threat of opioid abuse for employees enrolled in an employer health plan. Since the creation of the group, we have not only obtained contracts directly with employers, but also achieved designations with federal programs expanding medical access and service offerings for enrollees. In November 2019, we were accepted as a Veterans Affairs Community Care Network provider making IMAC a certified medical center for the 20 million enrollees in a Veterans Affairs administered benefit plan. Additionally, in 2020 most of our clinics achieved network credentialling to treat patients that receive US Department of Labor medical benefits.

Continue to Obtain Endorsements from Well-Known Sports Celebrities. We continue to attract celebrity sports endorsers for each market in which we operate and plan to expand. By collaborating and co-branding with well-known sports figures, patients become more familiar with our brand and associate our company with physical fitness and well-being. Working with sports celebrities that are well-known in our markets and personally recommend our treatments helps establish credibility with patients in those markets.

Accelerate Research and Development of New Regenerative Products. We have licensed a FDA Phase I approved stem cell product from a research university. With this product, we gained FDA authorization to conduct a Phase I clinical trial for the purpose of researching and developing regenerative medicine products for neurological diseases that restrict movement. We began a low-cost clinical trial in 2020 with the goal of identifying innovative treatments to deliver within IMAC Regeneration Centers.

**Expand Our Advertising and Marketing.** We intend to increase our advertising and marketing efforts and reach throughout our primary service areas in order to grow patient volume at our existing facilities and spur interest in newer locations. Our current marketing efforts include a combination of local television, digital and event advertising. We have introduced employer marketing initiatives with help from our celebrity endorsers. While we welcome patients that are referred to us by other healthcare providers, we believe that direct marketing will generate more new patients for our outpatient clinics than relying solely on antiquated medical referral practices.

Offer State-of-the-Art Orthopedic Treatments. Our regenerative rehabilitation techniques are used to prevent arthritis, treat meniscus tears, defeat muscle deterioration and address other damaged tissue conditions. We will continue offering innovative therapies and recently approved medical technologies, including alternative medicine treatments, and will adapt our treatment offerings as new treatments are developed and come to market. By bringing together a diverse array of medical specialists, we are able to treat more health conditions and attract a larger base of patients.

**Launch a Spinal Care and Wellness Clinic.** We have tremendous experience treating patients with back and neck pain and recognize the underserved population for such a widely-impacted symptom. We will launch and test a retail healthcare concept focused on treatments for back and neck pain, soft-tissue recovery, muscle tension, and spinal wellness while providing chiropractic adjustments, nerve and muscle stimulation, and percussion tool therapies.

### **Advertising and Marketing**

Our corporate advertising and marketing efforts focus on increasing our brand awareness and communicating our commitment to "success without major surgery," along with the many other competitive advantages our company offers. Our marketing strategy is to offer an innovative and recently approved medical technologies for movement and orthopedic therapies that appeal to a wide range of potential patients, continually elevate awareness of our brand and generate demand for our outpatient medical services. We rely on a number of channels in this area, including digital advertising, email marketing, social media and affiliate marketing, as well as through strategic partnerships with well-known sports celebrities to build our endorsements and draw patients to our IMAC Regeneration Centers. Our celebrity endorsers appear in our press marketing and social media marketing efforts and help generate interest in our brand and services. We maintain our website at www.imacregeneration.com. We intend to hire additional sales and marketing personnel and increase our spending on sales, marketing and promotion in connection with the continued expansion of our outpatient locations. Advertising and marketing expense was \$933,338 and \$1,238,352 for the years ended December 31, 2020 and 2019, respectively.

Our sales and marketing strategy focuses on active individuals who seek to maintain, restore and maximize their health and wellness. A majority of our customers are located within 25 miles of one of our outpatient medical clinics. During the years ended December 31, 2020 and 2019, no single customer accounted for more than 10% of our consolidated revenue.

### **Competition and Our Competitive Advantages**

The outpatient physical therapy industry is highly competitive, with thousands of clinics across the country. While some of our competitors offer regenerative medical treatments as an effective treatment for degenerative health conditions, we believe that few companies have the multi-disciplinary approach of combining physical therapy and medical professionals working together to generate optimal regenerative health outcomes. One of our major competitive advantages is the ability to deliver medical treatments alongside complementary physical medicine and provide broadly affordable regenerative treatments.

Competitive factors affecting our business include quality of care, cost, treatment outcomes, convenience of location, and relationships with, and ability to meet the needs of, referral and insurance payor sources. Our clinics compete, directly or indirectly, with many types of healthcare providers including the physical therapy departments of hospitals, private therapy clinics, physician-owned therapy clinics, and chiropractors. We may face more intense competition if consolidation of the therapy industry continues.

We believe that we differentiate ourselves from our competition and have been able to grow our business as a result of the following competitive strengths:

**Our Minimally Invasive Approach to Traditional Orthopedic Care.** We pay particular attention to rehabilitating our patients' musculoskeletal system to reduce pain and enhance mobility without major surgery or anesthesia. By combining physical therapy and regenerative medicine, we are able to treat a variety of physical conditions by using a patient's own body to help heal itself.

**Strong Regional Presence.** We own seven and manage nine clinics in five states, providing us significant leverage for implementation of our marketing strategies and utilization of our staff. We believe we offer a broader platform of regenerative therapies than our regional competitors.

**We Do Not Prescribe Addictive Opioids.** We do not use or offer opioid-based prescriptions as part of our treatment options in order to help our patients avoid the dangers of opioid abuse and addiction. We focus on preventing the potential for addiction through our regenerative-based therapies that help alleviate chronic pain.

*Utilizing Diverse Medical Specialists for Customized Care.* Our treatment protocols are customized by a team of medical doctors, nurse practitioners, chiropractors and physical therapists and are designed to heal damaged tissue without major surgery or prescription pain medication. This team approach delivers comprehensive service while avoiding the higher costs of major reconstructive surgery by medical specialists.

### **Protection of Proprietary Information**

We own various U.S. federal trademark registrations and applications, and unregistered trademarks, including the registered mark "IMAC Regeneration Center." We rely on trademark laws in the United States, as well as confidentiality procedures and contractual provisions, to protect our proprietary information and brand. We cannot assure you that existing trademark laws or contractual rights will be adequate for protecting our intellectual property and proprietary information. Protection of confidential information, trade secrets and other intellectual property rights in the markets in which we operate and compete is highly uncertain and may involve complex legal questions. We cannot completely prevent the unauthorized use or infringement of our confidential information or intellectual property rights as such prevention is inherently difficult. Costly and time-consuming litigation could be necessary to enforce and determine the scope of our confidential information and intellectual property protection.

We are not aware of any claims of infringement or other challenges to our rights in our trademarks. We do not expect to need any additional intellectual property rights to carry out our growth and expansion strategy.

For years ended December 31, 2020 and 2019, we did not incur any material time or labor for the development of the technology we use in our operations.

### **Government Regulation**

Numerous federal, state and local regulations regulate healthcare services and those who provide them. Some states into which we may expand have laws requiring facilities employing health professionals and providing health-related services to be licensed and, in some cases, to obtain a certificate of need (that is, demonstrating to a state regulatory authority the need for, and financial feasibility of, new facilities or the commencement of new healthcare services). None of the states in which we currently operate require a certificate of need for the operation of our physical therapy business functions. Our healthcare professionals and/or medical clinics, however, are required to be licensed, as determined by the state in which they provide services. Failure to obtain or maintain any required certificates, approvals or licenses could have a material adverse effect on our business, financial condition and results of operations.

Regulations Controlling Fraud and Abuse. Various federal and state laws regulate financial relationships involving providers of healthcare services. These laws include Section 1128B(b) of the Social Security Act (42 U.S. C. § 1320a-7b(b)) (the "Fraud and Abuse Law"), under which civil and criminal penalties can be imposed upon persons who, among other things, offer, solicit, pay or receive remuneration in return for (i) the referral of patients for the rendering of any item or service for which payment may be made, in whole or in part, by a Federal health care program (including Medicare and Medicaid); or (ii) purchasing, leasing, ordering, or arranging for or recommending purchasing, leasing, ordering any good, facility, service, or item for which payment may be made, in whole or in part, by a Federal health care program (including Medicare and Medicaid). We believe that our business procedures and business arrangements are in compliance with these provisions. However, the provisions are broadly written and the full extent of their specific application to specific facts and arrangements to which we are a party is uncertain and difficult to predict. In addition, several states have enacted state laws similar to the Fraud and Abuse Law, which may be more restrictive than the federal Fraud and Abuse Law.

Stark Law. Provisions of the Omnibus Budget Reconciliation Act of 1993 (42 U.S.C. §1395nn) (the "Stark Law") prohibit referrals by a physician of "designated health services" which are payable, in whole or in part, by Medicare or Medicaid, to an entity in which the physician or the physician's immediate family member has an investment interest or other financial relationship, subject to several exceptions. Unlike the Fraud and Abuse Law, the Stark Law is a strict liability statute. Proof of intent to violate the Stark Law is not required. Physical therapy services are among the "designated health services." Further, the Stark Law has application to our management contracts with individual physicians and physician groups, as well as, any other financial relationship between us and referring physicians, including medical advisor arrangements and any financial transaction resulting from a clinic acquisition. The Stark Law also prohibits billing for services rendered pursuant to a prohibited referral. Several states have enacted laws similar to the Stark Law. These state laws may cover all (not just Medicare and Medicaid) patients. As with the Fraud and Abuse Law, we consider the Stark Law in planning our outpatient clinics, establishing contractual and other arrangements with physicians, marketing and other activities, and believe that our operations are in substantial compliance with the Stark Law. If we violate the Stark Law or any similar state laws, our financial results and operations could be adversely affected. Penalties for violations include denial of payment for the services, significant civil monetary penalties, and exclusion from the Medicare and Medicaid programs.

HIPAA. In an effort to further combat healthcare fraud and protect patient confidentially, Congress included several anti-fraud measures in the Health Insurance Portability and Accountability Act of 1996 ("HIPAA"). HIPAA created a source of funding for fraud control to coordinate federal, state and local healthcare law enforcement programs, conduct investigations, provide guidance to the healthcare industry concerning fraudulent healthcare practices, and establish a national data bank to receive and report final adverse actions. HIPAA also criminalized certain forms of health fraud against all public and private payers. Additionally, HIPAA mandates the adoption of standards regarding the exchange of healthcare information in an effort to ensure the privacy and electronic security of patient information and standards relating to the privacy of health information. Sanctions for failing to comply with HIPAA include criminal penalties and civil sanctions. In February of 2009, the American Recovery and Reinvestment Act of 2009 ("ARRA") was signed into law. Title XIII of ARRA, the Health Information Technology for Economic and Clinical Health Act ("HITECH"), provided for substantial Medicare and Medicaid incentives for providers to adopt electronic health records ("EHRs") and grants for the development of health information exchange ("HIE"). Recognizing that HIE and EHR systems will not be implemented unless the public can be assured that the privacy and security of patient information in such systems is protected, HITECH also significantly expanded the scope of the privacy and security requirements under HIPAA. Most notable are the mandatory breach notification requirements and a heightened enforcement scheme that includes increased penalties, and which now apply to business associates as well as to covered entities. In addition to HIPAA, a number of states have adopted laws and/or regulations applicable in the use and disclosure of individually identifiable health information that can be more stringent than compara

We believe that our operations comply with applicable standards for privacy and security of protected healthcare information. We cannot predict what negative effect, if any, HIPAA/HITECH or any applicable state law or regulation will have on our business.

*Cybersecurity.* We are a medical provider and comply with HIPAA and data sensitivity requirements as regulated by local and federal authorities. Our patient data is hosted, managed and secured with an approved Electronic Medical Record vendor. Cybersecurity is of paramount importance and our executive officers have implemented routine cyber breach insurance policies to protect our company from potential predatory initiatives to access patient and company data. See "Risk Factors — Our reputation and relationships with patients would be harmed if our patients' data, particularly personally identifying data, were to be subject to a cyber-attack or otherwise by unauthorized persons."

### FDA Drug Approval Process

In the United States, pharmaceutical products are subject to extensive regulation by the Food and Drug Administration (the "FDA"). The Federal Food, Drug, and Cosmetic Act ("FDC Act") and other federal and state statutes and regulations, govern, among other things, the research, development, testing, manufacture, storage, recordkeeping, approval, labeling, promotion and marketing, distribution, post-approval monitoring and reporting, sampling and import and export of pharmaceutical products. Failure to comply with applicable U.S. requirements may subject a company to a variety of administrative or judicial sanctions, such as FDA refusal to approve pending new drug applications ("NDAs"), warning or untitled letters, product recalls, product seizures, total or partial suspension of production or distribution, injunctions, fines, civil penalties and criminal prosecution. As a result of these regulations, pharmaceutical product development and approval are very expensive and time consuming.

Pharmaceutical product development for a new product or certain changes to an approved product in the United States typically involves preclinical laboratory and animal tests, the submission to the FDA of an investigational new drug ("IND"), which must become effective before clinical testing may commence, and adequate and well-controlled clinical trials to establish the safety and effectiveness of the drug for each indication for which FDA approval is sought. Satisfaction of FDA pre-market approval requirements typically takes many years and the actual time required may vary substantially based upon the type, complexity and novelty of the product or disease.

Clinical trials to support NDAs for marketing approval are typically conducted in three sequential phases, but the phases may overlap. In Phase 1, the initial introduction of the drug into healthy human subjects or patients, the drug is tested to assess pharmacological actions, side effects associated with increasing doses and, if possible, early evidence on effectiveness. For dermatology products, Phase 2 usually involves trials in a limited patient population to determine metabolism, pharmacokinetics, the effectiveness of the drug for a particular indication, dosage tolerance and optimum dosage, and to identify common adverse effects and safety risks. If a compound demonstrates evidence of effectiveness and an acceptable safety profile in Phase 2 evaluations, Phase 3 clinical trials are undertaken to obtain the additional information about clinical efficacy and safety in a larger number of patients, typically at geographically dispersed clinical trial sites, to permit the FDA to evaluate the overall benefit-risk relationship of the drug and to provide adequate information for the labeling of the drug. In most cases the FDA requires two adequate and well-controlled Phase 3 clinical trials with statistically significant results to demonstrate the efficacy of the drug. A single Phase 3 clinical trial with other confirmatory evidence may be sufficient in rare instances where the study is a large multicenter trial demonstrating internal consistency and a statistically very persuasive finding of an effect on mortality, irreversible morbidity or prevention of a disease with a potentially serious outcome and confirmation of the result in a second trial would be practically or ethically impossible.

After completion of the required activities, including clinical testing, a NDA is prepared and submitted to the FDA. FDA approval of the NDA is required before marketing of the product may begin in the United States.

The FDA also may refer applications for novel drug products, or drug products that present difficult questions of safety or efficacy, to an advisory committee, typically a panel that includes clinicians and other experts, for review, evaluation and a recommendation as to whether the application should be approved. The FDA is not bound by the recommendation of an advisory committee, but it generally follows such recommendations. Before approving an NDA, the FDA will typically inspect one or more clinical sites to assure compliance with the FDA's good clinical practice requirements. Additionally, the FDA typically inspects the facility or the facilities at which the drug is manufactured and may inspect the sponsor company and investigator sites that participated in the clinical trials. The FDA will not approve the product unless compliance with current good manufacturing practice ("cGMP") is satisfactory and the NDA contains data that provide substantial evidence that the drug is safe and effective for the stated indication.

After the FDA evaluates the NDA and the manufacturing facilities, it issues either an approval letter or a complete response letter. A complete response letter generally outlines the deficiencies in the submission and may require substantial additional testing, or information, in order for the FDA to reconsider the application. If, or when, those deficiencies have been addressed to the FDA's satisfaction following FDA review of a resubmission of the NDA, the FDA will issue an approval letter.

An approval letter authorizes commercial marketing of the drug with specific prescribing information for specific indications. As a condition of NDA approval, the FDA may require a risk evaluation and mitigation strategy ("REMS"), to help ensure that the benefits of the drug outweigh the potential risks. REMS can include medication guides, communication plans for healthcare professionals and elements to assure safe use ("ETASU"). ETASU can include, but are not limited to, special training or certification for prescribing or dispensing, dispensing only under certain circumstances, special monitoring and the use of patient registries. The requirement for a REMS can materially affect the potential market and profitability of the drug. Moreover, product approval may require substantial post-approval testing and surveillance to monitor the drug's safety or efficacy. Once granted, product approvals may be withdrawn if compliance with regulatory standards is not maintained or problems are identified following initial marketing.

Changes to some of the conditions established in an approved application, including changes in indications, labeling, or manufacturing processes or facilities, require submission and FDA approval of a new NDA or NDA supplement before the change can be implemented. An NDA supplement for a new indication typically requires clinical data similar to that in the original application, and the FDA generally uses the same procedures and actions in reviewing NDA supplements as it does in reviewing NDAs.

### Section 505(b)(2) New Drug Applications

Most drug products obtain FDA marketing approval pursuant to an NDA filed under section 505(b)(1) of the FDC Act. An alternative is a special type of NDA, commonly referred to as a Section 505(b)(2) NDA ("505(b)(2) NDA"), which enables the applicant to rely, in part, on the FDA's previous approval of a similar product, or published literature, in support of its application.

505(b)(2) NDAs often provide an alternate path to FDA approval for new or improved formulations or new uses of previously approved products. Section 505(b)(2) permits the filing of an NDA where at least some of the information required for approval comes from studies not conducted by, or for, the applicant and for which the applicant has not obtained a right of reference. If the 505(b)(2) NDA applicant can establish that reliance on the FDA's previous approval is scientifically appropriate, it may eliminate the need to conduct certain preclinical or clinical studies of the new product. The FDA may also require companies to perform additional studies or measurements to support the change from the approved product. The FDA may then approve the new product candidate for all, or some, of the label indications for which the referenced product has been approved, as well as for any new indication sought by the Section 505(b)(2) NDA applicant.

### **Biologics**

Biological products used for the prevention, treatment or cure of a disease or condition of a human being are subject to regulation under the FDC Act, except the section of the FDC Act which governs the approval of NDAs. Biological products are approved for marketing under provisions of the Public Health Service Act ("PHSA"), via a Biologics License Application ("BLA"). However, the application process and requirements for approval of BLAs and BLA supplements, including review timelines, are very similar to those for NDAs and NDA supplements, and biologics are associated with similar approval risks and costs as other drugs.

### Post-Approval Requirements

Once a NDA is approved, a product will be subject to certain post-approval requirements. For instance, the FDA closely regulates the post-approval marketing and promotion of drugs, including standards and regulations for direct-to-consumer advertising, off-label promotion, industry-sponsored scientific and educational activities and promotional activities involving the internet. Drugs may be marketed only for the approved indications and in accordance with the provisions of the approved labeling.

Adverse event reporting and submission of periodic safety reports is required following FDA approval of a NDA. The FDA also may require post-marketing testing, known as Phase 4 testing, REMS and surveillance to monitor the effects of an approved product, or the FDA may place conditions on an approval that could restrict the distribution or use of the product. In addition, quality-control, drug manufacture, packaging and labeling procedures must continue to conform to cGMPs after approval. Drug manufacturers and certain of their subcontractors are required to register their establishments with the FDA and certain state agencies. Registration with the FDA subjects entities to periodic unannounced inspections by the FDA, during which the agency inspects manufacturing facilities to assess compliance with cGMPs. Accordingly, manufacturers must continue to expend time, money and effort in the areas of production and quality-control to maintain compliance with cGMPs. Regulatory authorities may withdraw product approvals or request product recalls if a company fails to comply with regulatory standards, if it encounters problems following initial marketing, or if previously unrecognized problems are subsequently discovered.

### Pediatric Information

Under the Pediatric Research Equity Act, NDAs or supplements to NDAs must contain data to assess the safety and effectiveness of the drug for the claimed indications in all relevant pediatric subpopulations and to support dosing and administration for each pediatric subpopulation for which the drug is safe and effective. The FDA may grant full or partial waivers, or deferrals, for submission of data.

The Best Pharmaceuticals for Children Act ("BPCA") provides NDA holders a six-month extension of any exclusivity, patent or non-patent, for a drug if certain conditions are met. Conditions for exclusivity include the FDA's determination that information relating to the use of a new drug in the pediatric population may produce health benefits in that population, the FDA making a written request for pediatric studies and the applicant agreeing to perform, and reporting on, the requested studies within the statutory timeframe. Applications under the BPCA are treated as priority applications, with all of the benefits that designation confers.

### Disclosure of Clinical Trial Information

Sponsors of clinical trials of FDA-regulated products, including drugs, are required to register and disclose certain clinical trial information. Information related to the product, patient population, phase of investigation, study sites and investigators and other aspects of the clinical trial is then made public as part of the registration. Sponsors are also obligated to disclose the results of their clinical trials after completion. Competitors may use this publicly available information to gain knowledge regarding the progress of our programs.

### Regenerative Medicine Advanced Therapies (RMAT) Designation

The FDA has established a Regenerative Medicine Advanced Therapy ("RMAT") designation as part of its implementation of the 21st Century Cures Act, or Cures Act. The RMAT designation program is intended to fulfill the Cures Act requirement that the FDA facilitate an efficient development program for, and expedite review of, any drug that meets the following criteria: (1) it qualifies as a RMAT, which is defined as a cell therapy, therapeutic tissue engineering product, human cell and tissue product, or any combination product using such therapies or products, with limited exceptions; (2) it is intended to treat, modify, reverse, or cure a serious or life-threatening disease or condition; and (3) preliminary clinical evidence indicates that the drug has the potential to address unmet medical needs for such a disease or condition. Like breakthrough therapy designation, RMAT designation provides potential benefits that include more frequent meetings with FDA to discuss the development plan for the product candidate, and eligibility for rolling review and priority review. Products granted RMAT designation may also be eligible for accelerated approval on the basis of a surrogate or intermediate endpoint reasonably likely to predict long-term clinical benefit, or reliance upon data obtained from a meaningful number of sites, including through expansion to additional sites. RMAT-designated products that receive accelerated approval may, as appropriate, fulfill their post-approval requirements through the submission of clinical evidence, clinical studies, patient registries, or other sources of real world evidence (such as electronic health records); through the collection of larger confirmatory data sets; or via post-approval monitoring of all patients treated with such therapy prior to approval of the therapy.

Other Regulatory Factors. Political, economic and regulatory influences are fundamentally changing the healthcare industry in the United States. Congress, state legislatures and the private sector continue to review and assess alternative healthcare delivery and payment systems. Potential alternative approaches could include mandated basic healthcare benefits, controls on healthcare spending through limitations on the growth of private health insurance premiums and Medicare and Medicaid spending, the creation of large insurance purchasing groups, and price controls. Legislative debate is expected to continue in the future and market forces are expected to demand only modest increases or reduced costs. For instance, managed care entities are demanding lower reimbursement rates from healthcare providers and, in some cases, are requiring or encouraging providers to accept capitated payments that may not allow providers to cover their full costs or realize traditional levels of profitability. We cannot reasonably predict what impact the adoption of federal or state healthcare reform measures or future private sector reform may have on our business.

In recent years, federal and state governments have launched several initiatives aimed at uncovering behavior that violates the federal civil and criminal laws regarding false claims and fraudulent billing and coding practices. Such laws require providers to adhere to complex reimbursement requirements regarding proper billing and coding in order to be compensated for their services by government payers. Our compliance program requires adherence to applicable law and promotes reimbursement education and training; however, a determination that our clinics' billing and coding practices are false or fraudulent could have a material adverse effect on us.

As a result of our participation in the Medicare and Medicaid programs, we are subject to various governmental inspections, reviews, audits and investigations to verify our compliance with these programs and applicable laws and regulations. Managed care payers may also reserve the right to conduct audits. An adverse inspection, review, audit or investigation could result in refunding amounts we have been paid; fines penalties and/or revocation of billing privileges for the affected clinics; exclusion from participation in the Medicare or Medicaid programs or one or more managed care payer network; or damage to our reputation.

We and our outpatient medical clinics are subject to federal and state laws prohibiting entities and individuals from knowingly and willfully making claims to Medicare, Medicaid and other governmental programs and third-party payers that contain false or fraudulent information. The federal False Claims Act encourages private individuals to file suits on behalf of the government against healthcare providers such as us. As such suits are generally filed under seal with a court to allow the government adequate time to investigate and determine whether it will intervene in the action, the implicated healthcare providers often are unaware of the suit until the government has made its determination and the seal is lifted. Violations or alleged violations of such laws, and any related lawsuits, could result in (i) exclusion from participation in Medicare, Medicaid and other federal healthcare programs, or (ii) significant financial or criminal sanctions, resulting in the possibility of substantial financial penalties for small billing errors that are replicated in a large number of claims, as each individual claim could be deemed a separate violation. In addition, many states also have enacted similar statutes, which may include criminal penalties, substantial fines, and treble damages.

### **Employees and Human Capital Management**

As of February 28, 2021, we employed 139 individuals, of which 106 were full-time employees. As of that date, none of our employees were governed by collective bargaining agreements or were members of a union. We consider our relations with our employees to be very good. We expect to add employees in 2021 as we implement organic and acquisition growth strategies. Integrating new staff into our culture is important for developing a positive work environment and maintaining future job satisfaction. Since December 2017, we have issued a semi-annual employee satisfaction survey to identify opportunities to enhance our corporate culture. We strive for greater diversity and inclusion through our employment and management practices. Today, our full-time employees range in age from 18-68 years, 33% of our executive team is female, 40% of our medical doctors represent a racial minority, and 72% of our full-time staff is female. We remain further committed to increasing the diversity of our employee base.

In the states in which our current outpatient clinics are located, persons performing designated medical or physical therapy services are required to be licensed by the state. Based on standard employee screening systems in place, all persons currently employed by us who are required to be licensed are licensed. We are not aware of any federal licensing requirements applicable to our employees.

### **Medical Advisory Board**

We have a Medical Advisory Board comprised of all IMAC medical physicians. The Advisory Board meets quarterly to discuss matters relating to our therapies, range of medical treatments and strategic direction, and periodically presents its suggestions to our Board and to executive management. On March 20, 2020, the Advisory Board met to complete a COVID-19 preparedness plan. Members of the Advisory Board are reimbursed by us for out-of-pocket expenses incurred in serving on the Advisory Board.

### **Business Transactions**

In June 2018, we completed the following transactions with Clinic Management Associates, LLC (which merged into IMAC Management Services, LLC), IMAC of St. Louis, LLC and IMAC Regeneration Management of Nashville, LLC (the "June Transactions"). In August 2018, we completed transactions with Advantage Therapy, LLC and BioFirma, LLC (the "August Transactions" and, with the June Transactions, the "Transactions"). Information concerning our recent transactions is set forth below.

Integrated Medicine and Chiropractic Regeneration Center PSC. Our wholly-owned subsidiary, IMAC Management Services, LLC, holds a long-term Management Services Agreement with Integrated Medicine and Chiropractic Regeneration Center PSC, a professional service corporation controlled by our co-founders Matthew C. Wallis, DC and Jason Brame, DC, which operates two IMAC Regeneration Centers in Kentucky. The Management Services Agreement is exclusive, extends through June 2048 and will automatically renew annually each year thereafter unless written notice is given within 180 days prior to the completion of the extended term. On June 29, 2018, Clinic Management Associates, LLC, controlled by Drs. Wallis and Brame, merged with and into our subsidiary IMAC Management Services, LLC. IMAC Management Services, LLC provides exclusive comprehensive management and related administrative services to the IMAC Regeneration Centers under the Management Services Agreement. Pursuant to the merger agreement with Clinic Management Associates, LLC, we agreed to pay cash or issue shares of our common stock having a value of \$4,598,576 to its former owners. In August 2018, Drs. Wallis and Brame agreed to accept shares of our common stock upon the closing of our initial public offering, which was completed in February 2019, in lieu of any further payments for remaining consideration to be paid under the merger agreement. Under the Management Services Agreement, we will receive service fees based on the cost of the services we provide, plus a specified markup percentage, and a discretionary annual bonus.

IMAC of St. Louis, LLC. We entered into a Unit Purchase Agreement with the equity owners of IMAC of St. Louis, LLC to acquire the remaining 64% of the outstanding units of the limited liability company membership interests we did not already own. This entity, doing business as the Ozzie Smith Center, operates two locations in Missouri. Pursuant to the terms of the Unit Purchase Agreement, we agreed to pay IMAC of St. Louis, LLC's former owners upon the closing our initial public offering, which was completed in February 2019, \$1,000,000 in cash and the remainder in shares of common stock for aggregate consideration of \$1,490,632. The former owners of IMAC of St. Louis, LLC received shares of our common stock upon the closing of our initial public offering in lieu of any further payments for remaining consideration to be paid under the Unit Purchase Agreement. The effective date of the transaction was June 1, 2018.

IMAC Regeneration Management of Nashville, LLC. We entered into a Unit Purchase Agreement with the equity owners of IMAC Regeneration Management of Nashville, LLC to acquire the remaining 24% of the outstanding units of the limited liability company membership interests we did not already own for \$110,000 payable in shares of our common stock upon the closing our initial public offering, which was completed in February 2019, and \$190,000 principal amount of 4% convertible notes (on the same terms as in our 2018 private placement described below). The effective date of this transaction was June 1, 2018. IMAC Regeneration Management of Nashville, LLC, now our 100%-owned subsidiary, and IMAC Regeneration Center of Nashville, P.C. previously agreed to a long-term, exclusive management services agreement on November 1, 2016.

Integrated Medicine and Chiropractic Regeneration Center PSC, IMAC Management Services, LLC, IMAC of St. Louis, LLC and IMAC Regeneration Management of Nashville, LLC are related companies having common ownership with us and our controlling stockholders and have been operating together with us as a single group since 2015.

**Advantage Hand Therapy and Orthopedic Rehabilitation, LLC.** In August 2018, we purchased 100% of the outstanding units of Advantage Hand Therapy and Orthopedic Rehabilitation, LLC, a physical and occupational therapy business with four clinics serving the Springfield, Missouri metropolitan area. The purchase price was \$22,930 in cash (which was paid at the closing of the Unit Purchase Agreement) and \$870,000 payable in shares of our common stock upon the closing our initial public offering, which was completed in February 2019.

**BioFirma, LLC.** On August 20, 2018, we acquired a 70% ownership position in BioFirma, LLC for \$1,000 in cash. On October 1, 2019, the minority interest holder in BioFirma assigned the remaining 30% ownership interest to us in exchange for the assumption of the liabilities associated with such interest. On December 31, 2019, we completed the sale of substantially all of the assets of BioFirma to Self Care Regeneration LLC for proceeds of \$320,800, plus reimbursement of certain expenses, all of which were due to be paid to us no later than June 29, 2020. As of December 31, 2020, the acquirer of the assets had paid \$10,000 in cash and transferred to us medical supplies valued at \$82,500 as a payment in-kind. We have written off the remainder of the selling price, \$257,000, as uncollectible . The acquisition and disposition of this entity was not considered significant as measured under specific financial tests of the SEC.

**Progressive Health and ISDI.** In April 2019, we acquired the non-medical assets of, and management agreements for, a regenerative medicine and physical medicine practice operating in three locations in the Chicago, Illinois metropolitan area. The purchase price was \$4,159,570, which was paid in 1,002,306 shares of our common stock. The Arlington Heights location occupies 3,390 square feet and has a lease which expires in July 2023. The Buffalo Grove location occupies 2,850 square feet and has a lease which expired in July 2020. The Elgin location occupies 3,880 square feet and has a lease which expires in October 2023.

*Integrative RehabMedicine, SC.* In November 2019, we entered into a management agreement for a one year term that auto-renews for an occupational and physical therapy practice in Rockford, Illinois. This location occupies 3,056 square feet and has a lease that expires in July 2023.

Chiropractic Health of Southwest Florida. In January 2020, we acquired the assets and assumed the building lease liability of Chiropractic Health of Southwest Florida, Inc. (CHSF) in Bonita Springs, Florida. The building lease expires in <u>December</u> 2024. The acquisition of this practice

expands into a new market where we can provide additional services from what was being provided, which included physical therapy, chiropractic care and soft tissue therapies.

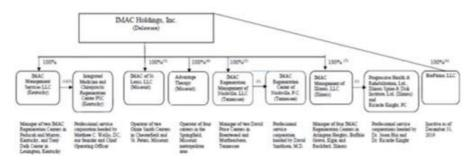
*Campbell Chiropractic.* In August 2020, we entered into a sublease agreement with Campbell Chiropractic in Richmond, Kentucky. The shared space arrangement allows us full access to the space twice weekly. This facility provides chiropractic care and will allow collaboration opportunities in the future.

**Lockwood Chiropractic, LLC.** We acquired the chiropractic clinic of Lockwood Chiropractic in Webster Groves, Missouri, a suburb of St. Louis, in a Practice Purchase Agreement in November 2020. The facility will continue to operate under the direction of Sharon Whalen, D.C. and will provide us the opportunity to provide our services to a wider patient base outside the city.

### **Corporate Information and Incorporation**

The first IMAC Regeneration Center was organized in August 2000 as a Kentucky professional service corporation. That center was the forerunner to our current business and remains our flagship location. Matthew C. Wallis, DC and Jason Brame, DC, together with Jeffrey S. Ervin, became the founding members of IMAC Holdings, LLC, a Kentucky limited liability company organized in March 2015, to expand our management team to support our clinical expansion while meeting the requirements of state healthcare practice guidelines and ownership laws.

The following chart reflects the corporate structure of our key operating units:



Percentages above refer to our ownership of subsidiaries' limited liability company membership interests as of December 31, 2020.

- (1) As required by applicable state law, our medical clinics in Kentucky and Tennessee are held in professional service corporations owned entirely by licensed medical practitioners because the clinics are engaged in the practice of medicine through physicians and nurse practitioners. We are able to manage these medical clinics through limited liability companies that enter into management services agreements with the professional service corporations that own the clinics. Under these agreements, we provide exclusive comprehensive management and related administrative services to the professional service corporation and receive management fees. Due to this financial and operational control by contract, our financial statements consolidate the financial results of the professional service corporations. See "Business Our Operations."
- (2) Our medical clinics in Kentucky are held in Integrated Medicine and Chiropractic Regeneration Center PSC, a professional service corporation owned by Matthew C. Wallis, DC and Jason Brame, DC. IMAC Management Services LLC, our 100%-owned subsidiary, and Integrated Medicine and Chiropractic Regeneration Center PSC agreed to a long-term, exclusive management services agreement on June 28, 2018. See "Business Transactions."
- (3) We previously owned 36% of the outstanding limited liability company membership interests of IMAC of St. Louis, LLC, and acquired the remaining 64% of the outstanding units on June 1, 2018. See "Business Business Transactions."
- (4) We acquired 100% of the outstanding units of Advantage Hand Therapy and Orthopedic Rehabilitation, LLC in August 2018. See "Business Business Transactions."
- (5) We previously owned 76% of the outstanding limited liability company membership interests of IMAC Regeneration Management of Nashville, LLC, and acquired the remaining 24% of the outstanding units on June 1, 2018. Our medical clinics in Tennessee are held in IMAC Regeneration Center of Nashville, P.C., a professional service corporation headed by Rachel Rome, M.D., the centers' medical director. IMAC Regeneration Management of Nashville, LLC, now our 100%-owned subsidiary, and IMAC Regeneration Center of Nashville, P.C. agreed to a long-term, exclusive management services agreement on November 1, 2016. See "Business Business Transactions."
- (6) On August 20, 2018, we acquired a 70% ownership position in BioFirma, LLC for \$1,000 in cash. On October 1, 2019, the minority interest holder in BioFirma assigned the remaining 30% ownership interest to us in exchange for the assumption of the liabilities associated with such interest. On December 31, 2019, we completed the sale of substantially all of the assets of BioFirma to Self Care Regeneration LLC, and BioFirma is no longer an active entity. See "Business Business Transactions."
- (7) On April 19, 2019, ISDI Holdings II and PHR Holdings merged with and into our wholly owned subsidiary IMAC Management of Illinois, LLC. In November 2019, IMAC Management of Illinois, LLC entered into a management agreement for an occupational and physical therapy practice in Rockford, Illinois. See "Business Business Transactions."
- (8) On January 9, 2020, we completed an all-cash asset purchase of Chiropractic Health of Southwest Florida, Inc. in Bonita Springs, Florida. See "Business Business Transactions."
- (9) On November 9, 2020, we acquired 100% the assets of Lockwood Chiropractic, LLC in Webster Groves, Missouri. See "Business Business Transactions."

Our consolidated financial statements include the accounts of IMAC Holdings, Inc. and the following entities which are consolidated due to direct ownership of a controlling voting interest or other rights granted to us as the sole general partner or managing member of the entity: IMAC Regeneration Center of St. Louis, LLC ("IMAC St. Louis"), IMAC Management Services, LLC ("IMAC Management"), IMAC Regeneration Management, LLC ("IMAC Texas") IMAC Regeneration Management of Nashville, LLC ("IMAC Nashville") IMAC Management of Illinois, LLC ("IMAC Illinois"), Advantage Hand Therapy and Orthopedic Rehabilitation, LLC ("Advantage Therapy") and IMAC Management of Florida, LLC ("IMAC Florida"); the following entity which is consolidated with IMAC Regeneration Management of Nashville, LLC due to control by contract: IMAC Regeneration Center of Nashville, PC ("IMAC Nashville PC"); the following entities which are consolidated with IMAC Management of Illinois, LLC due to control by contract: Progressive Health and Rehabilitation, Ltd., Illinois Spine and Disc Institute, Ltd. and Ricardo Knight, P.C.; the following entity which is consolidated with IMAC Management Services, LLC due to control by contract: Integrated Medicine and Chiropractic Regeneration Center PSC (Kentucky PC).

Effective June 1, 2018, IMAC Holdings converted into a Delaware corporation and we changed our name to IMAC Holdings, Inc., which is referred to herein as the Corporate Conversion. In conjunction with the conversion, all of our outstanding membership interests were exchanged on a proportional basis into shares of common stock.

Our principal executive offices are located at 1605 Westgate Circle, Brentwood, Tennessee 37027 and our telephone number is (844) 266-IMAC (4622). We maintain a corporate website at <a href="http://www.imacregeneration.com">http://www.imacregeneration.com</a>.

### **Available Information**

We file electronically with the Securities and Exchange Commission (the "SEC"), our annual reports on Form 10-K, quarterly reports on Form 10-Q, and current reports on Form 8-K pursuant to Section 13(a) or 15(d) of the Securities Exchange Act of 1934 ("Exchange Act"). The public may read and copy any materials filed by us with the SEC at the SEC's Public Reference Room at 100 F Street, NW, Washington, D.C. 20549. The public may obtain information on the operation of the SEC's Public Reference Room by calling the SEC at 1-800-SEC-0330. The SEC maintains an Internet site (<a href="www.sec.gov">www.sec.gov</a>), which contains reports, proxy and information statements, and other information regarding issuers that file electronically with the SEC.

Our annual reports on Form 10-K, quarterly reports on Form 10-Q, current reports on Form 8-K, and all amendments to those reports are available free of charge on our website at <a href="https://imacregeneration.com">https://imacregeneration.com</a> as soon as reasonably practicable after such material is electronically filed with, or furnished to, the SEC. Such reports will remain available on our website for at least 12 months and are also available free of charge by written request or by contacting us at 844-266-4622.

The contents of our website or any other website are not incorporated by reference into this Annual Report.

### ITEM 1A. RISK FACTORS

In addition to the information set forth at the beginning of this Form 10-K entitled "Cautionary Statement Regarding Forward-Looking Statements," you should consider that there are numerous and varied risks, known and unknown, that may prevent us from achieving our goals. If any of these risks actually occur, our business, financial condition or results of operation may be materially and adversely affected. In such case, the trading price of our securities could decline and investors could lose all or part of their investment. These risk factors may not identify all risks that we face and our operations could also be affected by factors that are not presently known to us or that we currently consider to be immaterial to our operations.

### Risks Relating to Our Company, Business and Industry

We recorded a net loss for the twelve months ended December 31, 2020 and December 31, 2019 and there can be no assurance that our future operations will result in net income.

For the twelve months ended December 31, 2020, and December 31, 2019, we had net revenue of approximately \$12,835,200 and \$15,126,000, respectively, and we had net loss of approximately \$5,003,700 and \$6,497,200, respectively. At December 31, 2020, we had stockholders' equity of approximately \$7,813,200 and an accumulated deficit of approximately \$15,045,800. At December 31, 2019, we had stockholders' equity of approximately \$7,937,300 and an accumulated deficit of approximately \$10,042,100. There can be no assurance that our future operations will result in net income. Our failure to increase our revenues or improve our gross margins will harm our business. We may not be able to sustain or increase profitability on a quarterly or annual basis in the future. If our revenues grow more slowly than we anticipate, our gross margins fail to improve or our operating expenses exceed our expectations, our operating results will suffer. The fee we charge for our management services may decrease, which would reduce our revenues and harm our business. If we are unable to sell our services at acceptable prices relative to our costs, or if we fail to develop and introduce new services on a timely basis and services from which we can derive additional revenues, our financial results will suffer.

### We are in an early stage of development and have a limited operating history upon which to base an estimate of our future performance.

Our current business was formally organized in March 2015 and we currently have 16 outpatient clinics primarily opened since 2017. Accordingly, we have a limited operating history on which to base an estimate of our future performance. Because we lack a long operating history, you do not have either the type or amount of information that would be available to a purchaser of securities of a company with a more substantial operating history. Our growth and expansion strategy is in the early stages of implementation and there can be no assurance that we will be able to implement our strategy or that we will be commercially successful. Our ability to continue as a growing concern is contingent upon our ability to:

- raise sufficient capital through debt and equity raises;
- hire and retain a number of highly skilled employees, including medical and chiropractic doctors, physical therapists and other practitioners;
- lease and develop acceptable premises for our IMAC Regeneration Centers;
- build a consistent patient base within the areas of our medical clinics;
- secure and maintain arrangements with third-party payers, sports celebrity endorsers and other service providers, all on terms favorable or acceptable to our company;
- implement the other numerous necessary portions of our growth and expansion strategy; and
- attain profitable operations.

There can be no assurance that we will be able to accomplish any of the above objectives.

Further, because of our small size and limited operating history, our company is particularly susceptible to adverse effects from changes in the law, economic conditions, consumer tastes, competition and other contingencies or events beyond our control. It may be more difficult for us to prepare for and respond to these types of risks than it would be for a company with an established business and operating cash flow. Due to changing circumstances or an inability to implement any portion of our growth and expansion strategy, we may be forced to change dramatically our planned operations.

We have suffered a disruption of the operation of our business as a result of the outbreak of coronavirus in the United States. Closures due to government orders or guidance and other related effects of the coronavirus pandemic may cause a material adverse effect on our business.

In March 2020, federal, state and local government authorities issued orders and guidance in order to combat the spread of the coronavirus pandemic. These actions have required or encouraged our patients to remain at home except for essential activities and may reduce patient visits to our clinics. For example, the governor of Kentucky ordered all chiropractic facilities in the state of Kentucky to close effective March 20, 2020, which caused us to close our Kentucky chiropractic facilities until such order is lifted. The full extent and duration of such actions and their impacts over the longer term remain uncertain and dependent on future developments that cannot be accurately predicted at this time, such as the severity and transmission rate of the coronavirus and the extent and effectiveness of containment actions taken.

The coronavirus pandemic appears likely to cause significant economic harm across the United States, and the negative economic conditions that may result in reduced patient demand in our industry. We may experience a material loss of patients and revenue as a result of the suspension of any operations. Initiatives to implement telehealth engagement with patients may not be adopted by existing and new patients. Patient habits may also be altered in the medium to long term. Negative economic conditions, a decrease in our revenue and consequent longer term trends harmful to our business may all exert pressure on our company during the pendency of emergency restrictions on our operations and beyond. Due to such conditions, we terminated the employment of 11% of our employees on March 20, 2020, to reduce costs associated with non-essential personnel.

We cannot predict with certainty when public health and economic conditions will return to normal. A decline in patient visits and/or the possible suspension of operations mandated in response to the coronavirus, and the consequent loss of revenue and cash flow during this period may make it difficult for us to obtain capital necessary to fund our operations.

We may fail completely to implement key elements of our growth and expansion strategy, which could adversely affect our operations and financial performance.

If we cannot implement one or more key elements of our growth and expansion strategy, including raising sufficient capital, hiring and retaining qualified staff, leasing and developing acceptable premises for our medical clinics, securing necessary service contracts on favorable or adequate terms, generating sufficient revenue and achieving numerous other objectives, our projected financial performance may be materially adversely affected. Even if all of the key elements of our growth and expansion strategy are successfully implemented, we may not achieve the favorable results, operations and financial performance that we anticipate.

The development and operation of our medical clinics will require additional capital, and we may not be able to obtain additional capital on favorable or even acceptable terms. We may also have to incur additional debt, which may adversely affect our liquidity and operating performance.

Our ability to successfully grow our business and implement our growth and expansion strategy depends in large part on the availability of adequate capital to finance operations. We can give no assurance that we will continue to have sufficient capital to support the continued operations of our company. Changes in our growth and expansion strategy, lower than anticipated revenue for the medical clinics, unanticipated and/or uncontrollable events in the credit or equity markets, changes to our liquidity, increased expenses, and other events may cause us to seek additional debt or equity financing. Financing may not be available on favorable or acceptable terms, or at all, and our failure to raise capital could adversely affect our operations and financial condition.

Additional equity financing may result in a dilution of the pro rata ownership stake of our stockholders. Further, we may be required to offer subsequent investors investment terms, such as preferred distributions and voting rights, that are superior to the rights of existing stockholders, which could have an adverse effect on the value of the investment of our existing stockholders.

Additional debt financing, if available, may involve significant cash payment obligations, covenants and financial ratios that restrict our ability to operate and grow our business, and would cause us to incur additional interest expense and financing costs. As a consequence, our operating performance may be materially adversely affected.

We have a holding company ownership structure and will depend on distributions from our operating subsidiaries to meet our obligations. Contractual or legal restrictions applicable to our subsidiaries or controlled companies could limit payments or distributions from them.

We are a holding company and derive all of our operating income from, and hold substantially all of our assets through, our subsidiaries. The effect of this structure is that we will depend on the earnings of our subsidiaries, and the payment or other distributions to us of these earnings, to meet our obligations. Provisions of law, like those requiring that dividends be paid only out of surplus, and provisions of any future indebtedness, may limit the ability of our subsidiaries to make payments or other distributions to us. Our subsidiaries also control and manage the non-professional aspects of certain other professional service corporations under management services agreements, which could (although they do not currently) contain contractual restrictions on a professional service corporation's ability to pay service fees to us. The assets of these professional service corporations are not included in our consolidated balance sheets. Additionally, in the event of the liquidation, dissolution or winding up of any of our subsidiaries, creditors of that subsidiary (including trade creditors) will generally be entitled to payment from the assets of that subsidiary before those assets can be distributed to us.

We incur substantial start-up expenses for our medical clinics and do not expect to make a profit at any clinic until at least six months after opening each medical clinic.

We will incur substantial expenses to implement our growth and expansion strategy, including costs for leasing and developing the premises for each medical clinic, purchasing medical and office equipment, purchasing medical supplies and inventory, marketing and advertising, recruiting and hiring staff, and other expenses. We estimate that it will take at least \$700,000 to open each clinic, with an additional \$300,000 of operating capital and \$200,000 credit line needed to purchase equipment and fund operating losses during the first six months of operation. These start-up costs may increase if there are any delays, problems or other events not currently anticipated. Although we expect each medical clinic to become profitable approximately six months after opening based on our experience with opening the Ozzie Smith Centers in Chesterfield, Missouri in May 2016 and in St. Peters, Missouri in August 2017, and the IMAC Regeneration Center in Murray, Kentucky in February 2017, no guarantee can be made that any of the clinics or our company overall will operate profitably. By way of example, the David Price Center in Brentwood, Tennessee, which opened in May 2017, initially experienced unforeseen delays in staffing, construction and marketing launch. If we do not reach profitability and recover our start-up expenses and other accumulated operating losses, stockholders will likely suffer a significant decline in the value of their investment.

We may be unable to obtain financing on acceptable terms, or at all, which could materially adversely affect our operations and ability to successfully implement our growth and expansion strategy.

Our growth and expansion strategy relies on obtaining sufficient financing, including one or more equipment lines to purchase medical and office equipment and one or more lines of credit for operating and related expenses. We may not be able to obtain financing on acceptable terms or in the amount anticipated by our growth and expansion strategy. If unable to secure the amount of financing anticipated by our growth and expansion strategy, we may be unable to implement one or more portions of our growth and expansion strategy. If we accept less favorable terms for our financing than anticipated, we may incur additional expenses and restrictions on operations and may be less liquid and less profitable than expected. Should either of these events occur, we could suffer material adverse effects to our ability to implement our growth and expansion strategy and operate successfully.

We may seek additional funding through a combination of equity offerings, debt financing, government or third-party funding, commercialization, marketing and distribution arrangements and other collaborations, strategic alliances and licensing arrangements. Additional funding may not be available to us on acceptable terms or at all. In addition, the terms of any financing may adversely affect the holdings or rights of the stockholders. Any new equity securities we issue could have rights, preferences, and privileges superior to those of holders of our existing capital stock. In addition, the issuance of additional shares by us, or the possibility of such issuance, may cause the market price of our shares to decline. Any debt financing secured by us in the future could involve restrictive covenants relating to our capital-raising activities and other financial and operational matter, which may make it more difficult for us to obtain additional capital and the pursue business opportunities.

If we are unable to obtain funding on a timely basis, we may be required to significantly curtail one or more of our efforts, our ability to support our business growth and to respond to business challenges could be significantly limited, and we could be forced to halt operations. Accordingly, our business may fail, in which case you would lose the entire amount of your investment in our common stock.

## Our independent registered public accounting firm has indicated that our financial condition raises substantial doubt as to our ability to continue as a going concern.

Our financial statements have been prepared assuming that we will continue to operate as a going concern, which contemplates the realization of assets and the satisfaction of liabilities in the normal course of business. However, our independent registered public accounting firm has included in its audit opinion for the year ended December 31, 2020 a statement that there is substantial doubt as to our ability to continue as a going concern as a result of continued losses and financial condition at December 31, 2020, unless we are able to obtain additional financing, enter into strategic alliances or sell assets. The reaction of investors to the inclusion of a going concern statement by our auditors, our current lack of cash resources and our potential inability to continue as a going concern may adversely affect our share price and our ability to raise new capital or enter into strategic alliances. If we become unable to obtain additional capital and to continue as a going concern, we may have to liquidate our assets and the values we receive for our assets in liquidation or dissolution could be significantly lower than the values reflected in our financial statements.

### We plan to incur indebtedness to implement our growth and expansion strategy and, as a consequence, may be unprofitable and unsuccessful in achieving our financial and operating goals.

We plan to finance some of our start-up and operating costs through debt leveraging, including one or more equipment lines and one or more lines of credit. This debt could adversely affect our financial performance and ability to:

- implement our growth and expansion strategy;
- recoup start-up costs;
- operate profitably;
- maintain acceptable levels of liquidity;
- obtain additional financing in the future for working capital, capital expenditures, development and other general business purposes;
- obtain additional financing on favorable terms; and
- compete effectively or operate successfully under adverse economic conditions.

### We will manage, but will not own, certain of the medical clinics or employ the medical service providers who will treat patients at the clinics.

Several of our medical clinics will be owned exclusively by a professional service corporation in order to comply with state laws regulating the ownership of medical practices. We will, in turn, through a contractual arrangement, provide long-term, exclusive management services to those professional service corporations and their medical professionals. All employees who provide direct medical services to patients will be employed by the professional service corporation. These management services agreements protect us from certain liability and provide a structured engagement to deliver non-medical, comprehensive management and administrative services to help the medical professionals operate the business. The management services agreements authorize us to act on behalf of the professional service corporation, but do not authorize the professional service corporations to act on our behalf or enter into contracts with third parties on our behalf. We will employ the non-medical provider staff for the clinics and provide comprehensive management and administrative services to help the professional service corporation operate the clinics. We may also loan money to the professional service corporation and operational success highly dependent on the professional service corporation. Under our management service agreements, we provide exclusive comprehensive management and related administrative services to the professional service corporation and receive management fees. Due to this financial and operational control by contract, our financial statements consolidate the financial results of the professional service corporations. However, we will have little, if any, tangible assets as to those operations. These characteristics increase the risk associated with an investment in our company.

### Our management services agreements may be terminated.

The management services agreements we have with several of our clinics may be terminated by mutual agreement of us and the applicable clinic, by a non-breaching party after 30 days following an uncured breach by the other party, upon a bankruptcy of either party or by us upon 90 days' prior written notice to the clinic. The termination of a management services agreement would result in the termination of payment of management fees from the applicable clinic, which could have an adverse effect on our operating results and financial condition.

### We do not control the delivery of medical care at any of our facilities.

We have no direct control over the medical care in any of our facilities. State medical boards govern the licensing and delivery of medical care within a state. For this reason, the medical practitioners are solely responsible for making medical decisions with their abilities and experience. We run the risk of being associated with a medical practitioner that performs poorly or does not comply with medical board legislation. When we are responsible for the recruitment or staffing of medical professionals, we may hire a professional that delivers care outside of medical protocols. Our inability to exercise control over the medical care and managed centers increases the risks associated with an investment in our company.

State medical boards may amend licensing requirements for medical service providers, service delivery oversight for midlevel practitioners, and ownership or location requirements for the delivery of medical treatments.

We have no direct control over the medical care in any of our facilities. State medical boards govern the licensing and delivery of medical care within a state. Each state medical board controls the level of licensing required for each medical practitioner and the requirements to obtain such a license to deliver medical care. Furthermore, the state medical board typically determines the required practitioner oversight for medical practitioners based on their license achieved, earned degrees and continuing education. The current requirements for these practitioners may change in the future and we run the risk of additional expenses necessary to meet the state medical board requirements. The state medical board may also determine the location in which services are delivered. We risk the loss of revenue or retrofitting expense if the state medical board amends location requirements for the delivery of certain treatments. Similarly, state medical boards may amend ownership or management requirements for the operation of medical clinics within their respective state. The board may also investigate or dispute the legal establishment of owned or managed medical clinics. We risk a material loss of ownership of or management control and subsequent fee from medical clinics that are in our possession or control.

### Adverse medical outcomes are possible with conservative and minimally invasive treatments.

Medical practitioners performing services at our IMAC facilities run the risk of delivering treatments for which the patient may experience a poor outcome. This is possible with non-invasive and minimally invasive services alike, including the use of autologous treatments in which a patient's own cells are used to regenerate damaged tissues. At our IMAC Regeneration Centers, a minimally invasive treatment involves puncturing the skin with a needle or a minor incision which could lead to infection, bleeding, pain, nausea, or other similar results. Non-invasive and conservative physical medicine treatments may possibly cause soft tissue tears, contusions, heart conditions, stroke, and other physically straining conditions. The treatments or potential clinical research studies may yield further patient risks. An adverse outcome may include but not be limited to a loss of feeling, chronic pain, long-term disability, or death. We have obtained medical malpractice coverage in the event an adverse outcome occurs. However, the insurance limits may be exceeded or liability outside of the coverage may adversely impact the financial performance of the business, including any potential negative media coverage on patient volume.

Potential conflicts of interest exist with respect to the management services agreement that we have entered into concerning our clinics in Kentucky, and it is possible our interests and the affiliated owners of those clinics may diverge.

Our medical clinics in Kentucky are held by a professional service corporation that is owned by Matthew C. Wallis, DC, our Chief Operating Officer, a director and co-founder of our company, and Jason Brame, DC, a co-founding member of our company, in order to comply with the state's laws regulating the ownership of medical practices. The professional service corporation directs the provision of medical services to patients and employs the physicians and registered nurses at the clinics, we do not. Rather, pursuant to the terms of a long-term, exclusive management services agreement, we employ the non-medical provider staff for the clinics and provide comprehensive management and administrative services to help the professional service corporation operate the clinics. We believe that the service fees and other terms of our management services agreement are standard in the outpatient healthcare practice area. Nonetheless, the management services agreement presents the possibility of a conflict of interest in the event that issues arise with regard to the respective medical and non-medical services being provided at the clinics, including quality of care issues of which we become aware and billing and collection matters that we handle on behalf of the physician practices, where our interests may diverge from those of Drs. Wallis and Brame acting on behalf of the professional service corporation. No such issues, however, have occurred during this arrangement.

The management services agreement provides that we will have the right to control the daily operations of the medical clinics subject, in the case of practicing medicine, to the direction of Drs. Wallis and Brame acting on behalf of the professional service corporation. Our interests with respect to such direction may be at odds with those of Drs. Wallis and Brame, requiring them to recuse themselves from our decisions relating to such matters, or even from further involvement with our company.

We comply with applicable state law with respect to transactions (including business opportunities and management services agreements) involving potential conflicts. Applicable state corporate law requires that all transactions involving our company and any director or executive officer (or other entities with which they are affiliated) are subject to full disclosure and approval of the majority of the disinterested independent members of our Board of Directors, approval of the majority of our stockholders or the determination that the contract or transaction is intrinsically fair to us. More particularly, our policy is to have any related party transactions (i.e., transactions involving a director, an officer or an affiliate of our company) be approved solely by a majority of the disinterested independent directors serving on the Board of Directors.

Drs. Wallis and Brame are significant holders of our outstanding shares of common stock and we anticipate they will continue to own a significant percentage of our outstanding shares. Dr. Wallis founded our original IMAC medical clinic in Paducah, Kentucky in August 2000 and, with Jeffrey S. Ervin, our Chief Executive Officer, founded our current company in March 2015. Dr. Wallis, working with Mr. Ervin, will be substantially responsible for selecting the business direction we take, the medical clinics we open in the future and the services we may provide. The management services agreement may present Drs. Wallis and Brame with conflicts of interest.

The loss of the services of Jeffrey S. Ervin or Matthew C. Wallis, DC for any reason would materially and adversely affect our business operations and prospects.

Our financial success is dependent to a significant degree upon the efforts of Jeffrey S. Ervin, our Chief Executive Officer, and Matthew C. Wallis, DC, our Chief Operating Officer. Mr. Ervin, who has unique knowledge regarding the roll-out of our IMAC Regeneration Centers, and Dr. Wallis, who has extensive business contacts, would be extremely difficult to replace. We have entered into employment arrangements with Mr. Ervin and Dr. Wallis, however there can be no assurance that Mr. Ervin or Dr. Wallis will continue to provide services to us. A voluntary or involuntary departure by either executive could have a materially adverse effect on our business operations if we were not able to attract a qualified replacement for him in a timely manner. We do not have a key-man life insurance policy for our benefit on the life of either Mr. Ervin or Dr. Wallis.

We may fail to obtain the business licenses and any other licenses necessary to operate our medical clinics, or the necessary engineering, building, occupancy and other permits to develop the premises for the clinics, which would materially adversely affect our growth and expansion strategy.

If we cannot obtain approval for business licenses or any other licenses necessary to operate our medical clinics, it could materially adversely affect our growth and expansion strategy and could result in a failure to implement our growth and expansion strategy. Failure to obtain the necessary engineering, building, occupancy and other permits from applicable governmental authorities to develop the premises for our medical clinics could also materially adversely affect our growth and expansion strategy and could result in a failure to implement our growth and expansion strategy.

We may face strong competition from other providers in our primary service areas, and increased competition from new competitors, which may hinder our ability to obtain and retain customers.

We will be in competition with other more established companies using a variety of treatments for the conditions and ailments that our services are intended to treat, including orthopedic surgeons, pain management clinics, hospital systems and outpatient surgery centers providing joint reconstruction and related surgeries. These companies may be better capitalized and have more established name recognition than us. We may face additional competition in the future if other providers enter our primary service areas. Competition from existing providers and providers that may begin competing with us in the future could materially adversely affect our operations and financial performance.

Further, the services provided by our company are relatively new and unique. We cannot be certain that our services will achieve or sustain market acceptance, or that a sufficient volume of patients in the Kentucky, Missouri, Tennessee and Illinois areas will utilize our services. We will be in competition with alternative treatment methods, including those presently existing and those that may develop in the future. As such, our growth and expansion strategy carries many unknown factors that subject us and our investors to a high degree of uncertainty and risk.

### We are competing in a dynamic market with risk of technological change.

The market for medical, physical therapy and chiropractic services is characterized by frequent technological developments and innovations, new product and service introductions, and evolving industry standards. The dynamic character of these products and services will require us to effectively use leading and new technologies, develop our expertise and reputation, enhance our current service offerings and continue to improve the effectiveness, feasibility and consistency of our services. There can be no assurance that we will be successful in responding quickly, cost-effectively and sufficiently to these and other such developments.

### Our success will depend largely upon general economic conditions and consumer acceptance in our primary service areas.

Our current primary service areas are located in certain geographical areas in the states of Kentucky, Missouri, Tennessee, Illinois and Florida. Our operations and profitability could be adversely affected by a local economic downturn, changes in local consumer acceptance of our approach to healthcare, and discretionary spending power, and other unforeseen or unexpected changes within those areas.

We are required to comply with numerous government laws and regulations, which could change, increasing costs and adversely affecting our financial performance and operations.

Medical and chiropractic service providers are subject to extensive federal, state and local regulation, including but not limited to regulation by the U.S. Food and Drug Administration, Centers for Medicare & Medicaid Services, and other government entities. We are subject to regulation by these entities as well as a variety of other laws and regulations. Compliance with such laws and regulations could require substantial capital expenditures. Such regulations may be changed from time to time, or new regulations adopted, which could result in additional or unexpected costs of compliance.

Changes to national health insurance policy and third-party insurance carrier fee schedules for traditional medical treatments could decrease patient revenue and adversely affect our financial performance and operations.

Political, economic and regulatory influences are subjecting medical and chiropractic service providers, health insurance providers and other participants in the healthcare industry in the United States to potential fundamental changes. Potential changes to nationwide health insurance policy are currently being debated. We cannot predict what impact the adoption of any federal or state healthcare reform or private sector insurance reform may have on our business.

We receive payment for the services we render to patients from their private health insurance providers and from Medicare and Medicaid. If third-party payers change the expected fee schedule (the amount paid by such payers for services rendered by us), we could experience a loss of revenue, which could adversely affect financial performance.

At the present time, most private health insurance providers do not cover the regenerative medical treatments provided at our medical clinics. However, traditional physical medical treatments provided at our medical clinics, such as physical therapy, chiropractic services and medical evaluations, are covered by most health insurance providers. Medicare and Medicaid take the same position as private insurers and reimburse patients for traditional physical medical treatments but not for regenerative medical treatments. If private health insurance providers and Medicaid were to begin covering regenerative medical treatments, the revenue we would receive on a per-treatment basis would likely decline given their tighter fee schedules. Further, such a change might result in increased competition as additional healthcare providers begin offering our customized services.

### We could be adversely affected by changes relating to the IMAC Regeneration Center brand name.

We are a holding company in which our medical clinics are formed in separate subsidiaries. Our subsidiaries are currently operating in Kentucky, Missouri, Tennessee, Illinois and Florida. As a consequence of this entity structure, any adverse change to the brand, reputation, financial performance or other aspects of the IMAC Regeneration Center brand at any one location could adversely affect the operations and financial performance of the entire company.

### We will depend heavily on the efforts of our key personnel, as well as sports celebrity endorsers.

Our success depends, to a significant extent, upon the efforts and abilities of our officers and key employees, including medical and chiropractic doctors and other practitioners, and our sports celebrity endorsers. Loss or abatement of the services of any of these persons, or any adverse change to the sports celebrity endorsers, could have a material adverse effect on us and our business, operations and financial performance.

Our success also will depend on our ability to identify, attract, hire, train and motivate highly skilled managerial personnel, medical doctors, chiropractors, licensed physical therapists, and other practitioners. Failure to attract and retain key personnel could have a material adverse effect on our business, prospects, financial condition and results of operation. Further, the quality, philosophy and performance of key personnel could adversely affect our operations and performance.

### We may incur losses that are not covered by insurance.

We maintain insurance policies against professional liability, general commercial liability and other potential losses of our company. All of the regenerative, medical, physical therapy and chiropractic treatments performed at our clinics are covered by our malpractice insurance; however, there is an upper limit to the payout allowable in the event of our malpractice. Poor patient outcomes for healthcare providers may result in legal actions and/or settlements outside of the scope of our malpractice insurance coverage. Regenerative medicine represents approximately 2% of our patient visits and 20% of our revenue. Future innovations in regenerative medicine may require review or approval of such innovations by governmental regulators. During formal research studies performed in collaboration with regulators, we may be required to obtain new insurance policies and there is no assurance that insurance policy underwriters will provide coverage for such research initiatives. If an uninsured loss or a loss in excess of insured limits occurs, our financial performance and operation could suffer material adverse effects.

### We are susceptible to risks relating to investigation or audit by the Centers for Medicare & Medicaid Services ("CMS"), health insurance providers and the IRS.

We may be audited by CMS or any health insurance provider that pays us for services provided to patients. Any such audit may result in reclaimed payments, which would decrease our revenue and adversely affect our financial performance. Our federal tax returns may be audited by the IRS and our state tax returns may be audited by applicable state government authorities. Any such audit may result in the challenge and disallowance of some of our deductions or an increase in our taxable income. No assurance can be made with regard to the deductibility of certain tax items or the position taken by us on our tax returns. Further, an audit or any litigation resulting from an audit could unexpectedly increase our expenses and adversely affect financial performance and operations.

### The Food and Drug Administration has pursued bad actors in the regenerative medicine therapy industry, and we could be included in any broad investigation.

The U.S. Food and Drug Administration has pursued bad actors in the regenerative medicine therapy industry. Since we provide regenerative medicine treatments, we may be subject to broad investigations from the FDA or state medical boards regarding the marketing and medical delivery of our treatments. In November 2017, we engaged a medical consulting group to advise us on current protocols in this area and to organize a clinical trial towards an investigational new drug application with the FDA, while pursuing a voluntary regenerative medicine advanced therapy (RMAT) designation under Section 3033 of the 21st Century Cures Act.

Any significant disruption in our computer systems or those of third parties that we utilize in our operations could result in a loss or degradation of service and could adversely impact our business.

Our reputation and ability to attract, retain and serve our patients and users is dependent upon the reliable performance of our computer systems and those of third parties that we utilize in our operations. These systems may be subject to damage or interruption from earthquakes, adverse weather conditions, other natural disasters, terrorist attacks, power loss, telecommunications failures, computer viruses, computer denial of service attacks or other attempts to harm these systems. Interruptions in these systems, or to the internet in general, could make our service unavailable or impair our ability to deliver content to our customers. Service interruptions, errors in our software or the unavailability of computer systems used in our operations could diminish the overall attractiveness of our services to existing and potential patients. In addition, during the second half of 2019, we began the implementation of an updated medical and financial platform in our clinics.

Our servers and those of third parties we use in our operations are vulnerable to computer viruses, physical or electronic break-ins and similar disruptions and periodically experience directed attacks intended to lead to interruptions and delays in our service and operations as well as loss, misuse or theft of data. Any attempt by hackers to disrupt our service or otherwise access our systems, if successful, could harm our business, be expensive to remedy and damage our reputation. We have implemented certain systems and processes to thwart hackers and, to date, hackers have not had a material impact on our service or systems. However, this is no assurance that hackers may not be successful in the future. Efforts to prevent hackers from disrupting our service or otherwise accessing our systems are expensive to implement and may limit the functionality of or otherwise negatively impact our service offering and systems. Any significant disruption to our service or access to our systems could result in a loss of patients and adversely affect our business and results of operation.

We utilize our own communications and computer hardware systems located either in our facilities or in that of a third-party data center. In addition, we utilize third-party internet-based or "cloud" computing services in connection with our business operations. We also utilize third-party content delivery networks to help us stream content to our patients and other parties over the internet. Problems faced by us or our service providers, including technological or business-related disruptions, could adversely impact the experience of our audiences and users.

During the normal course of business, we may choose to pursue services with a different third-party vendor or pursue a change in systems which could result in interruptions and delays in our service and operations as well as loss, misuse, or theft of data. We have implemented systems and processes to mitigate these risks and, to date, have not experienced a material impact on our services or systems due to change in systems or third-party. However, this is no assurance that a change in systems or services used by us or a change in third-party vendors may not have a material impact in the future. Any significant disruption to our service or access to our systems could result in a loss of patients and adversely affect our business and results of operations.

Our reputation and relationships with patients would be harmed if our patients' data, particularly personally identifying data, were to be subject to a cyber-attack or otherwise accessed by unauthorized persons.

We maintain personal data regarding our patients, including their names and other information. With respect to personally identifying data, we rely on licensed encryption and authentication technology to secure such information. We also take measures to protect against unauthorized intrusion into our patients' data. Despite these measures, we could experience, though we have not to date experienced, a cyber-attack or other unauthorized intrusion into our patients' data. Our security measures could also be breached due to employee error, malfeasance, system errors or vulnerabilities, or otherwise. In the event our security measures are breached, or if our services are subject to attacks that impair or deny the ability of patients to access our services, current and potential patients may become unwilling to provide us the information necessary for them to become users of our services or may curtail or stop using our services. In addition, we could face legal claims for such a breach. The costs relating to any data breach could be material and exceed the limits of the insurance we maintain against the risks of a data breach. For these reasons, should an unauthorized intrusion into our patients' data occur, our business could be adversely affected. Changes to operating rules could increase our operating expenses and adversely affect our business and results of operations.

Changes in accounting principles or guidance, or in their interpretations, could result in unfavorable accounting charges or effects, including changes to our previously filed consolidated financial statements, which could cause our stock price to decline.

We prepare our consolidated financial statements in accordance with accounting principles generally accepted in the United States of America. These principles are subject to interpretation by the SEC and various bodies formed to interpret and create appropriate accounting principles and guidance. A change in these principles or guidance, or in their interpretations, may have a significant negative effect on our reported results and retrospectively affect previously reported results, which, in turn, could cause our stock price to decline.

### Our management has identified material weaknesses in our internal controls over our financial reporting.

Our Chief Executive Officer and Chief Financial Officer carried out an evaluation of the effectiveness of the design and operation of our disclosure controls and procedures, as defined in Rules 13a-15(e) and 15d-15(e) of the Exchange Act. Based on that evaluation, our Chief Executive Officer and Chief Financial Officer concluded that our disclosure controls and procedures are not effective because of certain material weaknesses in our internal control over financial reporting. The material weaknesses relate to the absence of in-house accounting personnel with the ability to properly account for complex transactions and a lack of separation of duties between accounting and other functions.

We hired a consulting firm to advise on technical issues related to U.S. generally accepted accounting principles as related to the maintenance of our accounting books and records and the preparation of our consolidated financial statements. Although we are aware of the risks associated with not having dedicated accounting personnel, we are also at an early stage in the development of our business. We anticipate expanding our accounting functions with dedicated staff and improving our internal accounting procedures and separation of duties when we can absorb the costs of such expansion and improvement with additional capital resources. In the meantime, management will continue to observe and assess our internal accounting function and make necessary improvements whenever they may be required. If our remedial measures are insufficient to address the material weakness, or if additional material weaknesses or significant deficiencies in our internal control over financial reporting are discovered or occur in the future, our consolidated financial statements may contain material misstatements, and we could be required to restate our financial results. In addition, if we are unable to successfully remediate this material weakness and if we are unable to produce accurate and timely financial statements, our stock price may be adversely affected and we may be unable to maintain compliance with applicable stock exchange listing requirements.

We are an "emerging growth company" and our election to delay adoption of new or revised accounting standards applicable to public companies may result in our consolidated financial statements not being comparable to those of some other public companies. As a result of this and other reduced disclosure requirements applicable to emerging growth companies, our securities may be less attractive to investors.

As a public reporting company with less than \$1.07 billion in revenue during our last fiscal year, we qualify as an "emerging growth company" under the JOBS Act. An emerging growth company may take advantage of specified reduced reporting requirements that are otherwise generally applicable to public companies. In particular, as an emerging growth company, we:

- are not required to obtain an attestation and report from our auditors on our management's assessment of our internal control over financial reporting pursuant to the Sarbanes-Oxley Act;
- are not required to provide a detailed narrative disclosure discussing our compensation principles, objectives and elements and analyzing how those elements fit with our principles and objectives (commonly referred to as "compensation discussion and analysis");
- are not required to obtain a non-binding advisory vote from our stockholders on executive compensation or golden parachute arrangements (commonly referred to as the "say-on-pay," "say-on-frequency" and "say-on-golden-parachute" votes);
- are exempt from certain executive compensation disclosure provisions requiring a pay-for-performance graph and CEO pay ratio disclosure;
- may present only two years of audited financial statements and only two years of related Management's Discussion & Analysis of Financial Condition and Results of Operations, or MD&A; and
- are eligible to claim longer phase-in periods for the adoption of new or revised financial accounting standards under §107 of the JOBS Act.

We intend to take advantage of all of these reduced reporting requirements and exemptions, including the longer phase-in periods for the adoption of new or revised financial accounting standards under §107 of the JOBS Act. Our election to use the phase-in periods may make it difficult to compare our consolidated financial statements to those of non-emerging growth companies and other emerging growth companies that have opted out of the phase-in periods under §107 of the JOBS Act.

Certain of these reduced reporting requirements and exemptions were already available to us due to the fact that we also qualify as a "smaller reporting company" under SEC rules. For instance, smaller reporting companies are not required to obtain an auditor attestation and report regarding management's assessment of internal control over financial reporting, are not required to provide a compensation discussion and analysis, are not required to provide a pay-for-performance graph or CEO pay ratio disclosure, and may present only two years of audited financial statements and related MD&A disclosure.

Under the JOBS Act, we may take advantage of the above-described reduced reporting requirements and exemptions for up to five years after our initial sale of common equity pursuant to a registration statement declared effective under the Securities Act, or such earlier time that we no longer meet the definition of an emerging growth company. In this regard, the JOBS Act provides that we would cease to be an "emerging growth company" if we have more than \$1.07 billion in annual revenue, have more than \$700 million in market value of our common stock held by non-affiliates, or issue more than \$1.0 billion in principal amount of non-convertible debt over a three-year period. Under current SEC rules, however, we will continue to qualify as a "smaller reporting company" for so long as we have a public float (*i.e.*, the market value of common equity held by non-affiliates) of less than \$250 million as of the last business day of our most recently completed second fiscal quarter.

### Risks Related to Ownership of Our Common Stock and Warrants

### Our stock price is volatile and an investment could decline in value.

The market price of our common stock fluctuates substantially as a result of many factors, some of which are beyond our control. During the 52-week period prior to the filing of this Annual Report, the market price of our common stock ranged from a low of \$0.42 per share to a high of \$4.95 per share, and as of February 28, 2021, was \$2.08 per share. These fluctuations could cause you to lose all or part of the value of your investment in our common stock and/or warrants. Factors that could cause fluctuations in the market price of our common stock include the following:

- quarterly variations in our results of operations;
- results of operations that vary from the expectations of securities analysts and investors;
- results of operations that vary from those of our competitors;
- changes in expectations as to our future financial performance, including financial estimates by securities analysts;

- publication of research reports about us or the outpatient medical clinic business;
- announcements by us or our competitors of significant contracts, acquisitions or capital commitments;
- announcements by third parties of significant claims or proceedings against us;
- changes affecting the availability of financing in the outpatient medical services market;
- regulatory developments in the outpatient medical clinic business;
- significant future sales of our common stock;
- additions or departures of key personnel;
- the realization of any of the other risk factors presented in this prospectus; and
- general economic, market and currency factors and conditions unrelated to our performance.

In addition, the stock market in general has experienced significant price and volume fluctuations that have often been unrelated or disproportionate to operating performance of individual companies. These broad market factors may seriously harm the market price of our common stock, regardless of our operating performance. In the past, following periods of volatility in the market price of a company's securities, securities class action litigation has often been instituted. A class action suit against us could result in significant liabilities and, regardless of the outcome, could result in substantial costs and the diversion of our management's attention and resources.

### If our stock price falls below \$1.00 per share, our common stock may be subject to delisting from The Nasdaq Stock Market.

If the bid price of our common stock were to close below the required minimum \$1.00 per share for 30 consecutive business days, we may receive a deficiency notice from Nasdaq regarding our failure to comply with Nasdaq Marketplace Rule 5550(a)(2). If we receive such a notice, pursuant to Marketplace Rule 5810(c)(3)(A), we may become subject to a period of 180 calendar days to regain compliance with Rule 5550(a)(2). If at any time the bid price of our common stock closes at \$1.00 per share or more for a minimum of 10 consecutive business days, we will regain compliance with Rule 5550(a) (2). We received a deficiency notice from Nasdaq in October 2020 when our stock price was below \$1.00 for 30 consecutive days and subsequently received notice that we had regained compliance in November 2020. In the event we do not regain compliance with Rule 5550(a)(2) prior to the expiration of any Nasdaq compliance period, Nasdaq may notify us that our common stock is subject to delisting. We may appeal such a delisting determination to a Nasdaq hearing panel and the delisting may be stayed pending the panel's determination. At such hearing, we would present a plan to regain compliance and Nasdaq would then subsequently render a decision. We are currently evaluating our alternatives to resolve any listing deficiency. To the extent that we are unable to resolve a listing deficiency, there is a risk that our common stock may be delisted from Nasdaq, which would adversely impact liquidity of our common stock and potentially result in even lower bid prices for our common stock.

If securities or industry analysts do not publish or cease publishing research or reports about us, our business or our market, or if they change their recommendations regarding our stock adversely, or if our actual results differ significantly from our guidance, our stock price and trading volume could decline.

The trading market for our common stock will be influenced by the research and reports that industry or securities analysts may publish about us, our business, our market or our competitors. If any of the analysts who may cover us change their recommendation regarding our stock adversely, or provide more favorable relative recommendations about our competitors, our stock price would likely decline. If any analyst who may cover us were to cease coverage of our company or fail to regularly publish reports on us, we could lose visibility in the financial markets, which in turn could cause our stock price or trading volume to decline.

In addition, from time to time, we may release earnings guidance or other forward-looking statements in our earnings releases, earnings conference calls or otherwise regarding our future performance that represent our management's estimates as of the date of release. Some or all of the assumptions of any future guidance that we furnish may not materialize or may vary significantly from actual future results. Any failure to meet guidance or analysts' expectations could have a material adverse effect on the trading price or volume of our stock.

Anti-takeover provisions in our charter documents could discourage, delay or prevent a change in control of our company and may affect the trading price of our common stock.

Our corporate documents and the Delaware General Corporation Law contain provisions that may enable our board of directors to resist a change in control of our company even if a change in control were to be considered favorable by you and other stockholders. These provisions:

- authorize the issuance of "blank check" preferred stock that could be issued by our board of directors to help defend against a takeover attempt;
- establish advance notice requirements for nominating directors and proposing matters to be voted on by stockholders at stockholder meetings;
- provide that stockholders are only entitled to call a special meeting upon written request by 33<sup>1</sup>/<sub>3</sub>% of the outstanding common stock; and
- require supermajority stockholder voting to effect certain amendments to our certificate of incorporation and bylaws.

In addition, Delaware law prohibits large stockholders, in particular those owning 15% or more of our outstanding voting stock, from merging or consolidating with us except under certain circumstances. These provisions and other provisions under Delaware law could discourage, delay or prevent a transaction involving a change in control of our company. These provisions could also discourage proxy contests and make it more difficult for you and other stockholders to elect directors of your choosing and cause us to take other corporate actions you desire.

We have 5,000,000 authorized unissued shares of preferred stock, and our board has the ability to designate the rights and preferences of this preferred stock without your vote.

Our certificate of incorporation authorizes our board of directors to issue "blank check" preferred stock and to fix the rights, preferences, privileges and restrictions, including voting rights, of these shares, without further stockholder approval. The rights of the holders of common stock will be subject to and may be adversely affected by the rights of holders of any preferred stock that may be issued in the future. As indicated in the preceding risk factor, the ability to issue preferred stock without stockholder approval could have the effect of making it more difficult for a third party to acquire a majority of the voting stock of our company thereby discouraging, delaying or preventing a change in control of our company. We currently have no outstanding shares of preferred stock, or plans to issue any such shares in the future.

Concentration of ownership of our common stock among our existing executive officers and directors may limit our other stockholders from influencing significant corporate decisions.

Jeffrey S. Ervin, our Chief Executive Officer, Matthew C. Wallis, DC, our Chief Operating Officer, and our other executive officers and directors own a significant percentage of our outstanding shares. These persons, acting together, are able to influence all matters requiring stockholder approval, including the election and removal of directors and any merger or other significant corporate transactions. The interests of this group of stockholders may not coincide with our interests or the interests of other stockholders.

### We do not expect to pay any dividends on our common stock for the foreseeable future.

We currently expect to retain all future earnings, if any, for future operation, expansion and debt repayment and have no current plans to pay any cash dividends to holders of our common stock for the foreseeable future. Any decision to declare and pay dividends in the future will be made at the discretion of our board of directors and will depend on, among other things, our operating results, financial condition, cash requirements, contractual restrictions and other factors that our board of directors may deem relevant. In addition, we must comply with the covenants in our credit agreements in order to be able to pay cash dividends, and our ability to pay dividends generally may be further limited by covenants of any future outstanding indebtedness we or our subsidiaries incur. As a result, you may not receive any return on an investment in our common stock unless you sell our common stock for a price greater than that which you paid for it.

### ITEM 1B. UNRESOLVED STAFF COMMENTS

None.

### ITEM 2. PROPERTIES

We manage our business operations from our principal executive office in Brentwood, Tennessee, in approximately 2,250 square feet of leased space. Our office lease extends through July 2024, under which we currently pay \$1,455 per month. Our business is conducted at sixteen outpatient medical clinics. Our total rent expense was \$1,156,514 under our office and medical clinic leases for 2020. For more information about our outpatient locations and the terms of their leases, see Item 1, "Business - Our Operations" above.

We believe our present office space and locations are adequate for our current operations and for near-term planned expansion.

### ITEM 3. LEGAL PROCEEDINGS

From time to time, we may become involved in various lawsuits and legal proceedings that arise in the ordinary course of our business, as described below. Litigation is, however, subject to inherent uncertainties, and an adverse result in these or other matters may arise from time to time that may harm our business. We are currently not aware of any legal proceedings or claims that we believe would or could have, individually or in the aggregate, a material adverse effect on us. Regardless of final outcomes, however, any such proceedings or claims may nonetheless impose a significant burden on management and employees and may come with costly defense costs or unfavorable preliminary interim rulings.

### ITEM 4. MINE SAFETY DISCLOSURES

Not applicable.

### **PART II**

# ITEM 5. MARKET FOR REGISTRANT'S COMMON EQUITY, RELATED STOCKHOLDER MATTERS AND ISSUER PURCHASES OF EQUITY SECURITIES

### **Market Information**

In connection with the completion of our initial public offering, our common stock and warrants began trading on the Nasdaq Capital Market on February 13, 2019, under the symbols "IMAC" and "IMACW", respectively.

As of February 28, 2021, there were approximately 22 holders of record of our common stock. We believe that the number of beneficial owners is substantially greater than the number of record holders because a large portion of our common stock is held of record through brokerage firms in "street name."

### **Dividend Policy**

Our board of directors will determine our future dividend policy based on our result of operations, financial condition, capital requirements and other circumstances. We have not previously declared or paid any cash dividends on our common stock. We anticipate that we will retain earnings to support operations and finance the growth of our business. Accordingly, it is not anticipated that any cash dividends will be paid on our common stock in the foreseeable future.

### **Securities Authorized for Issuance Under Equity Compensation Plans**

See "2018 Incentive Compensation Plan" under Item 11 in Part III of this Annual Report.

### ITEM 6. SELECTED CONSOLIDATED FINANCIAL DATA

Not applicable for smaller reporting companies.

### ITEM 7. MANAGEMENT'S DISCUSSION AND ANALYSIS OF FINANCIAL CONDITION AND RESULTS OF OPERATIONS

The following discussion contains forward-looking statements that involve risks and uncertainties. Our actual results could differ materially from those anticipated in these forward-looking statements as a result of various factors, including those set forth previously under the caption "Risk Factors." This Management's Discussion and Analysis of Financial Condition and Results of Operations should be read in conjunction with our audited consolidated financial statements and related notes included elsewhere in this report.

The results of operations for the periods reflected herein are not necessarily indicative of results that may be expected for future periods.

References in this MD&A to "we," "us," "our," "our company," "our business" and "IMAC Holdings" are to IMAC Holdings, Inc., a Delaware corporation and prior to the Corporate Conversion (defined below), IMAC Holdings, LLC, a Kentucky limited liability company, and the following entities which are consolidated due to direct ownership of a controlling voting interest or other rights granted to us as the sole general partner or managing member of the entity: IMAC Regeneration Center of St. Louis, LLC ("IMAC St. Louis"), IMAC Management Services, LLC ("IMAC Management"), IMAC Regeneration Management, LLC ("IMAC Texas") IMAC Regeneration Management of Nashville, LLC ("IMAC Nashville") IMAC Management of Illinois, LLC ("IMAC Illinois"), Advantage Hand Therapy and Orthopedic Rehabilitation, LLC ("Advantage Therapy") and IMAC Management of Florida, LLC ("IMAC Florida"); the following entity which is consolidated with IMAC Regeneration Management of Nashville, LLC due to control by contract: IMAC Regeneration Center of Nashville, PC ("IMAC Nashville PC"); the following entities which are consolidated with IMAC Management of Illinois, LLC due to control by contract: Progressive Health and Rehabilitation, Ltd., Illinois Spine and Disc Institute, Ltd. and Ricardo Knight, P.C.; the following entity which is consolidated with IMAC Management Services, LLC due to control by contract: Integrated Medicine and Chiropractic Regeneration Center PSC (Kentucky PC).

#### Overview

We are a provider of movement and orthopedic therapies and minimally invasive procedures performed through our regenerative and rehabilitative medical treatments to improve the physical health of our patients at our fast-growing chain of IMAC Regeneration Centers which we own or manage. Our outpatient medical clinics provide conservative, minimally invasive medical treatments to help patients with back pain, knee pain, joint pain, ligament and tendon damage, and other related soft tissue conditions. Our licensed healthcare professionals evaluate each patient and provide a custom treatment plan that integrates traditional medical procedures and innovative regenerative medicine procedures in combination with physical medicine. We do not use or offer opioid-based prescriptions as part of our treatment options in order to help our patients avoid the dangers of opioid abuse and addiction. The original IMAC Regeneration Center opened in Kentucky in August 2000 and remains the flagship location of our current business, which was formally organized in March 2015. To date, we have opened seven, acquired seven and sublease two outpatient medical clinics in Kentucky, Missouri, Tennessee, Illinois and Florida, and plan to further expand the reach of our facilities to other strategic locations throughout the United States. We have partnered with several active and former professional athletes, including Ozzie Smith, David Price, Tony Delk and Mike Ditka, in the branding of our IMAC Regeneration Centers. Our outpatient medical clinics emphasize our focus around treating sports and orthopedic injuries as an alternative to traditional surgeries for repair or joint replacement.

We own our medical clinics directly or have entered into long-term management services agreements to operate and control certain of our medical clinics by contract. Our preference is to own the clinics; however, some state laws restrict the corporate practice of medicine and require a licensed medical practitioner or own the clinic. Accordingly, our managed clinics are owned exclusively by a medical professional within a professional service corporation (formed as a limited liability company or corporation) and are under common control with us in order to comply with state laws regulating the ownership of medical practices. We are compensated under management services agreements through service fees based on the cost of the services provided, plus a specified markup percentage, and a discretionary annual bonus determined in the sole discretion of each professional service corporation.

### **Corporate Conversion**

Prior to June 1, 2018, we were a Kentucky limited liability company named IMAC Holdings, LLC. Effective June 1, 2018, we converted into a Delaware corporation pursuant to a statutory merger (the "Corporate Conversion") and changed our name to IMAC Holdings, Inc. All of our outstanding membership interests were exchanged on a proportional basis into shares of common stock of IMAC Holdings, Inc.

Following the Corporate Conversion, IMAC Holdings, Inc. continues to hold all of the property and assets of IMAC Holdings, LLC and all of the debts and obligations of IMAC Holdings, Inc. The purpose of the Corporate Conversion was to reorganize our corporate structure so that the top tier entity in our corporate structure is a corporation rather than a limited liability company and so that our existing owners own shares of our common stock rather than membership interests in a limited liability company. Except as otherwise noted herein, the consolidated financial statements included herein are those of IMAC Holdings, Inc. and its consolidated subsidiaries.

### 2018 Private Placement

In the first six months of 2018, we received gross proceeds of \$1,530,000 from a private placement of our 4% convertible promissory notes. The \$1,530,000 and an additional \$200,000 in existing equity and payments to investors (plus accrued interest) is convertible into 445,559 shares of our common stock, pursuant to the terms of a Securities Purchase Agreement with 23 accredited investors. The principal amount of the promissory notes was convertible into shares of common stock automatically upon the closing our initial public offering, which was completed in February 2019. The conversion price of the promissory notes was an amount reflecting a 20% discount to the initial public offering price of \$5.00 per share attributable to the common stock.

On June 1, 2018, we entered into a note payable to the Edward S. Bredniak Revocable Trust in the amount of up to \$2,000,000. An existing note payable with this entity with an outstanding balance of \$379,675.60 was combined into the new note payable. The note carries an interest rate of 10% per annum and all outstanding balances are due and payable 13 months after the closing our initial public offering, which was completed in February 2019. This note was amended effective June 28, 2019 to, among other things, reduce the outstanding principal amount to \$1,750,000 and extend the maturity of this note to January 5, 2022. The proceeds of this note are being used to satisfy ongoing working capital needs, expenses related to the preparation for our initial public offering, equipment and construction costs related to new clinic locations and potential business combination and transaction expenses.

### **Initial Public Offering**

On February 15, 2019, we completed our initial public offering of 850,000 units, with each unit consisting one share of our common stock and two warrants each to purchase one share of our common stock, at a combined initial public offering price of \$5.125 per unit. The exercise price of the warrants is \$5.00 per warrant. The units immediately and automatically separated upon issuance, and the common stock and warrants trade on The NASDAQ Capital Market under the ticker symbols "IMAC" and "IMACW," respectively.

We received aggregate gross proceeds of \$4,356,250 from our initial public offering, before deducting underwriting discounts, commissions and other related expenses. Proceeds from the offering have been used for financing the costs of leasing, developing and acquiring new clinic locations, funding research and new product development activities, and for working capital and general corporate purposes.

In addition, upon the closing of our initial public offering, we issued unit purchase options to Dawson James Securities, Inc., as representative of the several underwriters, and its affiliates entitling them to purchase a number of our securities equal to 4% of the securities sold in the initial public offering. The unit purchase options have an exercise price equal to 120% of the public offering price of the units (or \$6.15 per share and two warrants) and may be exercised on a cashless basis. The unit purchase options are not redeemable by us.

#### Significant financial metrics

Our significant financial metrics of the Company for the year ended December 31, 2020 are set forth in the bullets below.

- Net loss of \$5.0 million in the year ended 2020 compared to a net loss of \$6.5 million in the year ended 2019.
- Adjusted EBITDA<sup>1</sup> of (\$3.819 million) for the year ended December 31, 2020 compared to (\$3.802) for the year ended December 31, 2019.
- Starting in the second quarter, monthly revenues were negatively impacted by COVID-19. Cumulative net revenue for the second, third and fourth quarters of 2020 decreased by \$2.8 million compared to cumulative net revenue for the second, third and fourth quarters of 2019. The Company was able to receive \$2.1 million in assistance from the SBA PPP note and grant funding from the CARES Act.
- Starting in the fourth quarter, the Company had \$209,000 in expenses related to its investigational new drug therapy.
- The Company had one-time expenses of \$457,000, consisting of: a pre-payment penalty of \$125,000 under the \$1,115,000 Iliad Note, \$225,000 in debt issuance costs, \$26,000 in one-time consulting fees and the bad debt charge against the remaining \$81,000 receivable from the sale of BioFirma.
- (1) Adjusted EBITDA is a non-GAAP financial measure most closely comparable to the GAAP measure of net loss. See "Reconciliation of Non-GAAP Financial Matters" below for a full reconciliation of the GAAP and non-GAAP measures.

### Impacts of and Response to COVID-19 Outbreak

In March 2020, federal, state and local government authorities issued orders and guidance in order to combat the spread of the COVID-19 outbreak. These actions have required or encouraged our patients to remain at home except for essential activities and may reduce patient visits to our clinics. For example, the governor of Kentucky ordered all chiropractic facilities in the state of Kentucky to close effective March 20, 2020, which caused us to close our Kentucky chiropractic facilities until such order was lifted on May 4, 2020. The full extent and duration of such actions and their impacts over the longer term remain uncertain and dependent on future developments that cannot be accurately predicted at this time, such as the severity and transmission rate of the COVID-19 outbreak and the extent and effectiveness of containment actions taken.

Our response plan has multiple facets and continues to evolve as the pandemic unfolds. As a precautionary measure, we have taken steps to enhance our operational and financial flexibility to react to the risks the COVID-19 outbreak presents to our business, including the following:

- Launched telemedicine communications for remote patient engagement;
- Suspended operations in three Kentucky clinics to comply with government orders until we were allowed to resume operations on May 4, 2020;
- Suspended operations at one clinic located in Cook County, Illinois to comply with government orders until such order is lifted. The lease for this
  clinic expired June 30, 2020 and was not renewed.

The COVID-19 outbreak appears likely to cause significant economic harm across the United States, and the negative economic conditions that may result in reduced patient demand in our industry. We may experience a material loss of patients, revenue and market share as a result of the suspension of any operations. Initiatives to implement telehealth engagement with patients may not be adopted by existing and new patients. Patient habits may also be altered in the medium to long term. Negative economic conditions, a decrease in our revenue and consequent longer term trends harmful to our business may all exert pressure on our company during the pendency of emergency restrictions on our operations and beyond. Due to such conditions, beginning in March 2020 we began to terminate or furlough employees to reduce costs associated with non-essential personnel, which resulted in a 27% reduction in workforce. As of December 31, 2020, 98% of the full and part-time workforce had returned to their on-site work locations.

#### **CARES Act**

The Company continues to closely monitor legislative actions at the federal, state and local levels including the Coronavirus Aid, Relief, and Economic Security Act (the "CARES Act") and other governmental assistance that might be available in response to the COVID-19 pandemic. As part of the CARES Act, the United States government initially announced that it would offer \$100 billion of relief to eligible health care providers. On April 7, 2020, Centers for Medicare and Medicaid Services ("CMS") officials indicated they would distribute \$30 billion of direct grants to hospitals, ASCs and other health care providers based on how much they bill Medicare. Payments received from these grants are not required to be repaid provided the recipients attest to and comply with certain terms and conditions, including limitations on balance billing and not using funds received from the grants to reimburse expenses or losses that other sources are obligated to reimburse.

The Company received approximately \$416,000 of the grant funds distributed under the CARES Act Provider Relief Fund program in April 2020. Based on an analysis of the compliance and reporting requirements and the impact of the COVID-19 pandemic on our operating results through the end of the third quarter, these funds were recognized as a reduction in operating expenses under the line item "Grant funds" in the consolidated statements of operations for the year ended December 31, 2020. The recognition of amounts received is conditioned upon certification that payment will be used to prevent, prepare for and respond to the COVID-19 pandemic and shall reimburse the recipient only for healthcare related expenses or lost revenues that are attributable to the COVID-19 pandemic. Amounts are recognized as a reduction to operating costs and expenses only to the extent the Company is reasonably assured that underlying conditions are met.

We cannot predict with certainty when public health and economic conditions will return to normal. A decline in patient visits and/or the possible suspension of operations mandated in response to the COVID-19 outbreak, and the consequent loss of revenue and cash flow during this period may make it difficult for us to obtain capital necessary to fund our operations.

#### Matters that May or Are Currently Affecting Our Business

We believe that the growth of our business and our future success depend on various opportunities, challenges, trends and other factors, including the following:

- Our ability to identify, contract with, install equipment and operate a large number of outpatient medical clinics and attract new patients to them;
- Our need to hire additional healthcare professionals in order to operate the large number of clinics we intend to open;
- Our ability to enhance revenue at each facility on an ongoing basis through additional patient volume and new services;
- Our ability to obtain additional financing for the projected costs associated with the acquisition, management and development of new clinics, and the personnel involved, if and when needed;
- Our ability to attract competent, skilled medical and sales personnel for our operations at acceptable prices to manage our overhead; and
- Our ability to control our operating expenses as we expand our organization into neighboring states.

#### **Critical Accounting Policies and Estimates**

The preparation of consolidated financial statements in conformity with Generally Accepted Accounting Principles ("GAAP") requires management to make estimates and assumptions that affect the reported amounts of assets, liabilities, revenues and expenses at the date and for the periods that the consolidated financial statements are prepared. On an ongoing basis, we evaluate our estimates, including those related to insurance adjustments and provisions for doubtful accounts. We base our estimates on historical experience and on various other assumptions that are believed to be reasonable under the circumstances. Actual results could materially differ from those estimates.

We believe that, of the significant accounting policies discussed in our Notes to the Consolidated Financial Statements, the following accounting policies require our most difficult, subjective or complex judgments in the preparation of our financial statements.

#### Intangible Assets

The Company capitalizes the fair value of intangible assets acquired in business combinations. Intangible assets are amortized on a straight-line basis over their estimated economic useful lives, generally the contract term. The Company performs valuations of assets acquired and liabilities assumed on each acquisition accounted for as a business combination and allocates the purchase price of each acquired business to its respective net tangible and intangible assets. Acquired intangible assets include trade names, non-compete agreements, customer relationships and contractual agreements.

#### Goodwill

Our goodwill represents the excess of the purchase price over the fair value of the net identifiable assets acquired in business combinations. The goodwill generated from the business combinations is primarily related to the value placed on the employee workforce and expected synergies. Judgment is involved in determining if an indicator or change in circumstances relating to impairment has occurred. Such changes may include, among others, a significant decline in expected future cash flows, a significant adverse change in the business climate, and unforeseen competition. There was no goodwill impairment for the years presented.

The Company tests goodwill for impairment on an annual basis, or when events or circumstances indicate the fair value of a reporting unit is below its carrying value. No impairments of goodwill were recorded for the years ended December 31, 2020 and 2019.

#### Revenue Recognition

Our patient service revenue is derived from minimally invasive procedures performed at our outpatient medical clinics and patient visits to physicians. The fees for such services are billed either to the patient or a third-party payer, including Medicare. Starting in January 2020, we implemented wellness maintenance programs on a subscription basis. There are three membership plans offered with different levels of service for each plan. We recognize patient service revenue, net of contractual adjustments, which we estimate based on the historical trend of our cash collections and contractual write-offs in the period in which services are performed. Contractual adjustments represent discounts offered for patients serviced within a negotiated third-party payer contract.

Other management service fees are derived from management services where we provide billings and collections support to the clinics and where management services are provided based on state specific regulations known as the corporate practice of medicine ("CPM"). Under the CPM, a business corporation is precluded from practicing medicine or employing a physician to provide professional medical services. In these circumstances, we provide all administrative support to the physician-owned professional corporation ("PC") through a limited liability company. The PC is consolidated due to control by contract (an "SMA" or Service Management Agreement). The fees we derive from these management arrangements are based on a percentage mark-up on the costs of the LLC. We recognize other management service revenue in the period in which services are rendered. These revenues are eliminated in consolidation.

#### **Patient Deposits**

Patient deposits are derived from patient payments in advance of services delivered. Our service lines include traditional and regenerative medicine. Regenerative medicine procedures are not paid by insurance carriers; therefore, we typically require up-front payment from the patient for regenerative services and any co-pays and deductibles as required by the patient specific insurance carrier. For some patients, credit is provided through an outside vendor. In this case, we are paid from the outsourced credit vendor and the risk is transferred to the credit vendor for collection from the patient. These funds are accounted for as patient deposits until the procedures are performed at which point the patient deposit is recognized as patient service revenue.

#### Accounts Receivable

Accounts receivable primarily consists of amounts due from third-party payers (non-governmental), governmental payers and private pay patients and is recorded net of allowances for doubtful accounts and contractual discounts. Our ability to collect outstanding receivables is critical to our results of operations and cash flows. Accordingly, accounts receivable reported in our consolidated financial statements are recorded at the net amount expected to be received. Our primary collection risks are (i) the risk of overestimation of net revenues at the time of billing that may result in our receiving less than the recorded receivable, (ii) the risk of non-payment as a result of commercial insurance companies' denial of claims, (iii) the risk that patients will fail to remit insurance payments to us when the commercial insurance company pays out-of-network claims directly to the patient, (iv) resource and capacity constraints that may prevent us from handling the volume of billing and collection issues in a timely manner, (v) the risk that patients do not pay us for their self-pay balances (including co-pays, deductibles and any portion of the claim not covered by insurance), and (vi) the risk of non-payment from uninsured patients.

Our accounts receivable from third-party payers are recorded net of estimated contractual adjustments and allowances from third-party payers, which are estimated based on the historical trend of our facilities' cash collections and contractual write-offs, accounts receivable aging, established fee schedules, relationships with payers and procedure statistics. While changes in estimated reimbursement from third-party payers remain a possibility, we expect that any such changes would be minimal and, therefore, would not have a material effect on our financial condition or results of operations. Our collection policies and procedures are based on the type of payor, size of claim and estimated collection percentage for each patient account. The operating systems used to manage our patient accounts provide for an aging schedule in 30-day increments, by payer, physician and patient. We analyze accounts receivable at each of the facilities to ensure the proper collection and aged category. The operating systems generate reports that assist in the collection efforts by prioritizing patient accounts. Collection efforts include direct contact with insurance carriers or patients and written correspondence.

We had an increase in accounts receivable of \$255,000 to \$1.5 million as of December 31, 2020. Our accounts receivable balance increased throughout 2020 due to multiple factors, primarily including the Bonita Springs acquisition, the opening of the Ricardo Knight PC and despite overall visits being slightly down for the total year, there was a 7.3% increase in year over year visits during the second half of 2020, with the most significant increase occurring in December (20% year over year increase). In addition, the Bonita acquisition and opening of the Knight PC drove additional accounts receivable.

#### **Income Taxes**

IMAC Holdings was taxed as a partnership through May 31, 2018. As a result, income tax liabilities were passed through to the individual members. Accordingly, no provision for income taxes were reflected in the consolidated financial statements for periods prior to May 31, 2018, at which time the Company converted from a limited liability company to a Delaware corporation. Subsequent to the Company converting to a Delaware corporation, IMAC Nashville, IMAC Texas, IMAC St. Louis continued as single-member limited liability companies that are disregarded entities for tax purposes and do not file separate returns. Their activity is included as part of IMAC Holdings Inc. Advantage Therapy, IMAC Illinois and IMAC Florida are also disregarded entities for tax purposes. BioFirma was a limited liability company taxed as a partnership. Effective October 1, 2019, BioFirma became wholly owned by IMAC Holdings and was a disregarded entity for tax purposes until sold. IMAC Management is taxed as a C-corporation and is included in the consolidated return of IMAC Holdings as a subsidiary.

Any future benefit arising from losses have been offset by a valuation allowance. Accordingly, no provision for income taxes is reflected in the consolidated financial statements. The Company records a liability for uncertain tax positions when it is probable that a loss has been incurred and the amount can be reasonably estimated. Interest and penalties related to income tax matters, if any, would be recognized as a component of income tax expense. At December 31, 2020 and 2019, the Company had no liabilities for uncertain tax positions. The Company continually evaluates expiring statutes of limitations, audits, proposed settlements, changes in tax law and new authoritative rulings. Currently, the tax years subsequent to 2018 are open and subject to examination by the taxing authorities.

#### Results of Operations for the Twelve Months Ended December 31, 2020 Compared to the Twelve Months Ended December 31, 2019

We own our medical clinics directly or have entered into long-term management services agreements to operate and control these medical clinics by contract. Our preference is to own the clinics; however, some state laws restrict the corporate practice of medicine and require a licensed medical practitioner to own the clinic. Accordingly, our managed clinics are owned exclusively by a medical professional within a professional service corporation (formed as a limited liability company or corporation) under common control with us or eligible members of our company in order to comply with state laws regulating the ownership of medical practices. We are compensated under management services agreements through service fees based on the cost of the services provided, plus a specified markup percentage, and a discretionary annual bonus determined in the sole discretion of each professional service corporation.

#### Revenues

Our revenue mix is diversified between medical treatments and physiological treatments. Our medical treatments are further segmented into traditional medical and regenerative medicine practices. We are an in-network provider for traditional physical medical treatments, such as physical therapy, chiropractic services and medical evaluations, with most private health insurance carriers. Regenerative medical treatments are typically not covered by insurance, but paid by the patient. For more information on our revenue recognition policies, see "Critical Accounting Policies and Estimates - Revenue Recognition."

Vear Ended

Revenues for the years ended December 31, 2020 and 2019 were as follows:

		December 31,						
			2020		2019			
		(in thousands, unaudited)						
Revenues:								
Outpatient facility services		\$	12,414	\$	15,101			
Memberships			409		-			
Total revenues		\$	12,823	\$	15,101			
	2.4							

See the table below for more information regarding our revenue breakdown by service type.

	Year Ended Dece	mber 31,
	2020	2019
Revenues:		
Medical treatments	66.1%	60.0%
Physical therapy	30.4%	35.4%
Chiropractic care	2.1	4.6%
Memberships	1.4%	-%
	100%	100%

Patient service revenues decreased 15% to \$12.8 million for the year ended December 31, 2020, compared to \$15.1 million for the year ended December 31, 2019. This decrease was primarily due to the COVID-19 outbreak impacting our clinics with government closures affecting three of our clinics throughout 2020 and an overall decrease in services in other markets.

Visits to our clinics are an indication of business activity. The following table is a breakdown of visits by type for the year ended December 31, 2020 and 2019.

		Year Ended Decei	Year Ended December 31,			
		2020	2019			
Visits:						
Physical therapy		48,553	86,612			
Chiropractic care		15,644	23,747			
Medical treatments		34,787	24,348			
PRP		2,785	3,430			
Cell Therapy		430	1,029			
Massage		230	-			
Membership		33,059	<u>-</u>			
		135,488	139,166			
	35					

Overall visits slightly decreased from 2019 to 2020. A membership program was implemented in January 2020. This wellness membership program has different plan levels that include services for chiropractic care and medical treatments on a monthly subscription basis. Therefore, memberships could have multiple visits in one month, however only one payment is received for these visits. Total visits decreased 2.6%.

As of December 31, 2020, there were 849 active memberships. All active memberships at our Kentucky locations were paused in April 2020 due to an order of the governor of Kentucky to close all elective care facilities in Kentucky. Therefore, similar to visits, there was a significant decrease in memberships in April 2020.

#### **Operating Expenses**

Operating expenses consist of patient expenses, salaries and benefits, share based compensation, advertising and marketing, general and administrative expenses and depreciation expenses.

Patient expenses consist of medical supplies for services rendered.

				C	hange from	Percent Change from
Patient Expenses		2020	 2019		Prior Year	Prior Year
Year Ended December 31	\$	1,624,000	\$ 2,540,000	\$	(916,000)	(36)%

Cost of revenues (patient expense) decreased for the year ended December 31, 2020 as compared to December 31, 2019. The decrease was driven 50% by the overall decrease in visits. The remaining 50% decrease is attributed to a rotation of service mix reducing the need for supply costs, improvements in supply management as the Company centralized medical ordering for all clinics, and the implementation of supply discounts related to volume purchases.

Salaries and benefits consist of payroll, benefits and related party contracts.

Salaries and Benefits	2020	2019	ange from rior Year	Percent Change from Prior Year	
Year Ended December 31	\$ 10,495,000	\$ 10,523,000	\$ (28,000)	(1)%	6

Salaries and benefits expenses for the year ended December 31, 2020, as compared to the year ended December 31, 2019, slightly decreased. An increase would have been expected considering 2020 was the first full year of salaries and benefits for the Chicago market and the addition of the Florida market in January 2020. However, this increase was offset by the reduction in workforce as a result of the COVID-19 outbreak.

Share-based compensation consists of the value of equity incentive grants issued to employees, directors and board members which have vested during the period.

Share-based Compensation	 2020	2019	hange from Prior Year	Percent Change from Prior Year	_
Year Ended December 31	\$ 392,000	\$ 392,000	\$ -		-%

Share-based compensation was relatively consistent for the year ended December 31, 2020, as compared to the year ended December 31, 2019.

Advertising and marketing consist of marketing, business promotion and brand recognition.

Advertising and Marketing		 2020		2019	hange from Prior Year	Percent Change from Prior Year	
	Year Ended December 31	\$ 933,000	\$	1,238,000	\$ (305,000)	(2	25)%

Advertising and marketing expenses decreased \$305,000 for the year ended December 31, 2020, as compared to the year ended December 31, 2019. The decrease was due to reduced marketing spending as a result of the impact of the COVID-19 outbreak and a shift to more cost-effective marketing strategies.

General and administrative expense ("G&A") consist of all other costs than advertising and marketing, salaries and benefits, patient expenses and depreciation.

General and Administrative	 2020	 2019	Change from Prior Year	Percent Change from Prior Year
Year Ended December 31	\$ 4,557,000	\$ 5,064,000	\$ (507,000)	(10)%

G&A decreased in the year ended December 31, 2020 as compared to the year ended December 31, 2019. Due to the COVID-19 outbreak, travel expenses have decreased in 2020 compared to 2019. For example, travel expenses for the year ended December 31, 2020 were \$122,000 compared to \$261,000 for the year ended December 31, 2019. Also, in 2020 centralized purchasing was implemented in order to streamline supply ordering for all markets which has resulted in a reduction in other expenses and accelerated expense synergies. The Company also incurred \$60,000 in one-time consulting fees during the year ended December 31, 2019.

#### **FDA Clinical Trial**

In August 2020, the United States Food and Drug Administration (the "FDA") approved the Company's investigational new drug application. The Company has begun Phase 1 of the clinical trial, which will be conducted over a 12-month period. The Company incurred \$129,000 in expenses related to consultants, supplies, software and travel for the clinical trial during 2020, which is included in the G&A totals above.

Depreciation is related to our property and equipment purchases to use in the course of our business activities. Amortization is related to our business acquisitions.

Depreciation and Amortization		2020	 2019	 Change from Prior Year	Percent Change from Prior Year
Year Ended December 31	\$	1,722,000	\$ 1,553,000	\$ 169,000	11%

Depreciation and amortization increased for the year ended December 31, 2020 compared to the year ended December 31, 2019. This increase in depreciation and amortization expense resulted from the April 2019 acquisition of the clinics managed by IMAC of Illinois and the January 2020 acquisition of CHSF.

*Net Loss Attributable to the Non-controlling Interest.* Net loss attributable to the non-controlling interest is the amount of net income (loss) for the period allocated to non-controlling partners of IMAC Holdings, Inc. that is included in the entity's consolidated financial statements.

#### **Analysis of Cash Flows**

The primary source of our operating cash flow is the collection of accounts receivable from patients, private insurance companies, government programs, self-insured employers and other payers.

During the year ended December 31, 2020, net cash used in operations increased to \$6.0 million compared to \$4.1 million for the year ended December 31, 2019. This increase was primarily attributable to our net loss.

Net cash used in investing activities during the years ended December 31, 2020 and 2019 was \$0.6 million and \$1.1 million, respectively. This was primarily driven by the license of the FDA Phase 1 stem cell product and acquisition of Bonita Springs practice, which were \$0.2 million and \$0.2 million for the year ended December 31, 2020.

Net cash provided by financing activities during the year ended December 31, 2020 was \$8.8 million, including proceeds from the sale of common stock, net of related fees, which totaled \$5.2 million and issuances of notes payable of \$5.4 million, reduced by principal repayments of \$1.5 million. Net cash provided by financing activities during the year ended December 31, 2019 was \$5.3 million, including proceeds from our initial public offering, net of related fees, which totaled \$3.8 million.

#### **Reconciliation of Non-GAAP Financial Measures**

This report contains certain non-GAAP financial measures, including non-GAAP net income and adjusted EBITDA, which are used by management in analyzing our financial results and ongoing operational performance.

In order to better assess the Company's financial results, management believes that net income before interest, income taxes, stock based compensation, and depreciation and amortization ("adjusted EBITDA") is a useful measure for evaluating the operating performance of the Company because adjusted EBITDA reflects net income adjusted for certain non-cash and/or non-operating items. We also believe that adjusted EBITDA is useful to many investors to assess the Company's ongoing results from current operations. Adjusted EBITDA is a non-GAAP financial measure and should not be considered a measure of financial performance under GAAP. Because adjusted EBITDA is not a measurement determined in accordance with GAAP, such non-GAAP financial measures are susceptible to varying calculations. Accordingly, adjusted EBITDA, as presented, may not be comparable to other similarly titled measures of other companies.

This non-GAAP financial measure should not be considered as a substitute for, or superior to, measures of financial performance which are prepared in accordance with US GAAP and may be different from non-GAAP financial measures used by other companies and have limitations as analytical tools.

A reconciliation of adjusted EBITDA to the most directly comparable GAAP measures is set forth below.

	2020	2019
GAAP loss attributable to IMAC Holdings, Inc.	\$ (5,003,733)	\$ (6,497,230)
Interest income	(6,073)	(7,794)
Interest expense	563,067	258,535
Beneficial conversion interest expense	-	639,159
Share-based compensation expense	392,050	392,217
(Gain) loss on sale of assets	63,779	(140,074)
Gain on extinguishment of debt	(1,550,843)	-
Depreciation and amortization	1,722,465	1,552,919
Adjusted EBITDA	\$ (3,819,288)	\$ (3,802,268)

#### **Liquidity and Capital Resources**

As of December 31, 2020, we had \$2.6 million in cash and a deficiency in working capital of \$1.2 million. As of December 31, 2019, we had cash of \$0.4 million and deficiency in working capital of \$3.5 million. The decrease in working capital deficiency was primarily due to the increase in current assets as cash increased by \$2.3 million.

We believe our cash at December 31, 2020, including proceeds from the Iliad notes, PPP Note, the registered direct offering and the at-the-market offering described below, will be sufficient to meet our cash, operational and liquidity requirements for at least 12 months after the filing of this Annual Report.

As of December 31, 2020, we had approximately \$6.0 million in current liabilities. Approximately \$1.6 million of our current liabilities outstanding were to our vendors and for operating lines of credit, which we have historically paid down in the normal course of our business. Patient deposits accounted for approximately \$0.3 million of our current liabilities. The current portion of notes payable by us accounted for approximately \$2.5 million of our current liabilities. The current portion of our finance lease obligations accounted for approximately \$0.02 million of our current liabilities. The current portion of our liability to issue common stock accounted for approximately \$0.4 million of our current liabilities. The current portion of our operating lease liability accounted for approximately \$1.1 million of our current liabilities.

As of December 31, 2020, we had an accumulated deficit of \$15 million. We anticipate that we will need to raise additional capital to fund future operations. However, we may be unable to raise additional funds or enter into such arrangements when needed or favorable terms, or at all, which would have a negative impact on our financial condition and could force us to delay, limit, reduce or terminate our development or acquisition activity. Failure to receive additional funding could also cause us to cease operations, in part or in full. Furthermore, even if we believe we have sufficient funds for our current of future operating plans, we may seek additional capital due to favorable market conditions or strategic considerations. Our independent registered public accounting firm has indicated that our financial condition raises substantial doubt as to our ability to continue as a going concern.

#### **Equity Line**

On July 15, 2019, we signed a \$10 million purchase agreement (the "Purchase Agreement") with Lincoln Park. We also entered into a registration rights agreement (the "Registration Agreement") with Lincoln Park in which we agreed to file a registration statement related to the transaction with the SEC covering the shares of our common stock that may be issued to Lincoln Park under the Purchase Agreement.

Pursuant to the Purchase Agreement, we have the right, in our sole discretion, over a 36-month period to sell shares of common stock to Lincoln Park, subject to certain limitations contained in the Purchase Agreement, in amounts up to 50,000 shares per regular sale, which may be increased to up to 100,000 shares depending on certain conditions as set forth in the Purchase Agreement (and subject to adjustment for any reorganization, recapitalization, non-cash dividend, stock split, reverse stock split or other similar transaction as provided in the Purchase Agreement), up to the aggregate commitment of \$10 million ("Regular Purchases"). In addition to Regular Purchases and subject to the terms and conditions of the Purchase Agreement, we in our sole discretion may direct Lincoln Park on each purchase date to make "accelerated purchases" and "additional accelerated purchases" on the following business day as provided in the Purchase Agreement. However, in no event may we sell any number of shares that would result in Lincoln Park beneficially owning more than 4.99% of our outstanding common stock.

There are no upper limits on the per share price Lincoln Park may pay to purchase our common stock; however, we may not sell more than \$1,000,000 in shares of common stock to Lincoln Park per Regular Purchase. The Purchase Agreement also has a minimum price per share of \$1.00 for the sale of any shares to Lincoln Park. The purchase price of the shares related to the \$10 million of future funding will be based on the prevailing market prices of our shares without any fixed discount. Furthermore, we control the timing and amount of any future sales, if any, of shares of common stock to Lincoln Park.

The Purchase Agreement limits our sales of shares of common stock to Lincoln Park to 1,669,359 shares of common stock, representing 19.99% of the shares of common stock outstanding on the date of the Purchase Agreement unless (a) stockholder approval is obtained to issue more than such amount or (b) the average price of all applicable sales of our common stock to Lincoln Park under the Purchase Agreement equals or exceeds the lower of (i) the closing price of our common stock on the Nasdaq Capital Market immediately preceding July 15, 2019 or (ii) the average of the closing price of our common stock on the Nasdaq Capital Market for the five Business Days immediately preceding July 15, 2019.

The Purchase Agreement contains customary representations, warranties, covenants, closing conditions and indemnification and termination provisions by, among and for the benefit of the parties. Additionally, Lincoln Park has agreed not to cause or engage in any manner whatsoever, any direct or indirect short selling or hedging of our common stock. The Purchase Agreement does not limit our ability to raise capital from other sources at our sole discretion, provided that we have agreed not to enter into any "variable rate" transactions with any third party for the 36-month period following the execution of the Purchase Agreement.

In consideration for entering into the \$10 million agreement, we issued to Lincoln Park 60,006 shares of our common stock as a commitment fee and will issue up to an additional 60,006 shares pro rata, when and if Lincoln Park purchases, at the Company's sole discretion, the \$10 million aggregate commitment. The Purchase Agreement may be terminated by us at any time at our discretion without any cost to us. The proceeds received by us under the Purchase Agreement may be used for any corporate purpose at our sole discretion.

As of December 31, 2020, pursuant to the Purchase Agreement, we sold an aggregate of 1,602,294 shares of common stock to Lincoln Park for aggregate proceeds of \$2,424,053 (excluding the 60,006 shares previously issued to Lincoln Park as a commitment fee), for which all transacted in the first calendar quarter of the year.

#### **Iliad Note**

On March 25, 2020, the Company entered into a note purchase agreement with Iliad Research & Trading, L.P., ("Iliad") pursuant to which the Company agreed to issue and sell to Iliad a secured promissory note in an aggregate initial principal amount of \$1,115,000, which is payable on or before the date that is 18 months from the issuance date. The Initial Principal Amount includes an original issue discount of \$100,000 and \$15,000 that the Company agreed to pay to Iliad to cover legal fees, accounting costs, due diligence and other transaction costs. In exchange for the Note, Iliad paid an aggregate purchase price of \$1,000,000. Interest on the Note accrues at a rate of 10% per annum and is payable on the Maturity Date or otherwise in accordance with the Note. The Note may be prepaid by the Company (with the payment of a premium), may be required by Iliad to be redeemed by the Company for up to \$200,000 per month after the six-month anniversary of the issuance of the Note (subject to certain deferral rights), and is subject to customary events of default (with a default interest rate of up to 22%). The Note transaction documents also gave Iliad a right of first refusal to future debt issuances and a right to the first \$250,000 of every \$1 million of proceeds from future sales of equity by the Company. The Note is secured by the assets of the Company, other than the Company's owned real property, intellectual property and accounts receivable, pursuant to a security agreement. The Company used the proceeds of the Note for certain growth initiatives including an IND filing with the FDA. The Company repaid the note in November 2020.

#### **Registered Direct Offering**

On June 18, 2020, the Company entered into the Securities Purchase Agreement with institutional accredited investors pursuant to which the Company offered for sale to the Purchasers an aggregate of 1,764,000 shares of its common stock in a registered direct offering. The Shares were offered by the Company pursuant to its shelf registration statement on Form S-3 (File No. 333-237455) originally filed with the SEC on March 27, 2020 and declared effective on April 3, 2020. The purchase price for one Share in the Registered Direct Offering was \$1.50, and closing of the Registered Direct Offering occurred on June 22, 2020. The Company received \$2.644 million in gross proceeds from the Registered Direct Offering. The Company used approximately \$0.5 million of the gross proceeds for the repayment of certain indebtedness, and the remaining proceeds to the Company will be used to finance the costs of developing and acquiring additional outpatient medical clinics as part of the Company's growth and expansion strategy and for working capital.

#### **At-the-Market Offering**

On October 5, 2020, the Company launched an at-the-market offering (the "Offering") of up to \$5,000,000 worth of shares of the Company's common stock, par value \$0.001 per share, pursuant to an At-The-Market Issuance Sales Agreement, dated October 5, 2020, by and between the Company and Ascendiant Capital Markets, LLC. As of December 31, 2020, pursuant to the Agreement, the Company issued 907,082 shares of common stock of the Company for gross proceeds to the Company of \$1,546,665.52, representing an average sale price of \$1.7051 per share.

#### **Second Iliad Note**

On October 29, 2020, the Company entered into the Note Purchase Agreement with Iliad pursuant to which the Company agreed to issue and sell to Iliad a secured promissory note in an initial principal amount of \$2,690,000, which is payable on or before April 29, 2022. The October Principal Amount includes an original discount of \$175,000 and \$15,000 that the Company agreed to pay to Iliad to cover legal fees, accounting costs, due diligence and other transaction costs. In exchange for the October Note, Iliad paid a purchase price of \$2,500,000. The October Purchase Agreement also provides for indemnification of Iliad and its affiliates in the event that they incur loss or damage related to, amount other things, breach by the Company of any of its representations, warranties or covenants under the October Purchase Agreement. In connection with the October Purchase Agreement and the October Note, the Company entered into a Security Agreement with Iliad, pursuant to which the obligations of the Company is secured by all of the assets of the Company, excluding the Company's accounts receivable and intellectual property. Upon an event of default under the October Note, the October Security Agreement entitles the Holder to take possession of such collateral; provided that Iliad's security interest and remedies with respect to the collateral are junior in priority to the security interest previously granted by the Company to Iliad in connection with a separate financing entered into by them on March 25, 2020, for which Iliad holds a senior, first-priority security interest in the same collateral.

#### **Contractual Obligations**

The following table summarizes our contractual obligations by period as of December 31, 2020:

	 Less Than							ľ	More Than
	Total		1 Year		1-3 Years	4	4-5 Years		5 Years
Short-term obligations	\$ 3,264,608	\$	3,264,608	\$	-	\$	-	\$	-
Long-term obligations, including interest	1,973,624		-		1,947,144		26,480		-
Finance lease obligations, including interest	75,420		21,806		53,614		-		-
Operating lease obligations, including interest	4,868,165		1,189,920		3,014,164		588,973		75,108
	\$ 10,181,817	\$	4,476,334	\$	5,014,922	\$	615,453	\$	75,108

# Off-Balance Sheet Arrangements

As of December 31, 2020, we did not have any off-balance sheet arrangements.

#### **Impact of Inflation**

We believe that inflation has not had a material impact on our results of operations for the years ended December 31, 2020 and 2019. We cannot assure you that future inflation will not have an adverse impact on our operating results and financial condition.

# ITEM 7A. QUANTITATIVE AND QUALITATIVE DISCLOSURES ABOUT MARKET RISK

Not applicable for smaller reporting companies.

#### ITEM 8.

# INDEX TO CONSOLIDATED FINANCIAL STATEMENTS

	Page
Report of Daszkal Bolton, LLP, Independent Registered Public Accounting Firm	45
Consolidated Balance Sheets at December 31, 2020 and 2019	46
Consolidated Statements of Operations for the Years Ended December 31, 2020 and 2019	47
Consolidated Statements of Stockholders' Equity for the Years Ended December 31, 2020 and 2019	48
Consolidated Statements of Cash Flows for the Years Ended December 31, 2020 and 2019	49
Notes to Consolidated Financial Statements	50
44	

#### **Report of Independent Registered Public Accounting Firm**

To the Board of Directors Stockholders of IMAC Holdings, Inc. Brentwood, TN

#### **Opinion on the Financial Statements**

We have audited the accompanying consolidated balance sheets of IMAC Holdings, Inc. (the "Company") at December 31, 2020 and 2019, and the related consolidated statements operations, stockholders' equity and cash flows for each of the years in the two-year period ended December 31, 2020, and the related notes (collectively referred to as the consolidated financial statements). In our opinion, the consolidated financial statements present fairly, in all material respects, the financial position of the Company at December 31, 2020 and 2019, and the results of its operations and its cash flows for each of the years in the two-year period ended December 31, 2020, in conformity with accounting principles generally accepted in the United States of America.

#### Going Concern Uncertainty

The accompanying financial statements have been prepared assuming that the Company will continue as a going concern. As discussed in Note 3 to the financial statements, the Company has suffered recurring losses from operations and has a net capital deficiency that raise substantial doubt about its ability to continue as a going concern. Management's plans in regard to these matters are also described in Note 3. The financial statements do not include any adjustments that might result from the outcome of this uncertainty.

#### **Basis for Opinion**

These consolidated financial statements are the responsibility of the Company's management. Our responsibility is to express an opinion on the Company's financial statements based on our audits. We are a public accounting firm registered with the Public Company Accounting Oversight Board (United States) (PCAOB) and are required to be independent with respect to the Company in accordance with the U.S. federal securities laws and the applicable rules and regulations of the Securities and Exchange Commission and the PCAOB.

We conducted our audits in accordance with the standards of the PCAOB. Those standards require that we plan and perform the audit to obtain reasonable assurance about whether the consolidated financial statements are free of material misstatement, whether due to error or fraud. The Company is not required to have, nor were we engaged to perform, an audit of its internal control over financial reporting. As part of our audits, we are required to obtain an understanding of internal control over financial reporting, but not for the purpose of expressing an opinion on the effectiveness of the Company's internal control over financial reporting. Accordingly, we express no such opinion.

Our audits included performing procedures to assess the risks of material misstatement of the consolidated financial statements, whether due to error or fraud, and performing procedures that respond to those risks. Such procedures included examining, on a test basis, evidence regarding the amounts and disclosures in the consolidated financial statements. Our audits also included evaluating the accounting principles used and significant estimates made by management, as well as evaluating the overall presentation of the consolidated financial statements. We believe that our audits provide a reasonable basis for our opinion.

#### **Critical Audit Matters**

The critical audit matters communicated below are matters arising from the current period audit of the financial statements that were communicated or required to be communicated to the audit committee and that: (1) relate to accounts or disclosures that are material to the financial statements and (2) involved our especially challenging, subjective, or complex judgments. The communication of critical audit matters does not alter in any way our opinion on the financial statements, taken as a whole, and we are not, by communicating the critical audit matters below, providing separate opinions on the critical audit matters or on the accounts or disclosures to which they relate.

#### Valuation of Patient Service Accounts Receivable - Contractual Allowances

As described in Note 2 to the consolidated financial statements, management estimates the amount of consideration that it expects to be entitled to receive from patient customer groups in exchange for providing regenerative medicine, physical therapy and chiropractic services using the portfolio approach. These estimates include the impact of contractual allowances (including payer denials) and patient price concessions. The portfolio approach includes the following groups of customers: healthcare insurers, government payers, and patients (25%, 40% and 35% of consolidated net accounts receivable as of December 31, 2020, respectively, as disclosed by management). The Company's patient service business accounted for substantially all consolidated net accounts receivable (\$1.5 million) at December 31, 2020. Net revenues and accounts receivable recognized from healthcare insurers and government payers consist of amounts billed net of contractual allowances for differences between amounts billed and the estimated consideration the Company expects to receive from such payers, which considers historical denial and collection experience and, additionally for healthcare insurers, the terms of the Company's contractual arrangements. As disclosed by management, the process for estimating revenues and the ultimate collection of receivables associated with the patient services involves significant assumptions and judgments.

The principal consideration for our determination that performing procedures relating to the valuation of patient services accounts receivable - contractual allowances is a critical audit matter is the estimate of net collectible accounts receivable, (specifically contractual allowances), involves significant judgment and estimation on the part of management; this, in turn, led to significant auditor judgment, subjectivity and effort in performing procedures to evaluate the audit evidence related to the contractual allowances.

Addressing the matter involved performing procedures and evaluating audit evidence in connection with forming our overall opinion on the consolidated financial statements. These procedures included testing management's process relating to the valuation of patient services accounts receivable, which included management's methodology and data used to estimate contractual allowances. These procedures also included, among others, testing management's process for developing the estimate for contractual allowances, including (i) evaluating the appropriateness of the methodology, (ii) testing the completeness and accuracy of the historical contractual allowance and collection data from the Company's billing system, which is an input to the methodology, and (iii) evaluating the reasonableness of management's assumptions used to estimate contractual allowances by comparing actual cash collected to the prior year estimate (net accounts receivable).

#### **Intangible Assets Impairment Assessments**

As described in Notes 2 and 8 to the consolidated financial statements, the Company has intangible assets of \$6.6 million and goodwill of \$2.0 million at December 31, 2020. In most cases, no directly observable market inputs are available to measure the fair value less costs of disposal that is used to determine if the asset is impaired. Therefore, an estimate is derived indirectly and is based on net present value techniques utilizing post-tax cash flows and discount rates. The estimates that management used in calculating the net present values depend on assumptions specific to the nature of the management service activities with regard to the amount and timing of projected future cash flows; long-term professional service forecasts; actions of competitors (competing services), future tax and discount rates.

The principal considerations for our determination that performing procedures relating to the intangible assets impairment assessments is a critical audit matter are the significant judgment by management when developing the net present value of the intangible assets. This in turn led to a high degree of auditor judgment, subjectivity, and effort in performing procedures and evaluating management's significant assumptions related to the amount and timing of projected future cash flows and the discount rate. In addition, the audit effort involved the use of professionals with specialized skill and knowledge.

Addressing the matter involved performing procedures and evaluating audit evidence in connection with forming our overall opinion on the consolidated financial statements. These procedures included testing management's process for developing the fair value estimate; evaluating the appropriateness of the net present value techniques; testing the completeness and accuracy of underlying data used in the model; and evaluating the significant assumptions used by management, including the amount and timing of projected future cash flows and the discount rate. Evaluating management's assumptions related to the amount and timing of projected future cash flows and the discount rate involved evaluating whether the assumptions used by management were reasonable considering the current and past performance of the intangible assets, the consistency with external market and industry data, and whether these assumptions were consistent with evidence obtained in other areas of the audit.

/s/ Daszkal Bolton LLP Daszkal Bolton LLP We have served as the Company's auditor since 2017 Boca Raton, Florida March 3, 2021

# IMAC Holdings, Inc. Consolidated Balance Sheets December 31, 2020 and 2019

		2020		2019
ASSETS				
Current assets:				
Cash	\$	2,623,952	\$	373,689
Accounts receivable, net		1,513,683		1,258,325
Deferred compensation, current portion		309,375		312,258
Other assets		310,359		633,303
Total current assets		4,757,369		2,577,575
Property and equipment, net		1,777,042		3,692,009
Other assets:				
Goodwill		2,040,696		2,040,696
Intangible assets, net		6,611,551		7,169,072
Deferred equity costs		-		170,274
Deferred compensation, net of current portion		354,906		549,563
Security deposits		388,407		499,488
Right of use asset		3,816,035		3,719,401
Total other assets		13,211,595		14,148,494
Total assets	\$	19,746,006	\$	20,418,078
LIABILITIES AND STOCKHOLDERS' EQUITY				
Current liabilities:	ф	4 600 000	ф	2 222 222
Accounts payable and accrued expenses	\$	1,692,283	\$	2,909,666
Patient deposits		295,071		189,691
Notes payable, current portion		2,527,324		1,422,554
Finance lease obligation, current portion		18,242		17,473
Lines of credit		-		79,961
Liability to issue common stock, current portion		339,375		421,044
Operating lease liability, current portion		1,078,107		1,025,247
Total current liabilities		5,950,402		6,065,636
Long-term liabilities:				
Notes payable, net of current portion		1,958,883		2,109,065
Finance lease obligation, net of current portion		48,323		66,565
Liability to issue common stock, net of current portion		468,760		578,866
Operating lease liability, net of current portion		3,506,484		3,660,654
Total liabilities		11,932,852		12,480,786
		11,552,652		12,100,700
Stockholders' equity:				
Preferred stock - \$0.001 par value, 5,000,000 authorized, nil issued and outstanding at December 31, 2020 and 2019		-		-
Common stock; \$0.001 par value, 30,000,000 authorized; 12,839,972 and 8,913,258 shares issued at December 31, 2020 and 2019, respectively; 12,747,055 and 8,913,258 shares				
outstanding at December 31, 2020 and 2019, respectively.		12,834		8,907
Additional paid-in capital		25,465,007		20,050,634
Accumulated deficit		(15,045,783)		(10,042,050)
Non-controlling interest		(2,618,904)		(2,080,199)
Total stockholders' equity		7,813,154		7,937,292
Track Partition and an all alleged are to	_			
Total liabilities and stockholders' equity	\$	19,746,006	\$	20,418,078
See notes to consolidated financial statements				

# IMAC Holdings, Inc. Consolidated Statements of Operations For the Years Ended December 31, 2020 and 2019

Management fees         12,487         25,318           Total revenue         12,835,198         15,126,026           Operating expenses:         1,623,999         2,540,233           Patient expenses         1,049,528         10,523,400           Salaries and benefits         10,495,284         10,523,400           Share-based compensation         39,035         392,217           Advertising and marketing         93,333         1,283,523           Grant funds         (415,978)         -           General and administrative         4,556,554         5,064,437           Depreciation and amortization         1,722,465         1,552,919           Total operating expenses         (6,472,514)         (6,185,631)           Operating loss         (6,973)         7,794           Operating loss         (6,973)         7,794           Operating loss         (6,973)         1,500,433           Operating loss         (6,973)         1,500,433		2020		2019	
Total revenue         12,835,198         15,126,026           Operating expenses:	Total patient revenue, net	\$ 12,8	22,711 \$	15,100,708	
Total revenue         12,835,198         15,126,026           Operating expenses:	Management fees		12.487	25.318	
Patient expenses         1,623,999         2,540,323           Salaries and benefits         10,495,284         10,523,408           Share-based compensation         392,050         392,171           Advertising and marketing         933,338         1,238,352           Grant funds         (415,978)         5,064,437           Depreciation and amortization         1,722,465         1,552,919           Total operating expenses         19,307,712         21,311,657           Operating loss         (6,472,514)         (6,185,631)           Other income (expenses):         6         7,794           Interest income         6         7,794           Other income (expense):         6         (6,132)           Interest income         6         7,794           Other income (expense):         6         (6,132)           Interest income         6         7,94           Other income (expense):         6         (6,132)           Interest income (expense):         6         (6,132)           Beneficial conversion interest expense         6         (6,272)           (Loss) gain on sale of assets         (63,779)         140,074           Interest expense         (563,067)         (765,058)					
Patient expenses         1,623,999         2,540,323           Salaries and benefits         10,495,284         10,523,408           Share-based compensation         392,050         392,171           Advertising and marketing         933,338         1,238,352           Grant funds         (415,978)         5,064,437           Depreciation and amortization         1,722,465         1,552,919           Total operating expenses         19,307,712         21,311,657           Operating loss         (6,472,514)         (6,185,631)           Other income (expenses):         6         7,794           Interest income         6         7,794           Other income (expense):         6         (6,132)           Interest income         6         7,794           Other income (expense):         6         (6,132)           Interest income         6         7,94           Other income (expense):         6         (6,132)           Interest income (expense):         6         (6,132)           Beneficial conversion interest expense         6         (6,272)           (Loss) gain on sale of assets         (63,779)         140,074           Interest expense         (563,067)         (765,058)	Operating expenses:				
Salaries and benefits         10,495,284         10,523,409           Share-based compensation         392,050         392,172           Advertising and marketing         933,338         1,238,552           Grant funds         4,556,554         5,064,437           Depreciation and amortization         1,722,465         1,552,919           Total operating expenses         19,307,712         21,311,657           Operating loss         (6,472,514)         (6,185,631)           Other income (expense):         8         6,073         7,794           Other income (expense):         6         6,073         7,794           Other income (expense):         6         6         1(6,132)           Beneficial conversion interest expense         6         6         1(6,132)           Beneficial conversion interest expense         6         6         1(6,132)           Beneficial conversion interest expense         63,799         140,074           Interest expense         (563,067)         (258,335)           Total other income (expenses)         930,076         765,538)           Net loss before income taxes         (5,542,438)         (6,951,589)           Net loss attributable to non-controlling interest         \$ 538,705         454,335 </td <td></td> <td>1,6</td> <td>23,999</td> <td>2,540,323</td>		1,6	23,999	2,540,323	
Share-based compensation         392,050         392,217           Advertising and marketing         933,338         1,238,352           General and administrative         4,556,554         5,064,437           Depreciation and amortization         1,722,465         1,552,919           Total operating expenses         19,307,712         21,311,657           Operating loss         (6,472,514)         (6,185,631)           Other income (expenses):         6         16,132)           Interest income         6,073         7,794           Other income (expense)         6         (16,132)           Beneficial conversion interest expense         6         (16,132)           Beneficial conversion interest expense         6         (63,779)         140,074           (Loss) gain on sale of assets         (63,779)         140,074           Interest expense         (563,067)         (258,535)           Total other income (expenses)         (563,067)         (258,535)           Total other income (expenses)         (5,542,438)         (6,951,589)           Income taxes         5         5,542,438         (6,951,589)           Net loss attributable to non-controlling interest         \$         5,50,03,733         6,649,7230           Net loss					
Advertising and marketing         933,338         1,238,352           Grant funds         (415,978)         -           General and administrative         4,556,554         5,064,437           Depreciation and amortization         1,722,465         1,552,919           Total operating expenses         19,307,712         21,311,657           Operating loss         (6,472,514)         (6,185,631)           Other income (expense):         -         -           Interest income         6,073         7,794           Other income (expense)         6         (16,132)           Beneficial conversion interest expense         6         (63,9159)           Gain on extinguishment of debt         1,550,843         -           (Loss) gain on sale of assets         (63,709)         140,074           Interest expense         (563,067)         (259,535)           Total other income (expenses)         930,076         (765,958)           Net loss before income taxes         (5,542,438)         (6,951,589)           Net loss attributable to non-controlling interest         538,705         454,359           Net loss attributable to IMAC Holdings, Inc.         \$ (5,003,733)         6 (649,723)           Net loss per share attributable to common stockholders         \$ (5	Share-based compensation				
Grant funds         (415,978)         -           General and administrative         4,556,554         5,064,437           Depreciation and amortization         1,722,465         1,552,919           Total operating expenses         19,307,712         21,311,657           Operating loss         (6,472,514)         (6,185,631)           Other income (expense):		9	33,338		
General and administrative         4,556,554         5,064,437           Depreciation and amortization         1,722,465         1,552,919           Total operating expenses         19,307,712         21,311,657           Operating loss         (6,472,514)         (6,185,631)           Other income (expense):				-	
Depreciation and amortization         1,722,465         1,552,919           Total operating expenses         19,307,712         21,311,657           Operating loss         (6,472,514)         (6,185,631)           Other income (expense):	General and administrative	•		5,064,437	
Total operating expenses         19,307,712         21,311,657           Operating loss         (6,472,514)         (6,185,631)           Other income (expense):         8         7,794           Interest income         6         (16,132)           Beneficial conversion interest expense         6         (16,132)           Beneficial conversion interest expense         1         (639,159)           Gain on extinguishment of debt         1,550,843         -           (Loss) gain on sale of assets         (563,067)         (258,533)           Total other income (expenses)         930,076         (765,958)           Net loss before income taxes         (5,542,438)         (6,951,589)           Income taxes         (5,542,438)         (6,951,589)           Net loss attributable to non-controlling interest         538,705         454,359           Net loss attributable to IMAC Holdings, Inc.         \$(5,003,733)         (6,497,230)           Net loss per share attributable to common stockholders         8         (0.45)         (0.84)           Weighted average common shares outstanding         (0.45)         (0.84)	Depreciation and amortization	1,7	22,465	1,552,919	
Other income (expense):	-				
Other income (expense):	Operating loss		72 514)	(C 10E C21)	
Interest income         6,073         7,794           Other income (expense)         6         (16,132)           Beneficial conversion interest expense         -         (639,159)           Gain on extinguishment of debt         1,550,843         -           (Loss) gain on sale of assets         (63,779)         140,074           Interest expense         (563,067)         (258,535)           Total other income (expenses)         930,076         (765,958)           Net loss before income taxes         (5,542,438)         (6,951,589)           Net loss         (5,542,438)         (6,951,589)           Net loss attributable to non-controlling interest         538,705         454,359           Net loss attributable to IMAC Holdings, Inc.         \$ (5,003,733)         (6,497,230)           Net loss per share attributable to common stockholders         \$ (0.45)         (0.84)           Weighted average common shares outstanding         \$ (0.45)         \$ (0.84)	Operating loss	(6,4	72,514)	(6,185,631)	
Other income (expense)         6         (16,132)           Beneficial conversion interest expense         -         (639,159)           Gain on extinguishment of debt         1,550,843         -           (Loss) gain on sale of assets         (63,779)         140,074           Interest expense         (563,067)         (258,535)           Total other income (expenses)         930,076         (765,958)           Net loss before income taxes         5,542,438         (6,951,589)           Income taxes         5,542,438         (6,951,589)           Net loss attributable to non-controlling interest         538,705         454,359           Net loss attributable to IMAC Holdings, Inc.         \$ (5,003,733)         6,497,230           Net loss per share attributable to common stockholders         8         (0.45)         (0.84)           Weighted average common shares outstanding         (0.45)         (0.84)					
Beneficial conversion interest expense         - (639,159)           Gain on extinguishment of debt         1,550,843         - (1,500,843)         - (1,500,843)         - (1,500,843)         - (1,500,843)         - (1,600,779)         1,40,074         - (1,600,779)         1,40,074         - (258,535)				·	
Gain on extinguishment of debt         1,550,843         -           (Loss) gain on sale of assets         (63,779)         140,074           Interest expense         (563,067)         (258,535)           Total other income (expenses)         930,076         (765,958)           Net loss before income taxes         (5,542,438)         (6,951,589)           Income taxes         -         -         -           Net loss         (5,542,438)         (6,951,589)           Net loss attributable to non-controlling interest         538,705         454,359           Net loss attributable to IMAC Holdings, Inc.         \$ (5,003,733)         \$ (6,497,230)           Net loss per share attributable to common stockholders         Basic and diluted         \$ (0.45)         \$ (0.84)           Weighted average common shares outstanding	\ \ \ \ \ \ \ \ \ \ \ \ \ \ \ \ \ \ \		6		
(Loss) gain on sale of assets         (63,779)         140,074           Interest expense         (563,067)         (258,535)           Total other income (expenses)         930,076         (765,958)           Net loss before income taxes         (5,542,438)         (6,951,589)           Income taxes         -         -           Net loss         (5,542,438)         (6,951,589)           Net loss attributable to non-controlling interest         538,705         454,359           Net loss attributable to IMAC Holdings, Inc.         \$ (5,003,733)         \$ (6,497,230)           Net loss per share attributable to common stockholders Basic and diluted         \$ (0.45)         \$ (0.84)           Weighted average common shares outstanding			-	(639,159)	
Interest expense         (563,067)         (258,535)           Total other income (expenses)         930,076         (765,958)           Net loss before income taxes         (5,542,438)         (6,951,589)           Income taxes         -         -         -           Net loss         (5,542,438)         (6,951,589)           Net loss attributable to non-controlling interest         538,705         454,359           Net loss attributable to IMAC Holdings, Inc.         \$ (5,003,733)         (6,497,230)           Net loss per share attributable to common stockholders         \$ (0.45)         \$ (0.84)           Weighted average common shares outstanding				-	
Total other income (expenses)  Post loss before income taxes  Income tax		`			
Net loss before income taxes (5,542,438) (6,951,589)  Income taxes  Net loss (5,542,438) (6,951,589)  Net loss attributable to non-controlling interest 538,705 454,359  Net loss attributable to IMAC Holdings, Inc. \$ (5,003,733) \$ (6,497,230)  Net loss per share attributable to common stockholders  Basic and diluted \$ (0.45) \$ (0.84)  Weighted average common shares outstanding	Interest expense	(5	63,067)	(258,535)	
Income taxes  Net loss (5,542,438) (6,951,589)  Net loss attributable to non-controlling interest 538,705 454,359  Net loss attributable to IMAC Holdings, Inc. \$ (5,003,733) \$ (6,497,230)  Net loss per share attributable to common stockholders Basic and diluted \$ (0.45) \$ (0.84)  Weighted average common shares outstanding	Total other income (expenses)	9	30,076	(765,958)	
Net loss attributable to non-controlling interest  Net loss attributable to IMAC Holdings, Inc.  \$ (5,542,438) (6,951,589)  \$ (5,003,733) \$ (6,497,230)  Net loss per share attributable to common stockholders Basic and diluted  \$ (0.45) \$ (0.84)  Weighted average common shares outstanding	Net loss before income taxes	(5,5	42,438)	(6,951,589)	
Net loss attributable to non-controlling interest  S38,705  454,359  Net loss attributable to IMAC Holdings, Inc.  \$ (5,003,733) \$ (6,497,230)  Net loss per share attributable to common stockholders Basic and diluted  \$ (0.45) \$ (0.84)  Weighted average common shares outstanding	Income taxes		<u>-</u>	-	
Net loss attributable to IMAC Holdings, Inc.  \$ (5,003,733) \$ (6,497,230)  Net loss per share attributable to common stockholders Basic and diluted  \$ (0.45) \$ (0.84)  Weighted average common shares outstanding	Net loss	(5,5	42,438)	(6,951,589)	
Net loss per share attributable to common stockholders Basic and diluted \$ (0.45) \$ (0.84)  Weighted average common shares outstanding	Net loss attributable to non-controlling interest	5	38,705	454,359	
Net loss per share attributable to common stockholders Basic and diluted \$ (0.45) \$ (0.84)  Weighted average common shares outstanding	Not loss attributable to IMAC Heldings. Inc.	- (5.0	02 E22)	(5, 407, 220)	
Basic and diluted \$ (0.45) \$ (0.84)  Weighted average common shares outstanding	Net loss attributable to infac Holdings, inc.	\$ (5,0	J3,/33) <u>\$</u>	(6,497,230)	
Weighted average common shares outstanding	Net loss per share attributable to common stockholders				
	Basic and diluted	\$	(0.45) \$	(0.84)	
	Weighted average common shares outstanding				
		11,0	50,144	7,753,642	

See notes to consolidated financial statements

# IMAC Holdings, Inc. Consolidated Statement of Stockholders' Equity For the Years Ended December 31, 2020 and 2019

	Common Stock		Additional	Non-					
	Number of Shares		Par	Paid-In- Capital	Controlling Interest	Accumulated Deficit	Total		
Balance, December 31, 2018	4,533,623	\$	4,534	\$ 1,233,966	\$ (1,625,840)	\$ (3,544,820)	\$ (3,932,160)		
Common stock issued for initial public offering proceeds, net of related fees	850,000		850	3,503,314	-	-	3,504,164		
Issuance of common stock in connection with convertible notes	449,217		449	2,245,636	-	-	2,246,085		
Issuance of common stock in connection with acquisitions	2,412,489		2,412	11,320,234	-	-	11,322,646		
Exercise of warrants	71,469		72	357,273	-	-	357,345		
Issuance of employee stock options	-		-	79,104	-	-	79,104		
Issuance of common stock	596,460		590	1,311,107	-	-	1,311,697		
Net loss	<u> </u>		<u>-</u>		(454,359)	(6,497,230)	(6,951,589)		
Balance, December 31, 2019	8,913,258	\$	8,907	\$20,050,634	\$(2,080,199)	\$ (10,042,050)	\$ 7,937,292		
Issuance of common stock	3,833,798		3,833	5,264,381	-	-	5,268,215		
Issuance of employee stock options	-		-	150,085	-	-	150,085		
Net loss		_	<u>-</u>	<u> </u>	(538,705)	(5,003,733)	(5,542,438)		
Balance, December 31, 2020	12,747,055	\$	12,747	\$25,465,100	\$ (2,618,904)	\$ (15,045,783)	\$ 7,813,154		
See notes to consolidated financial statements									

# IMAC Holdings, Inc. Consolidated Statements of Cash Flows For the Years Ended December 31, 2020 and 2019

	Year Ended December 31,			
		2020		2019
Cash flows from operating activities:				
Net loss	\$	(5,542,438)	\$	(6,951,589)
Adjustments to reconcile net loss to net cash used in operating activities:	Ψ	(3,342,430)	Ψ	(0,331,303)
Depreciation and amortization		1,722,465		1,552,919
Beneficial conversion interest expense		1,722,405		639,159
Share based compensation		392,050		392,217
Loss on disposition of assets		63,779		
Gain on extinguishment of debt		(1,550,843)		
Amortization of debt issuance expense		237,143		
(Increase) decrease in operating assets:		,		
Accounts receivable, net		(234,518)		(412,805)
Other assets		162,891		(271,654)
Security deposits		111,081		(111,400)
Increase (decrease) in operating liabilities:				
Accounts payable and accrued expenses		(1,460,376)		1,359,099
Patient deposits		105,380		(264,689)
Net cash used in operating activities		(5,993,386)		(4,068,743)
Cash flows from investing activities:				
Purchase of property and equipment		(125,987)		(1,200,216)
Purchase of license fee		(243,750)		-
Acquisition of Florida		(200,000)		-
Proceeds from sale of fixed assets		<u>-</u>		147,096
Net cash used in investing activities		(569,737)		(1,053,120)
Cash flows from financing activities:				
Proceeds from initial public offering, net of related fees		-		3,839,482
Proceeds from warrants exercised		-		357,345
Proceeds from issuance of common stock		5,181,855		1,311,697
Proceeds from notes payable		5,391,520		212,800
Payments on notes payable		(1,505,055)		(123,348)
Payments of debt issuance costs		(157,500)		-
Proceeds from line of credit		-		20,000
Payments on line of credit		(79,961)		(300,000)
Payments on finance lease obligation		(17,473)		(16,740)
Net cash provided by financing activities		8,813,386		5,301,236
Net increase in cash		2,250,263		179,373
		252 600		10.1.01.0
Cash, beginning of period		373,689		194,316
Cash, end of period	\$	2,623,952	\$	373,689
Supplemental cash flow information:				
Interest paid	\$	63,152	\$	97,147
Taxes paid	\$	-	\$	18,533
Non Cash Financing and Investing:			_	
Business acquisition via stock issuance	\$	_	\$	3,771,978
Debt discount notes payable	\$	305,000	\$	2,7,7,0,0
Debt payments by sale of property and equipment				
	\$	1,232,500	\$	
Gain on extinguishment of debt	\$	1,700,603	\$	

See notes to consolidated financial statements

#### Note 1 – Description of Business

IMAC Holdings, Inc. and its affiliates (collectively, the "Company") provide orthopedic therapies through its chain of IMAC Regeneration Centers. Through its consolidated and equity owned entities, its outpatient medical clinics provide conservative, non-invasive medical treatments to help patients with back pain, knee pain, joint pain, ligament and tendon damage, and other related soft tissue conditions. The Company had open two (2) medical clinics located in Tennessee and opened or acquired through management service agreements thirteen (14) medical clinics located in Kentucky, Missouri, Illinois and Florida at December 31, 2020. The Company has partnered with several well-known sports stars such as Ozzie Smith, David Price, Tony Delk and Mike Ditka in opening its medical clinics, with a focus around treating sports injuries.

Effective June 1, 2018, the Company converted from IMAC Holdings, LLC a Kentucky limited liability company to IMAC Holdings, Inc. a Delaware corporation, followed by a reverse stock split in February 2019. These accounting changes have been given retrospective treatment in the consolidated financial statements.

During February 2019, the Company completed an initial public offering ("IPO") of securities. See Note 12 – Stockholder's Equity.

#### Note 2 - Summary of Significant Accounting Policies

#### **Principles of Consolidation**

The accompanying consolidated financial statements have been prepared in accordance with Generally Accepted Accounting Principles ("GAAP") in the United States of America ("U.S.") as promulgated by the Financial Accounting Standards Board ("FASB") Accounting Standards Codification ("ASC") and with the rules and regulations of the U.S. Securities and Exchange Commission ("SEC").

The accompanying consolidated financial statements include the accounts of IMAC Holdings, Inc. ("IMAC Holdings") and the following entities which are consolidated due to direct ownership of a controlling voting interest or other rights granted to us as the sole general partner or managing member of the entity: IMAC Regeneration Center of St. Louis, LLC ("IMAC St. Louis"), IMAC Management Services, LLC ("IMAC Management"), IMAC Regeneration Management, LLC ("IMAC Texas") IMAC Regeneration Management of Nashville, LLC ("IMAC Nashville") IMAC Management of Illinois, LLC ("IMAC Illinois"), Advantage Hand Therapy and Orthopedic Rehabilitation, LLC ("Advantage Therapy") and IMAC Management of Florida, LLC ("IMAC Florida"); the following entity which is consolidated with IMAC Regeneration Management of Nashville, LLC due to control by contract: IMAC Regeneration Center of Nashville, PC ("IMAC Nashville PC"); the following entities which are consolidated with IMAC Management of Illinois, LLC due to control by contract: Progressive Health and Rehabilitation, Ltd., Illinois Spine and Disc Institute, Ltd. and Ricardo Knight, P.C.; the following entity which is consolidated with IMAC Management Services, LLC due to control by contract: Integrated Medicine and Chiropractic Regeneration Center PSC (Kentucky PC).

In August 2018, the Company acquired 100% of Advantage Hand Therapy and Orthopedic Rehabilitation, LLC ("Advantage Therapy") and 70% of BioFirma LLC ("BioFirma"). Both companies are consolidated due to direct ownership of a controlling voting interest or other rights granted to us as the sole general partner or managing member of the entity. Substantially all of the assets of BioFirma were sold effective December 31, 2019 and no longer consolidated.

In April 2019, the Company consummated certain transactions resulting in the acquisition of the outstanding equity interest in ISDI Holdings II, Inc., an Illinois corporation ("ISDI Holdings II"), and PHR Holdings, Inc., an Illinois corporation ("PHR Holdings"), entities which consolidate the results of Progressive Health and Rehabilitation, Ltd ("Progressive") and Illinois Spine and Disc Institute, Ltd ("ISDI") due to control by contract. These entities are included in the consolidated financial statements from the date of acquisition.

All significant intercompany balances and transactions have been eliminated in consolidation.

#### **Use of Estimates**

The preparation of consolidated financial statements in conformity with GAAP requires management to make estimates and assumptions that affect the reported amounts of assets, liabilities, revenues and expenses at the date and for the periods that the consolidated financial statements are prepared. On an ongoing basis, the Company evaluates its estimates, including those related to insurance adjustments and provisions for doubtful accounts. The Company bases its estimates on historical experience and on various other assumptions that are believed to be reasonable under the circumstances. Actual results could materially differ from those estimates.

#### **COVID-19 Pandemic**

On January 30, 2020, the World Health Organization (WHO) announced a global health emergency because of a new strain of coronavirus originating in Wuhan, China (the "COVID-19 outbreak") and the risks to the international community as the virus spread globally beyond the point of origin. On March 20, 2020 the WHO classified the COVID-19 outbreak as a pandemic, based on the rapid increase in exposure globally.

The full impact of the COVID-19 outbreak continues to evolve as of the date of these condensed consolidated financial statements. As such, it is uncertain as to the full magnitude that the pandemic will have on the Company's combined financial condition, liquidity and future results of operations. Management is actively monitoring the impact of the global situation on its consolidated financial condition, liquidity, operations, suppliers, industry and workforce. Given the daily evolution of the COVID-19 outbreak and the global responses to curb its spread, the Company is not able to estimate the effects of the COVID-19 outbreak on its results of operations, financial condition, or liquidity for fiscal year 2020 beyond the results presented in these condensed consolidated financial statements and this quarterly report.

#### **CARES Act**

The Company continues to closely monitor legislative actions at the federal, state and local levels including the Coronavirus Aid, Relief, and Economic Security Act (the "CARES Act") and other governmental assistance that might be available in response to the COVID-19 pandemic. As part of the CARES Act, the United States government initially announced that it would offer \$100 billion of relief to eligible health care providers. On April 7, 2020, Centers for Medicare and Medicaid Services ("CMS") officials indicated they would distribute \$30 billion of direct grants to hospitals, ASCs and other health care providers based on how much they bill Medicare. Payments received from these grants are not required to be repaid provided the recipients attest to and comply with certain terms and conditions, including limitations on balance billing and not using funds received from the grants to reimburse expenses or losses that other sources are obligated to reimburse.

The Company received approximately \$416,000 of the grant funds distributed under the CARES Act Provider Relief Fund program in April 2020. Based on an analysis of the compliance and reporting requirements and the impact of the COVID-19 pandemic on our operating results through the end of the third quarter, these funds were recognized as a reduction in operating expenses under the line item "Grant funds" in 2020. The recognition of amounts received is conditioned upon certification that payment will be used to prevent, prepare for and respond to the COVID-19 pandemic and shall reimburse the recipient only for healthcare related expenses or lost revenues that are attributable to the COVID-19 pandemic. Amounts are recognized as a reduction to operating costs and expenses only to the extent the Company is reasonably assured that underlying conditions are met.

#### **Revenue Recognition**

The Company's patient service revenue is derived from non-surgical procedures performed at our outpatient medical clinics. The fees for such services are billed either to the patient or a third-party payer, including Medicare.

The Company recognizes service revenues based upon the estimated amounts the Company expects to be entitled to receive from patients and third-party payers. Estimates of contractual adjustments are based upon the payment terms specified in the related contractual agreements. The Company also records estimated implicit price concessions (based primarily on historical collection experience) related to uninsured accounts to record these revenues at the estimated amounts expected to be collected.

Starting in January 2020, the Company implemented wellness maintenance programs on a subscription basis. There are three membership plans offered with different levels of service for each plan. The Company recognizes membership revenue on a pro-rated monthly basis. Enrollment in the wellness maintenance program can occur at any time during the month and can be dis-enrolled at any time.

Other management service fees are derived from management services where the Company provides billings and collections support to the clinics and where management services are provided based on state specific regulations known as the corporate practice of medicine ("CPM"). Under the CPM, a business corporation is precluded from practicing medicine or employing a physician to provide professional medical services. In these circumstances, the Company provides all administrative support to the physician-owned PC through an LLC. The PC is consolidated due to control by contract (an "MSA" – Management Services Agreement). The fees we derive from these management arrangements are either based on a predetermined percentage of the revenue of each clinic or a percentage mark up on the costs of the LLC. The company recognize other management service revenue in the period in which services are rendered. These revenues are earned by IMAC Nashville, IMAC Management and IMAC Illinois and are eliminated in consolidation to the extent owned.

The Company's patient revenue consisted of the following for the years ended December 31, 2020 and 2019:

	2020			2019		
Patient revenues	\$	28,672,216	\$	32,756,644		
Contractual adjustments		(15,849,505)		(17,655,936)		
Patient revenue, net	\$	12,822,711	\$	15,100,708		

#### **Patient Deposits**

Patient deposits are derived from patient payments in advance of services delivered. Our service lines include traditional and regenerative medicine. Regenerative medicine procedures are rarely paid by insurance carriers; therefore, the Company typically requires up-front payment from the patient for regenerative services and any co-pays and deductibles as required by the patient specific insurance carrier. For some patients, credit is provided through an outside vendor. In this case, the Company is paid from the credit card company and the risk is transferred to the credit card company for collection from the patient. These funds are accounted for as patient deposits until the procedures are performed at which point the patient deposit is recognized as patient service revenue.

#### Fair Value of Financial Instruments

The carrying amount of accounts receivable and accounts payable approximate their respective fair values due to the short-term nature. The carrying amount of the line of credit and note payable approximates fair values due to their market interest rates. Financial instruments that potentially subject the Company to concentrations of credit risk consist principally of cash and cash equivalents and accounts receivable.

#### Cash and Cash Equivalents

The Company considers all short-term investments with an original maturity of three months or less to be cash equivalents. The Company had no cash equivalents at December 31, 2020 and 2019.

#### Accounts Receivable

Accounts receivable primarily consists of amounts due from third-party payers (non-governmental), governmental payers and private pay patients and is recorded net of allowances for doubtful accounts and contractual discounts. The Company's ability to collect outstanding receivables is critical to its results of operations and cash flows. Accordingly, accounts receivable reported in the Company's condensed consolidated financial statements is recorded at the net amount expected to be received. The Company's primary collection risks are (i) the risk of overestimation of net revenues at the time of billing that may result in the Company receiving less than the recorded receivable, (ii) the risk of non-payment as a result of commercial insurance companies' denial of claims, (iii) the risk that patients will fail to remit insurance payments to the Company when the commercial insurance company pays out-of-network claims directly to the patient, (iv) resource and capacity constraints that may prevent the Company from handling the volume of billing and collection issues in a timely manner, (v) the risk that patients do not pay the Company for their self-pay balances (including co-pays, deductibles and any portion of the claim not covered by insurance) and (vi) the risk of non-payment from uninsured patients.

The Company's accounts receivable from third-party payers are recorded net of estimated contractual adjustments and allowances from third-party payers, which are estimated based on the historical trend of the Company's facilities' cash collections and contractual write-offs, accounts receivable aging, established fee schedules, relationships with payers and procedure statistics. While changes in estimated reimbursement from third-party payers remain a possibility, the Company expects that any such changes would be minimal and, therefore, would not have a material effect on the Company's financial condition or results of operations. The Company's collection policies and procedures are based on the type of payor, size of claim and estimated collection percentage for each patient account. The Company analyzes accounts receivable at each of the facilities to ensure the proper collection and aged category. The operating systems generate reports that assist in the collection efforts by prioritizing patient accounts. Collection efforts include direct contact with insurance carriers or patients and written correspondence.

#### Allowance for Doubtful Accounts, Contractual and Other Discounts

Management estimates the allowance for contractual and other discounts based on its historical collection experience and contracted relationship with the payers. The services authorized and provided and related reimbursement are often subject to interpretation and negotiation that could result in payments that differ from the Company's estimates. The Company's allowance for doubtful accounts is based on historical experience, but management also takes into consideration the age of accounts, creditworthiness and current economic trends when evaluating the adequacy of the allowance for doubtful accounts. An account may be written-off only after the Company has pursued collection efforts or otherwise determines an account to be uncollectible. Uncollectible balances are written-off against the allowance. Recoveries of previously written-off balances are credited to income when the recoveries are made.

#### **Property and Equipment**

Property and equipment are stated at cost, less accumulated depreciation. Additions and improvements to property and equipment are capitalized at cost. Depreciation of owned assets and amortization of leasehold improvements are computed using the straight-line method over the shorter of the estimated useful lives of the related assets or the lease term. The cost of assets sold or retired, and the related accumulated depreciation are removed from the accounts and any resulting gains or losses are reflected in other income (expense) for the year. Expenditures for maintenance and repairs are charged to expense as incurred.

#### **Intangible Assets**

The Company capitalizes the fair value of intangible assets acquired in business combinations. Intangible assets are amortized on a straight-line basis over their estimated economic useful lives, generally the contract term. The Company performs valuations of assets acquired and liabilities assumed on each acquisition accounted for as a business combination and allocates the purchase price of each acquired business to its respective net tangible and intangible assets. Acquired intangible assets include trade names, non-compete agreements, customer relationships and contractual agreements.

#### **Goodwill**

Our goodwill represents the excess of the purchase price over the fair value of the net identifiable assets acquired in business combinations. The goodwill generated from the business combinations is primarily related to the value placed on the employee workforce and expected synergies. Judgment is involved in determining if an indicator or change in circumstances relating to impairment has occurred. Such changes may include, among others, a significant decline in expected future cash flows, a significant adverse change in the business climate, and unforeseen competition. There was no goodwill impairment for the years presented.

The goodwill test is performed at least annually, or more frequently if events or changes in circumstances indicate that the asset might be impaired. The annual impairment test includes an option to perform a qualitative assessment of whether it is more likely than not that a reporting unit's fair value is less than its carrying value; the qualitative test may be performed prior to, or as an alternative to, performing a quantitative goodwill impairment test. If, after assessing the totality of events or circumstances, the Company determines that it is more likely than not that the fair value of a reporting unit is less than its carrying value, then the Company is required to perform the quantitative goodwill impairment test. Otherwise, no further analysis is required.

The quantitative impairment test involves the comparison of the fair value of the reporting unit to its carrying value. The Company calculates the fair value of each reporting unit using either (i) a discounted cash flows analysis that converts future cash flow amounts into a single discounted present value amount or (ii) a market approach. The Company assesses the valuation methodology based upon the relevance and availability of the data at the time that the valuation is performed. The Company compares the estimate of fair value for the reporting unit to the carrying value of the reporting unit. If the carrying value is greater than the estimate of fair value, an impairment loss will be recognized in the amount of the excess.

The Company performs its annual impairment test during the fourth quarter of the fiscal year. For the year ended December 31, 2020, the Company performed a qualitative impairment test and, based on the totality of information available for the reporting units, the Company concluded that it was more-likely-than-not that the estimated fair values of the reporting units were greater than the carrying values of the reporting units and, as such, no further analysis was required.

#### **Long-Lived Assets**

Long-lived assets such as property and equipment and intangible assets are evaluated for impairment whenever events or changes in circumstances indicate that the carrying amount may not be recoverable. There were no impairments of long-lived assets for the years presented.

#### **Advertising and Marketing**

The Company uses advertising and marketing to promote its services. Advertising and marketing costs are expensed as incurred. Advertising and marketing expense was \$933,338 and \$1,238,352 for the years ended December 31, 2020 and 2019, respectively.

#### **Net Loss Per Share**

Basic net loss per common share is computed by dividing net loss applicable to common stockholders by the weighted-average number of common shares outstanding during the period. Diluted net loss per common share is determined using the weighted-average of common shares outstanding during the period, adjusted for the dilutive effect of common stock equivalents, consisting of the conversion option embedded in convertible debt. The weighted-average number of common shares outstanding excludes common stock equivalents because their inclusion would have an anti-dilutive effect.

#### **Income Taxes**

IMAC Holdings was taxed as a partnership through May 31, 2018. As a result, income tax liabilities were passed through to the individual members. Accordingly, no provision for income taxes were reflected in the consolidated financial statements for periods prior to May 31, 2018, at which time the Company converted from a limited liability company to a Delaware corporation. Subsequent to the Company converting to a Delaware corporation, IMAC Nashville, IMAC Texas, IMAC St. Louis continued as single-member limited liability companies that are disregarded entities for tax purposes and do not file separate returns. Their activity is included as part of IMAC Holdings Inc. Advantage Therapy, IMAC Illinois and IMAC Florida are also disregarded entities for tax purposes. BioFirma is a limited liability company taxed as a partnership. Effective October 1, 2019, BioFirma became wholly owned by IMAC Holdings and was a disregarded entity for tax purposes until disposed. IMAC Management is a C-corporation and is included in the consolidated return of IMAC Holdings as a subsidiary.

Any future benefit arising from losses have been offset by a valuation allowance. Accordingly, no provision for income taxes is reflected in the consolidated financial statements. The Company records a liability for uncertain tax positions when it is probable that a loss has been incurred and the amount can be reasonably estimated. Interest and penalties related to income tax matters, if any, would be recognized as a component of income tax expense. At December 31, 2020 and 2019, the Company had no liabilities for uncertain tax positions. The Company continually evaluates expiring statutes of limitations, audits, proposed settlements, changes in tax law and new authoritative rulings. Currently, the tax years subsequent to 2017 are open and subject to examination by the taxing authorities.

#### Note 3 - Capital Requirements, Liquidity and Going Concern Considerations

The Company's consolidated financial statements are prepared in accordance with GAAP including the assumption of a going concern basis, which contemplates the realization of assets and liquidation of liabilities in the normal course of business. However, as shown in the accompanying consolidated financial statements, the Company has sustained substantial losses from operations since inception and had a deficiency in working capital of approximately \$1.2 million at December 31, 2020. The Company had a net loss of approximately \$5.0 million at December 31, 2020, and used cash in operations of approximately \$6.0 million for the year ended December 31, 2020. The Company expects to continue to incur significant expenditures to develop and expand its owned and managed outpatient medical clinics.

Management recognizes that the Company must obtain additional resources to successfully integrate its acquired and managed clinics and implement its business plans. Through December 31, 2020, the Company has received funding in the form of indebtedness and from the sale of common stock. Management plans to continue to raise funds and/or refinance our indebtedness to support our operations in 2021 and beyond. However, no assurances can be given that we will be successful. If management is not able to timely and successfully raise additional capital and/or refinance indebtedness, the implementation of the Company's business plan, financial condition and results of operations will be materially affected. These consolidated financial statements do not include any adjustments relating to the recoverability and classification of recorded asset amounts and classification of liabilities that might be necessary should the Company be unable to continue as a going concern.

# Note 4 - Concentration of Credit Risks

# <u>Cash</u>

The Company maintains its cash in accounts at financial institutions, which may, at times, exceed federally-insured limits of \$250,000. The cash amounts in excess of insured limits at December 31, 2020 and 2019 were \$1,391,762 and \$0, respectively.

# Revenue and Accounts Receivable Concentration

As of December 31, 2020 and 2019, the Company had the following revenue and accounts receivable concentrations:

	202	0	2019		
	% of Revenue	% of Accounts Receivable	% of Revenue	% of Accounts Receivable	
Patient payment	35%	38%	47%	40%	
Medicare payment	40%	16%	27%	26%	
Insurance payment	25%	46%	26%	34%	

#### Note 5 - Accounts Receivable

Accounts receivable consisted of the following at December 31:

	_	2020		2019
Accounts receivable, net of contractual adjustments	\$	1,542,665	\$	1,285,228
Less: allowance for doubtful accounts	_	(28,982)		(26,903)
Accounts receivable, net	\$	1,513,683	\$	1,258,325
	<del>-</del>			
	58			

# Note 6 - Business Acquisitions

#### **BioFirma**

On August 1, 2018, the Company entered into an agreement to purchase 70% of all outstanding membership units of BioFirma LLC. The purchase price for the interests was \$1,000 paid in cash.

The Company has included the financial results of BioFirma in the consolidated financial statements from August 1, 2018, the date of acquisition.

On October 1, 2019, the holder of the 30% of the membership interests of BioFirma and the Company entered into an Assignment and Assumption of Interests of BioFirma LLC, pursuant to which the Company acquired the 30% of BioFirma's membership interests which were not previously held by the Company, resulting in the Company owning 100% of the membership interests of BioFirma.

On December 31, 2019, the Company and BioFirma consummated the sale of substantially all of BioFirma's assets pursuant to an asset purchase agreement with Self Care Regeneration LLC for a purchase price of \$320,800, plus the assumption of certain of BioFirma's liabilities, all of which were due to be paid to us no later than March 30, 2020. On March 31, 2020, the due date for the payment of the asset sale purchase price was extended to June 30, 2020. As of December 31, 2020, the acquirer of the assets had paid \$10,000 in cash and gave the Company medical supplies valued at \$82,500 as a payment in-kind. The Company has recorded a bad debt expense for the outstanding receivable of \$257,000.

#### **IMAC Illinois**

On April 1, 2019, the Company and its wholly owned subsidiary IMAC Illinois entered into an Agreement and Plan of Merger (the "Merger Agreement") for the acquisition of a practice management group that manages three clinics in the Chicago, Illinois area. The acquisition was completed on April 19, 2019. Pursuant to the Merger Agreement, the Company issued 1,002,306 restricted shares of the Company's common stock (the "Merger Consideration") valued at approximately \$4.1 million. The Company has included the financial results of IMAC Illinois, which controls the three Chicago-area clinics, from April 19, 2019, the date of acquisition.

#### **IMAC Florida**

On January 13, 2020, the Company and its wholly owned subsidiary IMAC Florida consummated the acquisition of CHSF, a chiropractic practice in Bonita Springs, Florida. The transaction was completed as a purchase of the practice for \$200,000. The Company has included the financial results of IMAC Florida, which controls CHSF, from January 13, 2020, the date of acquisition.

The following table summarizes the fair value of consideration paid and the allocation of purchase price to the fair value of net assets acquired for the acquisition of the IMAC Florida business:

	<u></u>	Florida
Property & equipment	\$	50,358
Customer lists		128,802
Other assets		20,840
	\$	200,000
50		

# Note 7 – Property and Equipment

Property and equipment consisted of the following at December 31:

	Estimated Useful Life in Years		2020	2019		
Land and building	40	\$	-	\$	1,175,000	
	Shorter of asset or					
Leasehold improvements	lease term		2,064,669		2,262,398	
Equipment	1.5 - 7		2,012,276		1,948,347	
Total property and equipment			4,076,945		5,385,745	
Less: accumulated depreciation			(2,302,273)		(1,693,736)	
			1,774,672		3,692,009	
Construction in progress			2,370		-	
Total property and equipment, net		\$	1,777,042	\$	3,692,009	

Depreciation was \$786,313 and \$748,271 for the years ended December 31, 2020 and 2019, respectively.

# Note 8 - Intangibles Assets and Goodwill

Intangible assets that were acquired in connection with the acquisition transactions (Note 6) during 2020 and 2019:

		December 31, 2020				_	
	Estimated Useful Life	Cost		Accumulated Amortization			Net
Intangible assets:				•	(4 = 0.5 = 0.5)	4	
Management service agreements	10 years	\$	7,940,398	\$	(1,706,379)	\$	6,234,019
Non-compete agreements	3 years		301,000		(257,139)		43,861
Customer lists			134,882		(44,961)		89,921
Definite lived assets			8,376,280		(2,008,479)		6,367,801
Research and development			243,750		-		243,750
Goodwill			2,040,696		-		2,040,696
Total intangible assets and goodwill		\$	10,660,726	\$	(2,008,479)	\$	8,652,247
				Dece	mber 31, 2019		
	Estimated			A	ccumulated		
	Useful Life		Cost	A	mortization		Net
Intangible assets:							
Management service agreements	10 years	\$	8,019,199	\$	(994,321)	\$	7,024,878
Non-compete agreements	3 years		301,000		(156,806)		144,194
Definite lived assets			8,320,199		(1,151,127)		7,169,072
Goodwill			2,040,696		-		2,040,696
Total intangible assets and goodwill		\$	10,360,895	\$	(1,151,127)	\$	9,209,768

 $Amortization \ was \ \$936,152 \ and \ \$804,648 \ for \ the \ years \ ended \ December \ 31, \ 2020 \ and \ 2019, \ respectively.$ 

The Company's estimated future amortization of intangible assets is as follows:

Years Ending December 31,		
2021	\$	882,861
2022		839,000
2023		794,040
2024		794,040
2025		794,040
Thereafter		2,263,820
	\$	6,367,801
	-	
	60	

#### Note 9 - Operating Leases

On January 1, 2019, the Company adopted ASC 842 using the modified retrospective method applied to leases that were in place at January 1, 2019. The Company's leases consist of operating leases that relate to real estate rental agreements. All of the value of the Company's lease portfolio upon adoption relates to real estate lease agreements that were entered into starting March 2017.

#### **Discount Rate Applied to Property Operating Lease**

To determine the present value of minimum future lease payments for operating leases at January 1, 2019, the Company was required to estimate a rate of interest that we would have to pay to borrow on a collateralized basis over a similar term an amount equal to the lease payments in a similar economic environment (the "incremental borrowing rate" or "IBR").

The Company determined the appropriate IBR by identifying a reference rate and making adjustments that take into consideration financing options and certain lease-specific circumstances. For the reference rate, the Company used the ten year mortgage interest rate.

#### **Right of Use Assets**

Right of use assets are included in the consolidated Balance Sheet as follows:

	Decem	December 31, 2020		cember 31, 2019
Non-current assets				
Right of use assets, net of amortization	\$	3,816,035	\$	3,719,401

#### **Total operating lease cost**

Individual components of the total lease cost incurred by the Company is as follows:

	Year Ended December 31, 2020		Year Ended December 31, 2019	
Operating lease expense	\$ 1,236,180	\$	1,042,028	

Minimum rental payments under operating leases are recognized on a straight light basis over the term of the lease.

## **Maturity of operating leases**

The amount of future minimum lease payments under operating are as follows:

	Operating Leases	
Undiscounted future minimum lease payments:		
2021	\$	1,189,920
2022		1,188,804
2023		1,093,893
2024		731,468
2025		376,203
Thereafter		287,878
Total		4,868,166
Amount representing imputed interest		(283,575)
Total operating lease liability		4,584,591
Current portion of operating lease liability		(1,078,107)
Operating lease liability, non-current	\$	3,506,484

#### Note 10 - Lines of Credit

Advantage Therapy had a \$100,000 line of credit with a financial institution that matured on November 20, 2020. The line accrued interest at a variable rate. The line was secured by substantially all of IMAC Holding's assets. This line of credit had a balance of \$79,975 as of December 31, 2019 and was repaid at maturity.

#### Note 11 - Notes Payable

On March 4, 2020, the Company entered into a series of 10% Promissory Notes with two independent directors of the Company, George Hampton and Gerard M. Hayden, Jr., as well as Jeffrey S. Ervin, Chief Executive Officer and director, and Matthew C. Wallis, DC, Chief Operating Officer and director, pursuant to which the Company borrowed a total of \$200,000 from these individuals to be used by the Company to fund its working capital requirement. The borrowings under the notes are unsecured and bear interest at a rate of 10% per annum, with interest deferred through and payable on the maturity date of March 25, 2020. The principal amount and interest were repaid by the Company on March 25, 2020.

On March 25, 2020, the Company entered into a note purchase agreement with Iliad Research & Trading, L.P. ("Iliad"), pursuant to which the Company agreed to issue and sell to Iliad a secured promissory note (the "Note") in an aggregate initial principal amount of \$1,115,000 (the "Initial Principal Amount"), which is payable on or before the date that is 18 months from the issuance date (the "Maturity Date"). The Initial Principal Amount includes an original issue discount of \$100,000 and \$15,000 that the Company agreed to to cover Iliad's legal fees, accounting costs, due diligence and other transaction costs. In exchange for the Note, Iliad paid an aggregate purchase price of \$1,000,000. Interest on the Note accrues at a rate of 10% per annum and is payable on the Maturity Date or otherwise in accordance with the Note. The Note may be prepaid by the Company (with the payment of a premium), may be required by Iliad to be redeemed by the Company for up to \$200,000 per month after the six-month anniversary of the issuance of the Note (subject to certain deferral rights), and is subject to customary event of default (with a default interest rate of up to 22%). The Note transaction documents also give Iliad a right of first refusal to future debt issuances and a right to the first \$250,000 of every \$1 million of proceeds from future sales of equity by the Company. The Note is secured by the assets of the Company, other that the Company's owned real property, intellectual property and accounts receivable, pursuant to a security agreement. The Note was repaid December 2020.

On April 16, 2020, the Company entered into a loan with Pinnacle Bank as the lender ("Lender") in an aggregate principal amount of \$1,691,520 (the "Loan") pursuant to the Paycheck Protection Program (the "PPP") under the Coronavirus Aid, Relief, and Economic Security (CARES) Act. The Loan is evidenced by a promissory note (the "PPP Note") dated April 16, 2020 and matures on April 16, 2022. The PPP Note bears interest at a rate of 1.000% per annum, with the first six months of payments deferred. On October 20, 2020, IMAC submitted a loan forgiveness application to the U.S. Small Business Administration ("SBA") and was approved for full forgiveness on November 2, 2020.

On October 29, 2020, the Company entered into a note purchase agreement (the "October Purchase Agreement") with Iliad, pursuant to which the Company agreed to issue and sell to Iliad a secured promissory note (the "October Note") in an initial principal amount of \$2,690,000 (the "October Principal Amount"), which is payable on or before April 29, 2022. The October Principal Amount includes an original discount of \$175,000 and \$15,000 that the Company agreed to pay Iliad's legal fees, accounting costs, due diligence and other transaction costs. In exchange for the October Note, Iliad paid a purchase price of \$2,500,000. The October Purchase Agreement also provides for indemnification of Iliad and its affiliates in the event that they incur loss or damage related to, amount other things, breach by the Company of any of its representations, warranties or covenants under the October Purchase Agreement. In connection with the October Purchase Agreement and the October Note, the Company entered into a Security Agreement with Iliad (the "October Security Agreement"), pursuant to which the obligations of the Company is secured by all of the assets of the Company, excluding the Company's accounts receivable and intellectual property. Upon an event of default under the October Note, the October Security Agreement entitles Iliad to take possession of such collateral; provided that Iliad's security interest and remedies with respect to the collateral are junior in priority to the security interest previously granted by the Company to Iliad in connection with a separate financing entered into by them on March 25, 2020, for which Iliad holds a senior, first-priority security interest in the same collateral.

	December 31, 2020	_	December 31, 2019
Note payable to Edward S. Bredniak in the amount of up to \$2,000,000. An existing note payable with this entity in the amount of \$379,676 has been combined into the new note payable which carries an interest rate of 10% per annum. This note was amended in September 2020 and all outstanding balances are due January 5, 2022.	\$ 1,750,000	\$	1,750,000
Note payable to a financial institution in the amount of \$200,000 dated November 15, 2017. The note requires 66 consecutive monthly installments of \$2,652 including principal and interest at 5%, with a balloon payment of \$60,000 which was paid on June 15, 2018. The note matures on May 15, 2023, and is secured by the personal guarantees of certain Company executives.	72,238		99,628
\$1.2 million mortgage loan with a financial institution. The loan agreement was originally for 6-months and carries an interest rate of 3.35%. The loan matured in 2019. This mortgage was repaid on July 24, 2020.			1,232,500
Note payable to a financial institution in the amount of \$131,400 dated August 1, 2016. The note requires 120 monthly installments of \$1,394 including principal and interest at 5%. The note matures on July 1, 2026, and is secured by a letter of credit.	81,330		93,652
Note payable to a financial institution in the amount of \$200,000 dated May 4, 2016. The note requires 60 monthly installments of \$3,881 including principal and interest at 4.25%. The note matures on May 4, 2021, and is secured by the equipment and personal guarantees of certain Company executives.	19,191		63,913
Note payable to an employee in the amount of \$101,906 dated March 8, 2017. The note requires payments in five annual installments of \$23,350, including principal and interest at 5%. The note matures on December 31, 2021, and is unsecured.	20,000		60,000
\$112,800 payable to a landlord of Advantage Therapy, LLC pursuant to a lease dated March 1, 2019. The debt is payable in 60 monthly installments of \$2,129, including principal and interest at 5%. The debt matures on June 1, 2024.	81,862		102,744
Note payable to a financial institution in the amount of \$140,000, dated September 25, 2019. The note requires 36 consecutive monthly installments of \$4,225 including principal and interest at 5.39%. The note matures on September 19, 2022 and is secured by a personal guarantee of the Vice President of Business Development of the Company.	84,444		129,182
Note payable in the amount of \$2,690,000, dated October 29, 2020. The note is payable on or before April 29, 2022. The interest on the note accrues at a rate of 7% per annum and is payable on the maturity date or otherwise in accordance with the note.	2,690,000		-

Unamortized debt issuance costs	(312,858)	
	4,486,207	3,531,619
Less: current portion:	(2,527,324)	(1,422,554)
	\$ 1,958,883	\$ 2,109,065

Principal maturities of notes payable are as follows:

Years Ending December 31,	Amount	
		_
2021	\$	2,527,324
2022		1,854,186
2023		51,657
2024		27,631
2025		15,813
Thereafter		9,596
Total	\$	4,486,207

#### Note 12 – Shareholders' Equity

Prior to the Company's conversion to a corporation, the Company had 400 member units authorized with 365 units issued and outstanding.

On June 1, 2018, the Company converted its 365 outstanding member units into 6,582,737 shares of common stock with a \$0.001 par value pursuant to the Company's conversion from a limited liability company to a corporation. The conversion has been given retrospective treatment.

On February 12, 2019, the Company completed a reverse split of its 6,582,737 shares of common stock to 4,533,623 shares of common stock outstanding pursuant to an amendment of the Company's certificate of incorporation. The reverse split has been given retrospective treatment to December 31, 2017.

During February 2019, the Company completed an initial public offering of securities and issued 850,000 shares of its common stock, along with 1,700,000 warrants to purchase common stock and an option to purchase 34,000 shares of common stock for gross proceeds of \$4,356,815. The Company also issued 449,217 shares of common stock for the conversion of its 4% convertible notes and 1,410,183 shares to satisfy deferred acquisition consideration payable in connection with its 2018 business acquisitions.

On April 19, 2019, the Company consummated the Merger Agreement and issued 1,002,306 shares of its common stock as Merger Consideration.

On July 15, 2019, the Company signed a \$10 million share purchase agreement (the "Purchase Agreement") with Lincoln Park Capital Fund, LLC ("Lincoln Park"), an Illinois limited liability company. In consideration for entering into the \$10 million agreement, the Company issued to Lincoln Park 60,006 shares of Company common stock as a commitment fee. The Purchase Agreement limits our sales of shares of common stock to Lincoln Park to 1,669,359 shares of common stock, representing 19.99% of the shares of common stock outstanding on the date of the Purchase Agreement unless (a) stockholder approval is obtained to issue more than such amount or (b) the average price of all applicable sales of our common stock to Lincoln Park under the Purchase Agreement equals or exceeds the lower of (i) the closing price of our common stock on the Nasdaq Capital Market immediately preceding July 15, 2019 or (ii) the average of the closing price of our common stock on the Nasdaq Capital Market for the five business days immediately preceding July 15, 2019. As of December 31, 2020, pursuant to the Purchase Agreement, the Company sold an additional 1,602,294 shares of common stock of the Company to Lincoln Park for aggregate proceeds to the Company of \$2,424,053 (excluding the 60,006 shares issued to Lincoln Park as a commitment fee).

On June 18, 2020, the Company entered into a securities purchase agreement (the "Securities Purchase Agreement") with institutional accredited investors (the "Purchasers") pursuant to which the Company offered for sale to the Purchasers an aggregate of 1,764,000 shares (the "Shares") of its common stock, in a registered direct offering (the "Registered Direct Offering"). The Shares were offered by the Company pursuant to its shelf registration statement on Form S-3 (File No. 333-237455) originally filed with the SEC on March 27, 2020 (as amended, the "Registration Statement"), which was declared effective on April 3, 2020. The purchase price for one Share in the Registered Direct Offering was \$1.50, and closing of the Registered Direct Offering occurred on June 22, 2020. The Company received approximately \$2.644 million in gross proceeds from the Registered Direct Offering. The Company used approximately \$0.5 million of the gross proceeds for the repayment of certain indebtedness, and the remaining proceeds to the Company will be used to finance the costs of developing and acquiring additional outpatient medical clinics as part of the Company's growth and expansion strategy and for working capital.

On October 5, 2020, the Company launched an at-the-market offering (the "Offering") of up to \$5,000,000 worth of shares of the Company's common stock, par value \$0.001 per share, pursuant to an At-The-Market Issuance Sales Agreement, dated October 5, 2020, by and between the Company and Ascendiant Capital Markets, LLC. As of December 31, 2020, pursuant to the Agreement, the Company had issued 907,082 shares of common stock of the Company to Ascendiant Capital Markets for aggregate proceeds to the Company of approximately \$1,500,000.

#### 2018 Incentive Compensation Plan

The Company's board of directors and holders of a majority of outstanding shares approved and adopted the Company's 2018 Incentive Compensation Plan ("2018 Plan") in May 2018, reserving the issuance of up to 1,000,000 shares of common stock (subject to certain adjustments) upon exercise of stock options and grants of other equity awards. The 2018 Plan provides for the grant of incentive stock options ("ISOs"), nonstatutory stock options, stock appreciation rights, restricted stock awards, restricted stock unit awards, performance-based stock awards, other forms of equity compensation and performance cash awards. ISOs may be granted only to employees. All other awards may be granted to employees, including officers, and to the Company's non-employee directors and consultants, and affiliates.

#### **Stock Options**

As of December 30, 2020, the Company had issued stock options to purchase 360,169 shares of its common stock as non-qualified stock options to various employees of the Company, of which 90,500 shares of common stock at an exercise price of \$1.24 per share during 2020. These options vest over a period of four years, with 25% vesting after one year and the remaining 75% vesting in equal monthly installments over the following 36 months and are exercisable for a period of ten years. Stock based compensation for stock options is estimated at the grant date based on the fair value calculated using the Black-Scholes method. The per-share fair values of these options is calculated based on the Black-Scholes-Merton pricing model with the following assumptions: a volatility rate of 32.2%, risk free rate of 2.4% and the expected term of 10 years.

The information below summarizes the stock options:

	Number of Shares	Weigh Average E Pric	xercise	Weighted Average Remaining Contractual Life
Outstanding at December 31, 2018	-	\$	-	-
Granted	321,018		4.04	3.39
Exercised	-		-	-
Cancelled	(14,816)		4.04	3.64
Outstanding at December 31, 2019	306,202	\$	4.04	3.38
Granted	90,500		1.24	3.07
Exercised	-		-	-
Cancelled	(36,533)		2.12	2.87
Outstanding at December 31, 2020	360,169	\$	3.43	3.35

#### **Restricted Stock Units**

On May 21, 2019, the Company granted an aggregate of 277,500 Restricted Stock Units ("RSUs") to certain employees, executives and Board members, the terms of which vest over various periods between the date of grant and four years following the date of grant. On August 13, 2019, 30,000 shares of common stock were issued pursuant to granted RSUs which had vested as of such date.

On May 21, 2020, the Company granted 10,000 RSUs to a Board member that vested immediately.

On October 20, 2020, the Company granted an aggregate of 300,000 RSUs to Board members with these RSUs vesting in eight equal quarterly installments commencing on February 1, 2021, provided the Board members remain directors of the Company.

	Number of Shares	Weighted Average Grant Date Fair Value
Outstanding at December 31, 2018		\$ -
Granted	277,500	4.04
Vested	(30,000)	4.04
Cancelled	-	-
Outstanding at December 31, 2019	247,500	\$ 4.04
Granted	310,000	0.83
Vested	(76,875)	3.72
Cancelled	(40,000)	4.04
Outstanding at December 31, 2020	440,625	\$ 1.83

#### Note 13 - Retirement Plan

The Company offers a 401(k) plan that covers eligible employees. The plan provides for voluntary salary deferrals for eligible employees. Additionally, the Company is required to make matching contributions of 50% of up to 6% of total compensation for those employees making salary deferrals. The Company made contributions of \$103,902 and \$78,768 during 2020 and 2019, respectively.

## Note 14 - Income Taxes

The provision for income taxes differs from the amount computed by applying the statutory federal income tax rate to income before provision for income taxes. The sources and tax effects of the differences are as follows:

Deferred tax benefit at the federal statutory rate	21%
Valuation allowance	-21%
	0%

At December 31, 2020, the Company has a net operating loss carryforward of approximately \$11.4 million for federal and state purposes. This loss will be available to offset future taxable income. There is no expiration of this carryforward as it was generated after December 31, 2017. The deferred tax asset relating to the operating loss carryforward has been fully reserved. The principal differences between the operating loss for income tax purposes and reporting purposes are shares issued for services and share-based compensation and a temporary difference in depreciation expense.

# Note 15 – Commitments and Contingencies

The Company is subject to extensive regulation, including health insurance regulations directed at ascertaining the appropriateness of reimbursement, preventing fraud and abuse and otherwise regulating reimbursement. To ensure compliance, various insurance providers often conduct audits and request patient records and other documents to support claims submitted by the Company for payment of services rendered to customers. In the event that an audit results in discrepancies in the records provided, insurance providers may be entitled to extrapolate the results of the audit to make overpayment demands based on a wider population of claims than those examined in the audit.

From time to time the Company may become subject to threatened and/or asserted claims arising in the ordinary course of our business. Management is not aware of any matters, either individually or in the aggregate, that are reasonably likely to have a material impact on the Company's financial condition, results of operations or liquidity.

#### Note 16 – Subsequent Events

On January 14, 2021, the Company executed a definitive agreement to acquire assets of NCH Chiropractic, PLLC dba Synergy Healthcare in Orlando, Florida. The purchase price of Synergy Healthcare represents 0.8 times 2020 owners discretionary free cash flow and 1.4 times 2020 free cash flow when adjusted for seller replacement costs. The Company completed the cash transaction on February 28, 2021.

On February 4, 2021, the Company executed a definitive agreement for an asset purchase and implemented a management agreement of Willmitch Chiropractic in Tampa, Florida. The transaction was completed on February 8, 2021, at a transaction price of 1.0 times 2020 owners discretionary free cash flow, with earnout provisions eligible to the seller equivalent to 0.25 times owners discretionary free cash flow.

On February 17, 2021, the Company formed The Back Space, LLC, a Delaware single member limited liability corporation.

## ITEM 9. CHANGES IN AND DISAGREEMENTS WITH ACCOUNTANTS ON ACCOUNTING AND FINANCIAL DISCLOSURES

None.

#### ITEM 9A. CONTROLS AND PROCEDURES

#### (1) Evaluation of Disclosure Controls and Procedures

We maintain disclosure controls and procedures that are designed to ensure that information required to be disclosed in our Securities and Exchange Commission Act of 1934 reports is recorded, processed, summarized, and reported within the time periods specified in the Securities and Exchange Commission's rules and forms and that such information is accumulated and communicated to our management, including our chief executive officer and chief financial officer, as appropriate, to allow for timely decisions regarding required disclosure. In designing and evaluating the disclosure controls and procedures, we recognize that any controls and procedures, no matter how well designed and operated, can provide only reasonable assurance of achieving the desired control objectives, and management is required to apply its judgment in evaluating the cost-benefit relationship of possible controls and procedures.

As further discussed below, we carried out an evaluation, under the supervision and with the participation of our management, including our chief executive officer and interim chief financial officer, of the effectiveness of the design and operation of our disclosure controls and procedures, as defined in Rules 13a-15(e) and 15d-15(e) of the Exchange Act. Based on that evaluation, our chief executive officer and interim chief financial officer concluded that, because of certain material weaknesses in our internal control over financial reporting our disclosure controls and procedures as defined in Rule 13a-15(e) and 15d-15(e) under the Exchange Act were not effective as of December 31, 2019. The material weaknesses relate to the absence of in-house accounting personnel with the ability to properly account for complex transactions and a lack of separation of duties between accounting and other functions.

We hired a consulting firm to advise on technical issues related to U.S. generally accepted accounting principles as related to the maintenance of our accounting books and records and the preparation of our consolidated financial statements. Although we are aware of the risks associated with not having dedicated accounting personnel, we are also at an early stage in the development of our business. We anticipate expanding our accounting functions with dedicated staff and improving our internal accounting procedures and separation of duties when we can absorb the costs of such expansion and improvement with additional capital resources. In the meantime, management will continue to observe and assess our internal accounting function and make necessary improvements whenever they may be required. If our remedial measures are insufficient to address the material weakness, or if additional material weaknesses or significant deficiencies in our internal control over financial reporting are discovered or occur in the future, our consolidated financial statements may contain material misstatements, and we could be required to restate our financial results. In addition, if we are unable to successfully remediate this material weakness and if we are unable to produce accurate and timely financial statements, our stock price may be adversely affected and we may be unable to maintain compliance with applicable stock exchange listing requirements.

## (2) Management's Report on Internal Control over Financial Reporting

Our management is responsible for establishing and maintaining adequate internal control over financial reporting, as such term is defined in Rules 13a-15(f) and 15d-15(f) of the Exchange Act. Under the supervision and with the participation of our management, including our chief executive officer and chief financial officer, we conducted an evaluation of the effectiveness of our internal control over financial reporting based on the framework in *Internal Control—Integrated Framework* (2013) issued by the Committee of Sponsoring Organizations of the Treadway Commission ("COSO"). Because of its inherent limitations, internal control over financial reporting may not prevent or detect all misstatements. Also, projections of any evaluation of effectiveness to future periods are subject to the risk that controls may become inadequate because of changes in conditions, or that the degree of compliance with the policies or procedures may deteriorate. Therefore, even those systems determined to be effective can provide only reasonable assurance with respect to financial statement preparation and presentation. Based on our evaluation under the framework in *Internal Control—Integrated Framework* (2013), our management concluded that our internal control over financial reporting was ineffective as of December 31, 2020 and 2019.

## (3) Changes in Internal Control over Financial Reporting

There has been no change in our internal control over financial reporting identified in connection with the evaluation required by paragraph (d) of Rules 13a-15 or 15d-15 under the Securities Exchange Act of 1934 that occurred during our most recent fiscal quarter that has materially affected, or is reasonably likely to materially affect, our internal control over financial reporting.

## ITEM 9B. OTHER INFORMATION

None.

#### PART III

## TEM 10. DIRECTORS, EXECUTIVE OFFICERS, AND CORPORATE GOVERNANCE

The names and ages of our executive officers and directors, and their positions with us, are as follows:

Name	Age	Position
Jeffrey S. Ervin	43	Chief Executive Officer and Director
Matthew C. Wallis, DC	47	Chief Operating Officer and Director
Sheri F. Gardzina, CPA	52	Chief Financial Officer
Maurice E. Evans	41	Director
Michael D. Pruitt	60	Director
Cary W. Sucoff	68	Director

Jeffrey S. Ervin co-founded our company in March 2015 and serves as our Chief Executive Officer and a member of our Board of Directors. Mr. Ervin earned his M.B.A. from Vanderbilt University and has a history of working within strategic finance roles in the healthcare and high tech industries. Following his M.B.A., Mr. Ervin was the Senior Financial Analyst and Vice President of Finance for the Baptist Hospital System of Nashville from 2006 to September 2011, responsible for sourcing and managing direct investments to satisfy pension obligations. After these five years, Mr. Ervin joined Medicare.com parent Medx Publishing in October 2011 as the senior financial officer tasked with building administrative functions to satisfy rapid growth in the CMS education sector. During this time through March 2015, Medicare.com earned INC. 500 recognition and he was instrumental in the acquisition of Medicaid.com which was sold to United Healthcare Group. Mr. Ervin was also responsible for the disposition and ultimate sale of Medicare.com to eHealth Insurance.

As our Chief Executive Officer and a director, Mr. Ervin leads the Board and manages our company. Mr. Ervin brings extensive healthcare services industry knowledge and a deep background in growing early stage companies, mergers and acquisitions and capital market activities. His service as the Chief Executive Officer and a director creates a critical link between management and our Board of Directors.

**Matthew C. Wallis, DC** co-founded our company in March 2015 and serves as our Chief Operating Officer and a member of our Board of Directors. Dr. Wallis established the first Integrated Medicine and Chiropractic (IMAC) Regeneration Center in August 2000 and has led the Paducah, Kentucky center since then. Prior to establishing the first IMAC medical clinic, Dr. Wallis practiced as a licensed chiropractor in Kentucky. As our Chief Operating Officer, Dr. Wallis, has implemented consistent operating efficiencies for our sales, marketing and serviced delivery operations. Dr. Wallis received a Doctor of Chiropractic (DC) degree from Life University.

Dr. Wallis' 18 years of experience in the healthcare services industry, day-to-day operational leadership of our initial Paducah, Kentucky medical clinic and in-depth knowledge of our company's rehabilitative services make him well qualified as a member of the Board.

Sheri F. Gardzina, CPA joined our company in November 2017 and serves as our Chief Financial Officer. Prior to joining IMAC, Ms. Gardzina served as the controller or member of the accounting executive team of Smile Direct Club, LLC, a marketer of invisible aligners, from June 2016 to September 2017, Adoration Health, a home health and hospice company, from October 2015 to June 2016, Lattimore, Black, Morgan & Cain, an accounting and consulting firm where she provided temporary chief financial officer services to Peak Health Solutions, from August to September 2015, EB Employee Solutions, LLC, a healthcare self-insurance product developer, from May to December 2014, and Inspiris Inc., a start-up care management company sold to Optum, from November 2003 to May 2014. Ms. Gardzina started her career as an auditor with Ernst & Young, where she worked from October 1994 to August 1997. Ms. Gardzina earned a B.S. degree in business administration and finance from Purdue University and an M.S. in accountancy and M.B.A. from Northeastern University.

Maurice E. (Mo) Evans joined our Board of Directors in October 2020. Mr. Evans. is a business leader, advisor, consultant, investor and speaker to businesses in the sports business vertical. He is the co-founder of ELOS Sports and Entertainment, LLC ("ELOS"), a provider of brand management services to athletes and businesses in the sports and entertainment industry. Mr. Evans has served as the principal of ELOS since 2014. Prior to that, from 2001 to 2012, he was a professional basketball player, including for the Washington Wizards, Atlanta Hawks, Orlando Magic, Los Angeles Lakers, Detroit Pistons and Sacramento Kings. He also served as Executive Vice President of the NBA Players Association from 2010 to 2013. Mr. Evans received a B.A. degree from the University of Texas at Austin. Mr. Evans provides more than a decade of experience in leading and managing customer-centric personal service organizations such as the NBA Players Association and ELOS Sports and Entertainment, which is highly relevant to our business, making him well qualified as a member of our Board. He also brings to our company a unique perspective of how an athlete addresses a sports injury.

Michael D. Pruitt joined our Board of Directors in October 2020. He founded Avenel Financial Group, a boutique financial services firm concentrating on emerging technology company investments in 1999. In 2001, he formed Avenel Ventures, a technology investment and private venture capital firm. In February 2005, Mr. Pruitt formed Chanticleer Holdings, Inc., then a public holding company (now known as Sonnet BioTherapeutics Holdings, Inc.), and he served as Chairman of the Board of Directors and Chief Executive Officer until April 1, 2020, at which time the restaurant operations of Chanticleer Holdings were spun out into a new public entity, Amergent Hospitality Group, Inc., where Mr. Pruitt has served as its Chairman and Chief Executive Officer to date. Mr. Pruitt also served as a director on the board of Hooters of America, LLC from 2011 to 2019. Mr. Pruitt received a B.A. degree from Costal Carolina University. He currently sits on the Board of Visitors of the E. Craig Wall Sr. College of Business Administration, the Coastal Education Foundation Board, and the Athletic Committee of the Board of Trustees. Mr. Pruitt's over 15 years of day-to-day operational leadership and service as a board member at public companies Chanticleer Holdings and Amergent Hospitality Group make him well qualified as a member of the Board. He also brings transactional expertise in mergers and acquisitions and capital markets.

Cary W Sucoff joined our Board of Directors in October 2020. Mr. Sucoff has more than 30 years of securities industry experience encompassing supervisory, banking and sales responsibilities. He has participated in the financing of more than 100 public and private companies. Since 2011, Mr. Sucoff has owned and operated Equity Source Partners LLC, an advisory and consulting firm. Mr. Sucoff currently serves on the board of directors of ContraFect Corporation, Legacy Education Alliance Inc., First Wave Technologies, Inc. and Galimedix Pharmaceuticals Inc. In addition, Mr. Sucoff currently serves as a consultant to Sapience Therapeutics. Mr. Sucoff is the past President of New England Law|Boston, has been a member of its Board of Trustees for over 25 years and is the current Chairman of its Endowment Committee. Mr. Sucoff received a B.A. degree from the State University of New York at Binghamton and a J.D. from New England School of Law, where he was managing editor of the Law Review and graduated magna cum laude. He has been a member of the Bar of the State of New York since 1978. Mr. Sucoff demonstrates knowledge of our company's business due to his many years of experience as an investor, consultant and board member with a range of companies in the healthcare industry, making his input invaluable to the board's discussion of our growth and expansion strategy. He also brings experience in corporate controls and governance as a lawyer.

## **Code of Ethics**

We have adopted a Code of Business Ethics and Conduct ("Ethics Code") that applies to all our officers, directors, employees, and contractors. The Ethics Code contains general guidelines for conducting our business consistent with the highest standards of business ethics and compliance with applicable law, and is intended to qualify as a "code of ethics" within the meaning of Section 406 of the Sarbanes-Oxley Act of 2002 and Item 406 of Regulation S-K. Day-to-day compliance with the Ethics Code is overseen by the Company compliance officer appointed by our Board of Directors. If we make any substantive amendments to the Ethics Code or grant any waiver from a provision of the Ethics Code to any director or executive officer, we will promptly disclose the nature of the amendment or waiver on our website at <a href="https://ir.imacregeneration.com">https://ir.imacregeneration.com</a>.

#### **Board Composition**

Our business and affairs are managed under the direction of our board of directors. The number of directors is determined by our board of directors, subject to the terms of our certificate of incorporation and bylaws. Our board of directors currently consists of five members.

#### **Director Independence**

Or common stock and warrants are listed for trading on The NASDAQ Capital Market. Under Nasdaq rules, independent directors must comprise a majority of a listed company's board of directors. In addition, Nasdaq rules require that, subject to specified exceptions, each member of a listed company's audit, compensation and nominating and governance committees must be independent. Under Nasdaq rules, a director will only qualify as an "independent director" if, in the opinion of that company's board of directors, that person does not have a relationship that would interfere with the exercise of independent judgment in carrying out the responsibilities of a director.

Audit committee members must also satisfy the independence criteria set forth in Rule 10A-3 under the Exchange Act. In order to be considered independent for purposes of Rule 10A-3, a member of an audit committee of a listed company may not, other than in his or her capacity as a member of the audit committee, the board of directors, or any other board committee: (i) accept, directly or indirectly, any consulting, advisory, or other compensatory fee from the listed company or any of its subsidiaries; or (ii) be an affiliated person of the listed company or any of its subsidiaries.

Our board of directors undertook a review of its composition, the composition of its committees and the independence of each director. Based upon information requested from and provided by each director concerning his or her background, employment and affiliations, including family relationships, our board of directors has determined that Messrs. Evans, Pruitt and Sucoff, representing a majority of our directors, do not have any relationships that would interfere with the exercise of independent judgment in carrying out the responsibilities of a director and that each of these directors is "independent" as that term is defined under Nasdaq rules. In making these determinations, our board of directors considered the relationships that each non-employee director has with our company and all other facts and circumstances our board of directors deemed relevant in determining their independence, including the beneficial ownership of our capital stock by each non-employee director.

#### **Board Committees**

Our board of directors has three standing committees: an audit committee, a compensation committee and a nominating and corporate governance committee. Under Nasdaq rules, the membership of the audit committee is required to consist entirely of independent directors, subject to applicable phase-in periods. The following is a brief description of our committees.

Audit committee. In accordance with our audit committee charter, our audit committee oversees our corporate accounting and financial reporting processes and our internal controls over financial reporting; evaluates the independent public accounting firm's qualifications, independence and performance; engages and provides for the compensation of the independent public accounting firm; approves the retention of the independent public accounting firm to perform any proposed permissible non-audit services; reviews our consolidated financial statements; reviews our critical accounting policies and estimates and internal controls over financial reporting; and discusses with management and the independent registered public accounting firm the results of the annual audit and the reviews of our quarterly consolidated financial statements. We believe that our audit committee members meet the requirements for financial literacy under the current requirements of the Sarbanes-Oxley Act, Nasdaq and SEC rules and regulations. In addition, the board of directors has determined that Michael D. Pruitt is qualified as an audit committee financial expert within the meaning of SEC regulations. We have made this determination based on information received by our board of directors, including questionnaires provided by the members of our audit committee. The audit committee is composed of Messrs. Pruitt (Chairman), Evans and Sucoff.

Compensation committee. In accordance with our compensation committee charter, our compensation committee reviews and recommends policies relating to compensation and benefits of our officers and employees, including reviewing and approving corporate goals and objectives relevant to compensation of the Chief Executive Officer and other senior officers, evaluating the performance of these officers in light of those goals and objectives and setting compensation of these officers based on such evaluations. The compensation committee also administers the issuance of stock options and other awards under our equity-based incentive plans. We believe that the composition of our compensation committee meets the requirements for independence under, and the functioning of our compensation committee complies with, any applicable requirements of the Sarbanes-Oxley Act, Nasdaq and SEC rules and regulations. We intend to comply with future requirements to the extent they become applicable to us. The compensation committee is composed of Messrs. Evans (Chairman) and Pruitt.

Nominating and governance committee. In accordance with our nominating and governance committee charter, our nominating and governance committee recommends to the board of directors nominees for election as directors, and meets as necessary to review director candidates and nominees for election as directors; recommends members for each committee of the board; oversee corporate governance standards and compliance with applicable listing and regulatory requirements; develops and recommends to the board governance principles applicable to the company; and oversee the evaluation of the board and its committees. We believe that the composition of our nominating and governance committee meets the requirements for independence under, and the functioning of our compensation committee complies with, any applicable requirements of the Sarbanes-Oxley Act, Nasdaq and SEC rules and regulations. We intend to comply with future requirements to the extent they become applicable to us. The nominating and governance committee is composed of Messrs. Sucoff (Chairman) and Evans.

#### **Compensation Committee Interlocks and Insider Participation**

None of the members of our compensation committee is an executive officer or employee of our company. None of our executive officers serves as a member of the board of directors or compensation committee of any entity that has one or more executive officers serving on our board of directors or compensation committee.

## Limitations on Director and Officer Liability and Indemnification

Our certificate of incorporation limits the liability of our directors to the maximum extent permitted by Delaware law. Delaware law provides that directors of a corporation will not be personally liable for monetary damages for breach of their fiduciary duties as directors, except liability for:

- any breach of their duty of loyalty to the corporation or its stockholders;
- acts or omissions not in good faith or which involve intentional misconduct or a knowing violation of law;
- unlawful payments of dividends or unlawful stock repurchases or redemptions; or
- any transaction from which the director derived an improper personal benefit.

Our certificate of incorporation and our bylaws provide that we are required to indemnify our directors and officers, in each case to the fullest extent permitted by Delaware law. Any repeal of or modification to our certificate of incorporation and our bylaws may not adversely affect any right or protection of a director or officer for or with respect to any acts or omissions of such director or officer occurring prior to such amendment or repeal. Our bylaws will also provide that we shall advance expenses incurred by a director or officer in advance of the final disposition of any action or proceeding, and permit us to secure insurance on behalf of any officer, director, employee or other agent for any liability arising out of his or her actions in connection with their services to us, regardless of whether our bylaws permit such indemnification.

We intend to enter into separate indemnification agreements with our directors and executive officers, in addition to the indemnification provided for in our bylaws. These agreements, among other things, provide that we will indemnify our directors and executive officers for certain expenses (including attorneys' fees), judgments, fines, penalties and settlement amounts incurred by a director or executive officer in any action or proceeding arising out of such person's services as one of our directors or executive officers, or any other company or enterprise to which the person provides services at our request. We believe that these provisions and agreements are necessary to attract and retain qualified persons as directors and executive officers.

The limitation of liability and indemnification provisions that are contained in our certificate of incorporation and our bylaws may discourage stockholders from bringing a lawsuit against our directors for breach of their fiduciary duty. They may also reduce the likelihood of derivative litigation against our directors and officers, even though an action, if successful, might benefit us and other stockholders. Further, a stockholder's investment may be adversely affected to the extent that we pay the costs of settlement and damage awards against directors and officers as required by these indemnification provisions. There is no pending litigation or proceeding involving one of our directors or executive officers as to which indemnification is required or permitted, and we are not aware of any threatened litigation or proceeding that may result in a claim for indemnification.

## The Board of Directors' Role in Risk Oversight

Our Board of Directors, as a whole and also at the committee level, has an active role in managing enterprise risk. The members of our Board of Directors participate in our risk oversight assessment by receiving regular reports from members of senior management and the Company compliance officer appointed by our Board of Directors on areas of material risk to us, including operational, financial, legal and regulatory, and strategic and reputational risks. The Compensation Committee is responsible for overseeing the management of risks relating to our executive compensation plans and arrangements. The Audit Committee oversees management of financial risks, as well as our policies with respect to risk assessment and risk management. The Nominating and Governance Committee manages risks associated with the independence of our Board of Directors and potential conflicts of interest. Members of the management team report directly to our Board of Directors or the appropriate committee. The directors then use this information to understand, identify, manage, and mitigate risk. Once a committee has considered the reports from management, the chairperson will report on the matter to our full Board of Directors at the next meeting of the Board of Directors, or sooner if deemed necessary. This enables our Board of Directors and its committees to effectively carry out its risk oversight role.

## **Communications with our Board of Directors**

Any stockholder may send correspondence to our Board of Directors, c/o IMAC Holdings, Inc., 1605 Westgate Circle, Brentwood, Tennessee 37027 and our telephone number is (844) 266-IMAC (4622). Our management will review all correspondence addressed to our Board of Directors, or any individual director, and forward all such communications to our Board of Directors or the appropriate director prior to the next regularly scheduled meeting of our Board of Directors following the receipt of the communication, unless the corporate secretary decides the communication is more suitably directed to Company management and forwards the communication to Company management. Our management will summarize all stockholder correspondence directed to our Board of Directors that is not forwarded to our Board of Directors and will make such correspondence available to our Board of Directors for its review at the request of any member of our Board of Directors.

#### **Indebtedness of Directors and Executive Officers**

None of our directors or executive officers or their respective associates or affiliates is currently indebted to us.

#### Compliance with Section 16(a) of the Exchange Act

Section 16(a) of the Exchange Act requires our executive officers, directors and holders of more than 10% of our equity securities to file reports of ownership and changes in ownership of our securities (Forms 3, 4 and 5) with the SEC. To the best of our knowledge, based solely on a review of the Section 16(a) reports and written statements from executive officers and directors, for the years ended December 31, 2020 and 2019, all required reports of executive officers, directors and holders of more than 10% of our equity securities were filed on time, except for any such reports which may have been filed late due to administrative delays.

## **Family Relationships**

There are no family relationships among our directors and executive officers.

## ITEM 11. EXECUTIVE COMPENSATION

#### **Summary Compensation Table**

The following table sets forth summary compensation information for the following persons: (i) all persons serving as our principal executive officer during the years ended December 31, 2020 and 2019, and (ii) our two other most highly compensated executive officers who received compensation during the years ended December 31, 2020 and 2019 of at least \$100,000 and who were executive officers on December 31, 2020 and 2019. We refer to these persons as our "named executive officers" in this prospectus. The following table includes all compensation earned by the named executive officers for the respective period, regardless of whether such amounts were actually paid during the period:

Years	Salary	Bonus	Stock Awards	Option Awards	Non- equity Incentive Plan Comp	Non- qualified Deferred Comp	All Other Comp	Total
2020	\$253,291		\$ -	\$ -			\$ -	\$ 253,291
2019	\$238,077	-	606,000	606,000	-	-	\$ 1,800	\$1,451,877
2020	\$254,177	-	-	-	-	-	\$ -	\$ 254,177
2019	\$252,269	-	-	-	-	-	5,000	\$ 257,269
2020	\$172,651	_	\$ -	\$ -	_	_	\$ -	\$ 172,651
2019	\$160,538	_	151,500	151,500	-	_	\$ 1,500	\$ 465,038
	2020 2019 2020 2019 2020	2020 \$253,291 2019 \$238,077 2020 \$254,177 2019 \$252,269 2020 \$172,651	2020 \$253,291 - 2019 \$238,077 - 2020 \$254,177 - 2019 \$252,269 -	Years         Salary         Bonus         Awards           2020         \$253,291         -         -           2019         \$238,077         -         606,000           2020         \$254,177         -         -           2019         \$252,269         -         -           2020         \$172,651         -         \$	Years         Salary         Bonus         Awards         Awards           2020         \$253,291         -         \$ -         \$ -           2019         \$238,077         -         606,000         606,000           2020         \$254,177         -         -         -         -           2019         \$252,269         -         -         -         -           2020         \$172,651         -         \$ -         \$ -         -	Years         Salary         Bonus         Awards         Option Awards         Comp           2020         \$253,291         -         \$ -         \$ -         -         -           2019         \$238,077         -         606,000         606,000         -         -           2020         \$254,177         -         -         -         -         -         -         -           2019         \$252,269         -	Years         Salary         Bonus         Stock Awards         Option Awards         Equity Incentive Plan Plan Plan Plan Comp         Non-qualified Deferred Comp           2020         \$253,291         -         \$ -         \$ -         -         -         -           2019         \$238,077         -         606,000         606,000         -         -         -         -           2020         \$254,177         -	Years         Salary         Bonus         Stock Awards         Option Awards         Plan Comp         Comp         Comp         Comp           2020         \$253,291         -         \$-

#### **Employment Agreements**

We entered into employment agreements effective October 1, 2018 with Sheri Gardzina and March 1, 2019 with each of Jeffrey Ervin and Matthew Wallis. The employment agreement with Ms. Gardzina extends for a term expiring on December 31, 2020. The employment agreements with Messrs. Ervin and Wallis extend for a term expiring on February 28, 2023.

Pursuant to their employment agreements, Messrs. Ervin and Wallis and Ms. Gardzina have agreed to devote substantially all of their business time, attention and ability, to our business as our Chief Executive Officer, Chief Operating Officer and Chief Financial Officer, respectively. The employment agreements provide that Messrs. Ervin and Wallis will receive a base salary during the first year of the agreement at an annual rate of \$240,000 and \$240,000, respectively, for services rendered in such positions. Under the employment agreements for Messrs. Ervin and Wallis, their annual base salaries are each increased to \$254,000, \$267,000 and \$280,000 during the second, third and fourth years of each agreement, respectively. Ms. Gardzina received a base salary at a rate of \$150,000 per year through December 31, 2018, \$160,000 for the period of January 1, 2019 through September 30, 2019 and \$170,000 for the period of October 1, 2019 through September 30, 2020. In addition, each executive may be entitled to receive, at the sole discretion of our board of directors, cash bonuses based on the executive meeting and exceeding performance goals of the company. Each executive is entitled to participate in our 2018 Incentive Compensation Plan. We have also agreed to pay or reimburse each executive up to \$100 per month for the business use of his personal cell phone.

The employment agreements also provide for termination by us upon death or disability of the executive (defined as three aggregate months of incapacity during any 365-consecutive day period) or upon conviction of a felony crime of moral turpitude or a material breach of their obligations to us. In the event any of the employment agreements are terminated by us without cause, such executive will be entitled to compensation for the balance of the term. We intend to obtain commitments for \$1,000,000 key-man life insurance policies in respect of each of Messrs. Ervin and Wallis.

In the event of a change of control of our company, Messrs. Ervin and Wallis may terminate their employment within six months after such event and will be entitled to continue to be paid pursuant to the terms of their respective employment agreements.

The employment agreements also contain covenants (a) restricting the executive from engaging in any activities competitive with our business during the terms of such employment agreements and one year thereafter, (b) prohibiting the executive from disclosure of confidential information regarding us at any time and (c) confirming that all intellectual property developed by the executive and relating to our business constitutes our sole and exclusive property.

#### **Grants of Plan-Based Awards**

As of December 31, 2020, the Company had outstanding stock options to purchase 360,169 shares of its common stock which were granted as non-qualified stock options to various employees of the Company. These options vest over a period of four years, with 25% vesting after one year and the remaining 75% vesting in equal monthly installments over the following 36 months, are exercisable for a period of ten years, and enable the holders to purchase shares of the Company's common stock at the exercise price of award. The per-share fair values of these options are \$1.87, based on Black-Scholes-Merton pricing model with the following assumptions: a volatility rate of 32.2%, risk free rate of 2.4% and the expected term of 10 years.

On May 21, 2019, the Company granted an aggregate of 277,500 Restricted Stock Units ("RSUs") to certain employees, executives and Board members, the terms of which vest over various periods between the date of grant and four years following the date of grant. On August 13, 2019, 30,000 shares of common stock were issued pursuant to granted RSUs which had vested as of such date. On June 30, 2020, 56,875 shares of common stock were issued pursuant to granted RSUs which had vested.

On May 21, 2020, the Company granted 10,000 Restricted Stock Units ("RSUs") to board member Gerard M. Hayden, Jr., which vested immediately.

On October 31, 2020, the Company granted an aggregate of 300,000 Restricted Stock Units ("RSUs") to Board members, which vest in eight equal quarterly installments commencing on December 31, 2020 provided the Board member remains a director of the Company.

#### Outstanding Equity Awards at December 31, 2020

No stock options or other equity awards were granted to any of our named executive officers during the year ended December 31, 2020. Mr. Ervin and Ms. Gardzina were awarded 150,000 and 37,500 restricted stock units and 150,000 and 37,500 stock options, respectively, during the year ended December 31, 2019.

The following table presents the outstanding equity awards held by each of the named executive officers as of the fiscal year ended December 31, 2020, including the value of the stock awards.

		Option Awards				Stock Awards		
		Number of	Number of Number of			Number of	Market Value	
		Securities	Securities			Shares or	of Shares or	
		Underlying	Underlying			Units	Units	
		Unexercised	Unexercised	Option		of Stock That	That Have	
		Options	Options	Exercise	Option	Have Not	Not	
		(#)	(#)	Price	Expiration	Vested	Vested	
Name	<b>Grant Date</b>	Exercisable	Unexercisable	(\$)	Date	(#)	(\$)	
Jeffrey Ervin	5/21/2019	59,375	90,625(1) \$	4.04	5/21/2029	112,500(1)	\$ 172,125	
Sheri Gardzina	5/21/2019	14,844	22,656(1) \$	4.04	5/21/2029	28,125(1)	\$ 43,031	

(1) Four-year vesting with four equal annual installments

## 2018 Incentive Compensation Plan

Under our 2018 Incentive Compensation Plan (the "Plan"), adopted by our board of directors and holders of a majority of our outstanding shares of common stock in May 2018, 1,000,000 shares of common stock (subject to certain adjustments) are reserved for issuance upon exercise of stock options and grants of other equity awards. The Plan is designed to serve as an incentive for attracting and retaining qualified and motivated employees, officers, directors, consultants and other persons who provide services to us. The compensation committee of our board of directors administers and interprets the Plan and is authorized to grant stock options and other equity awards thereunder to all eligible employees of our company, including non-employee consultants to our company and directors.

The Plan provides for the granting of "incentive stock options" (as defined in Section 422 of the Code), non-statutory stock options, stock appreciation rights, shares of restricted stock, restricted stock units, deferred stock, dividend equivalents, bonus stock and awards in lieu of cash compensation, other stock-based awards and performance awards. Options may be granted under the Plan on such terms and at such prices as determined by the compensation committee of the board, except that the per share exercise price of the stock options cannot be less than the fair market value of our common stock on the date of grant. Each option will be exercisable after the period or periods specified in the stock option agreement, but all stock options must be exercised within ten years from the date of grant. Options granted under the Plan are not transferable other than by will or by the laws of descent and distribution. The compensation committee of the board has the authority to amend or terminate the Plan, provided that no amendment shall be made without stockholder approval if such stockholder approval is necessary to comply with any tax or regulatory requirement. Unless terminated sooner, the Plan will terminate ten years from its effective date.

# **Equity Compensation Plan Summary**

The following table provides information as of December 31, 2020, relating to our equity compensation plan:

	Number of Securities to be Issued Upon Exercise of Outstanding Equity		ighted-Average ercise Price of	Remaining Available for Further Issuance Under Equity Compensation Plans (Excluding Securities Reflected
Plan Category	Grants	Outs	tanding Options	in the First Column)
Equity compensation plan approved by security holders <sup>(1)</sup>	360,169	\$	3.53	639,831
Equity compensation plans not approved by security holders	-	\$	-	-
Total	360,169	\$	3.53	639,831

**Number of Securities** 

(1) Consists solely of the 2018 Incentive Compensation Plan.

## **Director Compensation**

We compensate each non-employee director through annual stock option grants and by paying a cash fee for each board of directors and committee meeting attended. Our directors in 2019, Messrs. Ellwanger, Hampton and Weiland, were paid \$6,000 each and awarded 30,000 restricted stock units. Mr. Weiland resigned as a director on February 10, 2020, and Gerard M. Hayden, Jr. was appointed to replace Mr. Weiland on the same date. On October 21, 2020, our directors Messrs. Ellwanger, Hampton and Hayden resigned from the Board effective the earlier of November 30, 2020 or the appointment of Board replacements. As of November 2, 2020, Messrs. Evans, Pruitt, and Sucoff were elected to our Board. Our Board of Directors will review director compensation annually and adjust it according to then current market conditions and good business practices. See compensation for the year ended December 31, 2020 in the table below.

## **Non-Employee Director Compensation Table**

The following table sets forth summary information concerning compensation paid or accrued for services rendered to us in all capacities to the non-employee members of our Board of Directors for the fiscal year ended December 31, 2020.

Name	Fees Paid in Cash (\$)	Stock Awards (\$) (1)	Option Awards (\$)	Non-Equity Incentive Plan Compensation (\$)	Nonqualified Deferred Compensation Earnings (\$)	All Other Comp (\$)	Total (\$)
David Ellwanger <sup>(3)</sup>	\$ 12,500	\$ -	\$ 14,200			-	\$ 26,700
George Hampton <sup>(3)</sup>	\$ 12,500	\$ -	\$ 14,200	-	-	-	\$ 26,700
Dean Weiland <sup>(2)</sup>	\$ 4,500	\$ -	-	-	-	-	\$ 4,500
Gerard M. Hayden, Jr. <sup>(3)</sup>	\$ 8,000	\$ 48,300	-	-	-	-	\$ 56,300
Maurice E. Evans	\$ 2,000	\$ 80,000	-	-	-	-	\$ 82,000
Michael D. Pruitt	\$ 2,000	\$ 80,000	-	-	-	-	\$ 82,000
Cary W. Sucoff	\$ 2,000	\$ 80,000	-	-	-	-	\$ 82,000

- (1) Represents full fair value at grant date of RSUs granted to our directors, computed in accordance with FASB ASC Topic 718.
- (2) Mr. Weiland resigned as a director on February 10, 2020, and Gerard M. Hayden, Jr. was appointed to replace Mr. Weiland on the same date.
- (3) Mr. Ellwanger, Mr. Hampton and Mr. Hayden resigned as directors effective as of the earlier date of November 30, 202 or the appointment of their respective replacements. Maurice D. Evans, Michael D. Pruitt and Cary W. Sucoff were appointed as directors of the Board as of October 31, 2020.

# ITEM 12. SECURITY OWNERSHIP OF CERTAIN BENEFICIAL OWNERS AND MANAGEMENT AND RELATED STOCKHOLDER MATTERS

The following table sets forth information as of February 28, 2021 regarding the beneficial ownership of our common stock by (i) each person we know to be the beneficial owner of 5% or more of our common stock, (ii) each of our current executive officers, (iii) each of our directors, and (iv) all of our current executive officers and directors as a group. Information with respect to beneficial ownership has been furnished by each director, executive officer or 5% or more stockholder, as the case may be. The address for all executive officers and directors is c/o IMAC Holdings, Inc., 1605 Westgate Circle, Brentwood, Tennessee 37027.

Percentage of beneficial ownership in the table below is calculated based on 13,257,441 shares of common stock outstanding as of February 28, 2021. Beneficial ownership is determined in accordance with the rules of the SEC, which generally attribute beneficial ownership of securities to persons who possess sole or shared voting power or investment power with respect to those securities and includes shares of our common stock issuable pursuant to the exercise of stock options, warrants or other securities that are immediately exercisable or convertible or exercisable or convertible within 60 days of February 28, 2021. Unless otherwise indicated, the persons or entities identified in this table have sole voting and investment power with respect to all shares shown as beneficially owned by them.

Name of Beneficial Owner	Shares Beneficially Owned	Percentage Beneficially Owned
Jeffrey S. Ervin	291,400	2.2%
Matthew C. Wallis, DC	2,151,604	16.2%
Sheri Gardzina	-	*
David Ellwanger	-	*
George Hampton <sup>(1)</sup>	6,438	*
Gerard Hayden	-	*
Edward S. Bredniak 2008 Grantor Retained Annuity Trust <sup>(2)</sup>	699,409	5.3%
Edward S. Bredniak Exempt Trust <sup>(3)</sup>	699,413	5.3%
Jason Brame	686,246	5.1%
All directors and executive officers as a group (6 persons) <sup>(4)</sup>	2,443,004	18.4%

- \* Less than 1% of outstanding shares.
- (1) Includes currently exercisable warrants to purchase 4,292 shares of common stock.
- (2) The beneficiaries of the Edward S. Bredniak 2008 Grantor Retained Annuity Trust (Susan L. Bredniak, trustee) (the "GRAT") are the grantor's spouse and descendants. The GRAT's primary objective is to fund distributions to the grantor's spouse and children.
- (3) The beneficiaries of the Edward S. Bredniak Exempt Trust (Susan L. Bredniak, trustee) (the "Exempt Trust") are the grantor's spouse and descendants. The Exempt Trust has the primary objective of funding distributions to the grantor's grandchildren and later descendants. The GRAT and the Exempt Trust disclaim beneficial ownership of each other's shares of common stock. The address of each trust described in footnotes (3) and (4) is 140 Pearl Street, Suite 100, Buffalo, NY 14202.
- (4) Includes currently exercisable warrants to purchase 4,292 shares of common stock.

#### ITEM 13. CERTAIN RELATIONSHIPS AND RELATED TRANSACTIONS, AND DIRECTOR INDENPENDENCE

#### Policies and Procedures for Transactions with Related Persons

Our board of directors intends to adopt a written related person transaction policy to set forth the policies and procedures for the review and approval or ratification of related person transactions. Related persons include any executive officer, director or a holder of more than 5% of our common stock, including any of their immediate family members and any entity owned or controlled by such persons. Related person transactions refers to any transaction, arrangement or relationship, or any series of similar transactions, arrangements or relationships in which (i) we were or are to be a participant, (ii) the amount involved exceeds \$120,000, and (iii) a related person had or will have a direct or indirect material interest. Related person transactions include, without limitation, purchases of goods or services by or from the related person or entities in which the related person has a material interest, indebtedness, guarantees of indebtedness, and employment by us of a related person, in each case subject to certain exceptions set forth in Item 404 of Regulation S-K under the Securities Act.

We expect that the policy will provide that in any related person transaction, our audit committee and board of directors will consider all of the available material facts and circumstances of the transaction, including: the direct and indirect interests of the related persons; in the event the related person is a director (or immediate family member of a director or an entity with which a director is affiliated), the impact that the transaction will have on a director's independence; the risks, costs and benefits of the transaction to us; and whether any alternative transactions or sources for comparable services or products are available. After considering all such facts and circumstances, our audit committee and board of directors will determine whether approval or ratification of the related person transaction is in our best interests. For example, if our audit committee determines that the proposed terms of a related person transaction are reasonable and at least as favorable as could have been obtained from unrelated third parties, it will recommend to our board of directors that such transaction be approved or ratified. In addition, if a related person transaction will compromise the independence of one of our directors, our audit committee may recommend that our board of directors reject the transaction if it could affect our ability to comply with securities laws and regulations or Nasdaq listing requirements.

Each transaction described in this section was entered into prior to the adoption of our audit committee charter and the foregoing policy proposal.

#### **Corporate Conversion**

Effective June 1, 2018, we converted to a Delaware corporation and changed our name to IMAC Holdings, Inc. Prior to June 1, 2018, we were a Kentucky limited liability company controlled by Matthew C. Wallis, DC, Jason Brame, DC, and Jeffrey S. Ervin. Upon the Corporate Conversion, all of our outstanding membership interests were exchanged on a proportional basis for shares of common stock of IMAC Holdings, Inc.

#### **Business Transactions**

Integrated Medicine and Chiropractic Regeneration Center PSC. Our wholly-owned subsidiary, IMAC Management Services, LLC, holds a long-term Management Services Agreement with Integrated Medicine and Chiropractic Regeneration Center PSC, a professional service corporation controlled by our co-founders Matthew C. Wallis, DC and Jason Brame, DC, which operates two IMAC Regeneration Centers in Kentucky. The Management Services Agreement is exclusive, extends through June 2048 and will automatically renew annually each year thereafter unless written notice is given within 180 days prior to the completion of the extended term. On June 29, 2018, Clinic Management Associates, LLC, controlled by Drs. Wallis and Brame, merged with and into our subsidiary IMAC Management Services, LLC. IMAC Management Services, LLC provides exclusive comprehensive management and related administrative services to the IMAC Regeneration Centers under the Management Services Agreement. Pursuant to the merger agreement with Clinic Management Associates, LLC, we agreed to pay cash or issue shares of our common stock having a value of \$4,598,576 to its former owners. In August 2018, Drs. Wallis and Brame agreed to accept shares of our common stock upon the closing of our initial public offering, which was completed in February 2019, in lieu of any further payments for remaining consideration to be paid under the merger agreement. Under the Management Services Agreement, we will receive service fees based on the cost of the services we provide, plus a specified markup percentage, and a discretionary annual bonus.

IMAC of St. Louis, LLC. We entered into a Unit Purchase Agreement with the equity owners of IMAC of St. Louis, LLC to acquire the remaining 64% of the outstanding units of the limited liability company membership interests we did not already own. This entity, doing business as the Ozzie Smith Center, operates two locations in Missouri. Pursuant to the terms of the Unit Purchase Agreement, we agreed to pay IMAC of St. Louis, LLC's former owners upon the closing our initial public offering, which was completed in February 2019, \$1,000,000 in cash and the remainder in shares of common stock for aggregate consideration of \$1,490,632. The former owners of IMAC of St. Louis, LLC received shares of our common stock upon the closing of our initial public offering in lieu of any further payments for remaining consideration to be paid under the Unit Purchase Agreement. The effective date of the transaction was June 1, 2018.

**IMAC** Regeneration Management of Nashville, LLC. We entered into a Unit Purchase Agreement with the equity owners of IMAC Regeneration Management of Nashville, LLC to acquire the remaining 24% of the outstanding units of the limited liability company membership interests we did not already own for \$110,000 payable in shares of our common stock upon the closing our initial public offering, which was completed in February 2019, and \$190,000 principal amount of 4% convertible notes (on the same terms as in our 2018 private placement described below). The effective date of this transaction was June 1, 2018. IMAC Regeneration Management of Nashville, LLC, now our 100%-owned subsidiary, and IMAC Regeneration Center of Nashville, P.C. previously agreed to a long-term, exclusive management services agreement on November 1, 2016.

Integrated Medicine and Chiropractic Regeneration Center PSC, IMAC Management Services, LLC, IMAC of St. Louis, LLC and IMAC Regeneration Management of Nashville, LLC are related companies having common ownership with us and our controlling stockholders and have been operating together with us as a single group since 2015.

Advantage Hand Therapy and Orthopedic Rehabilitation, LLC. In August 2018, we purchased 100% of the outstanding units of Advantage Hand Therapy and Orthopedic Rehabilitation, LLC, a physical and occupational therapy business with four clinics serving the Springfield, Missouri metropolitan area. The purchase price was \$22,930 in cash (which was paid at the closing of the Unit Purchase Agreement) and \$870,000 payable in shares of our common stock upon the closing our initial public offering, which was completed in February 2019.

**BioFirma, LLC.** On August 20, 2018, we acquired a 70% ownership position in BioFirma, LLC for \$1,000 in cash. On October 1, 2019, the minority interest holder in BioFirma assigned the remaining 30% ownership interest to us in exchange for the assumption of the liabilities associated with such interest. On December 31, 2019, we completed the sale of substantially all of the assets of BioFirma to Self Care Regeneration LLC for proceeds of \$320,800, plus reimbursement of certain expenses, all of which are due to be paid to us no later than June 29, 2020. As of December 31, 2020, the acquirer of the assets had paid \$10,000 in cash and us medical supplies valued at \$82,500 as a payment in-kind. We have recorded a bad debt charge for the remaining selling price, \$257,000. The acquisition and disposition of this entity was not considered significant as measured under specific financial tests of the SEC.

**Progressive Health and ISDI.** In April 2019, we acquired the non-medical assets of, and management agreements for, a regenerative medicine and physical medicine practice operating in three locations in the Chicago, Illinois metropolitan area The purchase price was \$4,159,570 paid in 1,002,306 shares of our common stock.. The Arlington Heights location occupies 3,390 square feet and has a lease which expires in July 2023. The Buffalo Grove location occupies 2,850 square feet and has a lease which expires in October 2020.

*Integrative RehabMedicine, SC.* In November 2019, we entered into a management agreement for a one year term that auto-renews for an occupational and physical therapy practice in Rockford, Illinois. This location occupies 3,056 square feet and has a lease that expires in July 2023.

Chiropractic Health of Southwest Florida. In January 2020, we acquired the assets and assumed the building lease liability of Chiropractic Health of Southwest Florida, Inc. (CHSF) in Bonita Springs, Florida. The building lease expires in <u>December</u> 2024. The acquisition of this practice expands into a new market where we can provide additional services from what was being provided, which included physical therapy, chiropractic care and soft tissue therapies.

**Campbell Chiropractic.** In August 2020, we entered into a sublease agreement with Campbell Chiropractic in Richmond, Kentucky. The shared space arrangement allows us full access to the space twice weekly. This facility provides chiropractic care and will allow collaboration opportunities in the future.

**Lockwood Chiropractic, LLC.** We acquired the chiropractic clinic of Lockwood Chiropractic in Webster Groves, Missouri, a suburb of St. Louis, in November 2020 in a Practice Purchase Agreement. The facility will continue to operate under the direction of Sharon Whalen, D.C. and will provide us the opportunity to provide our services to a wider patient base outside the city.

#### **Related Party Transactions**

On June 1, 2018, we entered into a note payable to the Edward S. Bredniak Revocable Trust, the trustee of which is Edward S. Bredniak, a former director of our company, in the amount of up to \$2,000,000. An existing note payable with this entity with an outstanding balance of \$379,675.60 was combined into the new note payable. The note carries an interest rate of 10% per annum and all outstanding balances are due and payable 13 months after the closing of this offering. On June 28, 2019, we entered into an amendment to this note (the "Amendment"). Among other things, the Amendment provided for the extension of the maturity of the note to January 5, 2021, reduced the principal amount of the note from \$2,000,000 to \$1,750,000, corrected the name of the lender under the note from The Edward S. Bredniak Revocable Trust u/a dated 8/14/2015 to Edward S. Bredniak, and provided for the payment of any outstanding amounts under the note which exceed \$1,750,000 as of the date of the Amendment. The proceeds of this note are being used to satisfy ongoing working capital needs, expenses related to the preparation for our initial public offering, equipment and construction costs related to new clinic locations, and potential business combination and transaction expenses. In November 2020, we entered into an amendment to this note (the "Amendment 2.0") that provided for the extension of the maturity of the note to January 5, 2022. See also "Management's Discussion and Analysis of Financial Condition and Results of Operations – Liquidity and Capital Resources."

On March 4, 2020, the Company entered into a series of 10% Promissory Notes with two independent directors of the Company, George Hampton and Gerard M. Hayden, Jr., as well as Jeffrey S. Ervin, Chief Executive Officer and director, and Matthew C. Wallis, DC, Chief Operating Officer and director, pursuant to which the Company borrowed a total of \$200,000 from these individuals to be used by the Company to fund its working capital requirements. The borrowings under the notes are unsecured and bear interest at a rate of 10% per annum, with interest deferred through and payable on the maturity date. The principal and interest were paid on March 25, 2020.

## **Indemnification Agreements**

We have entered into an indemnification agreement with each of our directors and executive officers. The indemnification agreements and our certificate of incorporation and bylaws require us to indemnify our directors and executive officers to the fullest extent permitted by Delaware law.

## **Director Independence**

Our Board of Directors has determined that Messrs. Evans, Pruitt and Sucoff, representing a majority of our directors, are independent directors (as currently defined in Rule 5605(a)(2) of the NASDAQ listing rules). In determining the independence of our directors, the Board of Directors considered all transactions in which the Company and any director had any interest, including those discussed above. The independent directors meet as often as necessary to fulfill their responsibilities, including meeting at least twice annually in executive session without the presence of non-independent directors and management.

#### ITEM 14. PRINCIPAL ACCOUNTING FEES AND SERVICES

In 2018, the Board selected Daszkal Bolton LLP as its independent accountant to audit the registrant's financial statements. Since they were retained, there have been (1) no disagreements between us and Daszkal Bolton LLP on any matters of accounting principle or practices, financial statement disclosure, or auditing scope or procedures and (2) no reportable events within the meaning set forth in Item 304(a)(1)(v) of Regulation S-K. Daszkal Bolton LLP has not issued any reports on our financial statements during the previous two fiscal years that contained any adverse opinion or a disclaimer of opinion or were qualified or modified as to uncertainty, audit scope or accounting principle. In connection with the audit of the 2020 and 2019 financial statements, we entered into an engagement agreement with Daszkal Bolton LLP which sets forth the terms by which Daszkal Bolton LLP has performed audit and related professional services for us. A representative from Daszkal Bolton LLP is expected to be present at the stockholder's meeting, will be able to make a statement if desired and will be available to respond to questions.

The following table sets forth the aggregate accounting fees paid by us for the year ended December 31, 2020 and the year ended December 31, 2019. The below fees were paid to the firm Daszkal Bolton LLP. All non-audit related services in the table were pre-approved and/or ratified by the Board of Directors prior to our initial public offering or the Audit Committee of our Board of Directors following our initial public offering.

	Yea	ar Ended		Year Ended
Type of Fees	Decem	ber 31, 2020	De	ecember 31, 2019
Audit fees	\$	149,000	\$	133,590
Audit related fees		27,750		23,500
Tax fees		8,000		20,000
Total	\$	192,750	\$	177,090

#### **Types of Fees Explanation**

**Audit Fees.** Audit fees were incurred for accounting services rendered for the audit of our consolidated financial statements for the years ended December 31, 2020 and 2019 and reviews of quarterly consolidated financial statements.

Audit Related Fees. We incurred fees in connection with accounting reviews for Form-3 Comfort Letters to Underwriters.

# Audit Committee Pre-Approval of Services by Independent Registered Public Accounting Firm

Section 10A(i)(1) of the Exchange Act and related SEC rules require that all auditing and permissible non-audit services to be performed by our principal accountants be approved in advance by the Audit Committee of the Board. Pursuant to Section 10A(i)(3) of the Exchange Act and related SEC rules, the Audit Committee has established procedures by which the Chairman of the Audit Committee may pre-approve such services provided that the pre-approval is detailed as to the particular service or category of services to be rendered and the Chairman reports the details of the services to the full Audit Committee at its next regularly scheduled meeting.

The audit committee has considered the services provided by Daszkal Bolton LLP as disclosed above in the captions "audit fees" and "tax fees" and has concluded that such services are compatible with the independence of Daszkal Bolton LLP as our principal accountant.

Our Board has considered the nature and amount of fees billed by our independent auditors and believes that the provision of services for activities unrelated to the audit is compatible with maintaining our independent auditors' independence.

## PART IV

# ITEM 15. EXHIBITS, FINANCIAL STATEMENT SCHEDULES

10.9

Exhibit Number	Description
2.1	Agreement and Plan of Merger, dates as of April 1, 2019, by and among IMAC Holdings Inc., IMAC Management of Illinois, LLC, ISDI Holdings Inc. and Jason Hui (filed as Exhibit 2.1 to the Company's Current Report on Form 8-K filed with the SEC on April 3, 2019 and incorporated herein by reference).
2.2	Amendment to Agreement and Plan of Merger, dated April 19, 2019, by and among IMAC Holdings Inc., IMAC Management of Illinois, LLC, ISDI Holdings, Inc., ISDI Holdings II, Inc., PHR Holdings, Inc., and Jason Hui (filed as Exhibit 2.2 to the Company's Current Report on Form 8-K filed with the SEC on April 3, 2019 and incorporated herein by reference).
3.1	Certificate of Incorporation of IMAC Holdings, Inc. (filed as Exhibit 3.1 to the Company's Registration Statement on Form S-1 filed with the SEC on September 17, 2018 and incorporated herein by reference).
3.2	Certificate of Amendment to the Certificate of Incorporation of IMAC Holdings, Inc. (filed as Exhibit 3.2 to the Company's Registration Statement on Form S-1/A filed with the SEC on December 10, 2018 and incorporated herein by reference).
3.3	Certificate of Correction of the Certificate of Incorporation of IMAC Holdings, Inc. filed with the Delaware Secretary of State on August 8, 2019 (filed as Exhibit 3.4 to the Company's Current Report on Form 8-K filed with the SEC on August 9, 2019 and incorporated herein by reference).
3.4	Bylaws of IMAC Holdings, Inc. (filed as Exhibit 3.2 to the Company's Registration Statement on Form S-1 filed with the SEC on September 17, 2018 and incorporated herein by reference).
4.1	<u>Specimen Common Stock Certificate (filed as Exhibit 4.1 to the Company's Registration Statement on Form S-1 filed with the SEC on September 17, 2018 and incorporated herein by reference).</u>
4.2	Form of Common Stock Warrant certificate (filed as Exhibit 4.2 to the Company's Registration Statement on Form S-1/A filed with the SEC on December 3, 2018 and incorporated herein by reference).
4.3	Form of Warrant Agency Agreement between IMAC Holdings, Inc. and Equity Stock Transfer, LLC (filed as Exhibit 4.3 to the Company's Registration Statement on Form S-1/A filed with the SEC on December 3, 2018 and incorporated herein by reference).
4.4	Form of Underwriters' Unit Purchase Option (filed as Exhibit 4.4 to the Company's Registration Statement on Form S-1/A filed with the SEC on February 8, 2019 and incorporated herein by reference).
4.5	Description of the Securities Registered Pursuant to Section 12 of the Securities Exchange Act of 1934 (filed as Exhibit 4.5 to the Company's Annual Report on Form 10-K filed with the SEC on March 26, 2020 and incorporated herein by reference).
10.1†	2018 Incentive Compensation Plan (filed as Exhibit 10.1 to the Company's Registration Statement on Form S-1 filed with the SEC on September 17, 2018 and incorporated herein by reference).
10.2	Form of Indemnification Agreement (filed as Exhibit 10.2 to the Company's Registration Statement on Form S-1 filed with the SEC on September 17, 2018 and incorporated herein by reference).
10.3	Form of Securities Purchase Agreement between IMAC Holdings, LLC and investors listed therein (filed as Exhibit 10.3 to the Company's Registration Statement on Form S-1 filed with the SEC on September 17, 2018 and incorporated herein by reference).
10.4	Management Services Agreement between IMAC Holdings, LLC and Integrated Medicine and Chiropractic Regeneration Center PSC (filed as Exhibit 10.4 to the Company's Registration Statement on Form S-1 filed with the SEC on September 17, 2018 and incorporated herein by reference).
10.5	<u>Unit Purchase Agreement among IMAC Holdings, Inc., IMAC of St. Louis, LLC and certain unitholders of IMAC of St. Louis LLC (filed as Exhibit 10.5 to the Company's Registration Statement on Form S-1 filed with the SEC on September 17, 2018 and incorporated herein by reference).</u>
10.6	<u>Promissory Note for \$1,232,500, dated March 29, 2018, to Independence Bank of Kentucky (filed as Exhibit 10.9 to the Company's Registration Statement on Form S-1 filed with the SEC on September 17, 2018 and incorporated herein by reference).</u>
10.7	Commercial Line of Credit Agreement, dated May 1, 2018, between Integrated Medicine and Chiropractic Regeneration Center of St. Louis, LLC and Independence Bank of Kentucky (filed as Exhibit 10.12 to the Company's Registration Statement on Form S-1 filed with the SEC on September 17, 2018 and incorporated herein by reference).
10.8	Promissory Note for \$2,000,000, dated June 1, 2018, to Edward S. Bredniak Revocable Trust U/A Dated August 14, 2015 (filed as Exhibit 10.15 to the Company's Registration Statement on Form S-1 filed with the SEC on September 17, 2018 and incorporated herein by reference).

Merger Agreement with Clinic Management Associates, LLC (filed as Exhibit 10.16 to the Company's Registration Statement on Form S-1 filed with the SEC on December 3, 2018 and incorporated herein by reference).

10.10

<u>Unit Purchase Agreement for Advantage Hand Therapy (filed as Exhibit 10.17 to the Company's Registration Statement on Form S-1 filed with the SEC on December 3, 2018 and incorporated herein by reference).</u>

- 10.11 Addendum to Merger Agreement with Clinic Management Associates, LLC (filed as Exhibit 10.18 to the Company's Registration Statement on Form S-1 filed with the SEC on October 26, 2018 and incorporated herein by reference).
- 10.12 Addendum to Unit Purchase Agreement among IMAC Holdings, Inc., IMAC of St. Louis, LLC and certain unitholders of IMAC of St. Louis LLC (filed as Exhibit 10.19 to the Company's Registration Statement on Form S-1 filed with the SEC on October 26, 2018 and incorporated herein by reference).
- 10.13† Employment Agreement, dated as of March 1, 2019, between IMAC Holdings, Inc. and Jeffrey S. Ervin (filed as Exhibit 10.13 to the Company's Current Report on Form 10-K filed with the SEC on April 16, 2019 and incorporated herein by reference).
- 10.14† Employment Agreement, dated as of March 1, 2019, between IMAC Holdings, Inc. and Matthew C. Wallis (filed as Exhibit 10.14 to the Company's Current Report on Form 10-K filed with the SEC on April 16, 2019 and incorporated herein by reference).
- 10.15† Employment Agreement, dated as of April 19, 2019, between IMAC Holdings, Inc. and Jason Hui (filed as Exhibit 10.1 to the Company's Current Report on Form 8-K filed with the SEC on April 25, 2019 and incorporated herein by reference).
- Amendment to the 10.00% Promissory Note Due December 31, 2019, dated June 28, 2019, by and between IMAC Holdings, Inc. and Edward S. Bredniak (filed as Exhibit 10.1 to the Company's Current Report on Form 8-K filed with the SEC on July 5, 2019 and incorporated herein by reference).
- 10.17 <u>Lease, dated as of March 1, 2019, by and between Advantage Therapy, LLC and Sagamore Hill Development Company, LLC (filed as Exhibit 10.1 to the Company's Quarterly Report on Form 10-Q filed with the SEC on November 14, 2019 and incorporated herein by reference).</u>
- 10.18 Purchase Agreement, dated as of July 15, 2019, by and between the Company and Lincoln Park Capital Fund, LLC (filed as Exhibit 10.1 to the Company's Current Report on Form 8-K filed with the SEC on July 16, 2019 and incorporated herein by reference).
- 10.19 Registration Rights Agreement, dated as of July 15, 2019, by and between the Company and Lincoln Park Capital Fund, LLC (filed as Exhibit 10.2 to the Company's Current Report on Form 8-K filed with the SEC on July 16, 2019 and incorporated herein by reference).
- 10.20 Amended and Restated Term Note, dated as of September 19, 2019, made by Progressive Health and Rehabilitation, LTD in favor of PNC Bank, National Association (filed as Exhibit 10.1 to the Company's Quarterly Report on Form 10-Q filed with the SEC on November 14, 2019 and incorporated herein by reference).
- 10.21 Form of 10% Promissory Note issued by IMAC Holdings, Inc. (filed as Exhibit 10.1 to the Company's Current Report on Form 8-K filed with the SEC on March 9, 2020 and incorporated herein by reference).
- 10.22†\* Employment Agreement, dated as of October 1, 2018, between IMAC Holdings, Inc. and Sheri Gardzina.
- 21.1\* List of subsidiaries.
- 31.1\* Certification of Principal Executive Officer pursuant to Section 302 of the Sarbanes-Oxley Act of 2002
- 31.2\* <u>Certification of Principal Financial Officer pursuant to Section 302 of the Sarbanes-Oxley Act of 2002</u>
- 32.1\* Certification of Principal Executive Officer pursuant to Section 906 of the Sarbanes-Oxley Act of 2002
- 32.2\* <u>Certification of Principal Financial Officer pursuant to Section 906 of the Sarbanes-Oxley Act of 2002</u>
- † Compensatory plan or agreement.
- Filed herewith
- + The certifications attached as Exhibits 32.1 and 32.2 that accompany this Annual Report on Form 10-K are not deemed filed with the Securities and Exchange Commission and are not to be incorporated by reference into any filing of IMAC Holdings, Inc. under the Securities and Exchange Act of 1933, as amended, or the Securities and Exchange Act of 1934, as amended, whether made before or after the date of this 10-K, irrespective of any general incorporation language contained in such filings.

All other schedules are omitted because they are not applicable or the required information is shown in the consolidated financial statements or notes thereto.

## ITEM 16. FORM 10-K SUMMARY

None.

# **SIGNATURES**

Pursuant to the requirements of Section 13 or 15(d) of the Securities Exchange Act of 1934, the registrant has duly caused this report to be signed on its behalf by the undersigned, thereunto duly authorized.

# IMAC HOLDINGS, INC.

Dated: March 4, 2021	By:	/s/ Jeffrey S. Ervin
	Name:	Jeffrey S. Ervin
	Title:	Chief Executive Officer

Pursuant to the requirements of the Securities Exchange Act of 1934, this report has been signed by the following persons on behalf of the registrant and in the capacities and on the dates indicated:

Name	Title	Date
/s/ Jeffrey S. Ervin Jeffrey S. Ervin	Director and Chief Executive Officer (Principal Executive Officer)	March 4, 2021
/s/ Sheri Gardzina Sheri Gardzina	Chief Financial Officer (Principal Financial and Accounting Officer)	March 4, 2021
/s/ Matthew C. Wallis Matthew C. Wallis	Director and Chief Operating Officer	March 4, 2021
/s/ Maurice E. Evans Maurice E. Evans	Director	March 4, 2021
/s/ Michael D. Pruitt Michael D. Pruitt	Director	March 4, 2021
/s/ Cary W. Sucoff Cary W. Sucoff	Director	March 4, 2021
	83	

#### CERTIFICATION UNDER SECTION 302 OF THE SARBANES-OXLEY ACT OF 2002

- I, Jeffrey Ervin, Chief Executive Officer of IMAC Holdings, Inc. (the "Registrant"), certify that:
- 1. I have reviewed this Annual Report on Form 10-K for the twelve months ended December 31, 2020 of IMAC Holdings, Inc. (the "Annual Report");
- 2. Based on my knowledge, this Annual Report does not contain any untrue statement of a material fact or omit to state a material fact necessary to make the statements made, in light of the circumstances under which such statements were made, not misleading with respect to the period covered by this Annual Report;
- 3. Based on my knowledge, the financial statements, and other financial information included in this Annual Report, fairly present in all material respects the financial condition, results of operations and cash flows of the Registrant as of, and for, the periods presented in this Annual Report;
- 4. The Registrant's other certifying officer and I are responsible for establishing and maintaining disclosure controls and procedures (as defined in Exchange Act Rules 13a-15(e) and 15d-15(e)) and internal control over financial reporting (as defined in Exchange Act Rules 13a-15(f) and 15d-15(f)) for the Registrant and have:
- (a) Designed such disclosure controls and procedures, or caused such disclosure controls and procedures to be designed under my supervision, to ensure that material information relating to the Registrant, including its consolidated subsidiaries, is made known to me by others within those entities, particularly during the period in which this Annual Report is being prepared;
- (b) Designed such internal control over financial reporting, or caused such internal control over financial reporting to be designed under my supervision, to provide reasonable assurance regarding the reliability of financial reporting and the preparation of financial statements for external purposes in accordance with generally accepted accounting principles;
- (c) Evaluated the effectiveness of the Registrant's disclosure controls and procedures and presented in this Annual Report my conclusions about the effectiveness of the disclosure controls and procedures, as of the end of the period covered by this Annual Report based on such evaluation; and
- (d) Disclosed in this report any change in the Registrant's internal control over financial reporting that occurred during the Registrant's most recent fiscal quarter (the Registrant's fourth fiscal quarter in the case of an annual report) that has materially affected, or is reasonably likely to materially affect, the Registrant's internal control over financial reporting; and
- 5. The Registrant's other certifying officer and I have disclosed, based on my most recent evaluation of internal control over financial reporting, to the Registrant's auditors and the audit committee of the Registrant's board of directors (or persons performing the equivalent functions):
- (a) All significant deficiencies and material weaknesses in the design or operation of internal control over financial reporting which are reasonably likely to adversely affect the Registrant's ability to record, process, summarize and report financial information; and
- (b) Any fraud, whether or not material, that involves management or other employees who have a significant role in the Registrant's internal control over financial reporting.

Date: March 4, 2021 By: /s/ Jeffrey Ervin

Name: Jeffrey Ervin

Title: Chief Executive Officer (Principal Executive Officer)

#### CERTIFICATION UNDER SECTION 302 OF THE SARBANES-OXLEY ACT OF 2002

- I, Sheri Gardzina, Interim Chief Financial Officer of IMAC Holdings, Inc. (the "Registrant"), certify that:
- 1. I have reviewed this Annual Report on Form 10-K for the twelve months ended December 31, 2020 of IMAC Holdings, Inc. (the "Annual Report");
- 2. Based on my knowledge, this Annual Report does not contain any untrue statement of a material fact or omit to state a material fact necessary to make the statements made, in light of the circumstances under which such statements were made, not misleading with respect to the period covered by this Annual Report;
- 3. Based on my knowledge, the financial statements, and other financial information included in this Annual Report, fairly present in all material respects the financial condition, results of operations and cash flows of the Registrant as of, and for, the periods presented in this Annual Report;
- 4. The Registrant's other certifying officer and I are responsible for establishing and maintaining disclosure controls and procedures (as defined in Exchange Act Rules 13a-15(e) and 15d-15(e)) and internal control over financial reporting (as defined in Exchange Act Rules 13a-15(f) and 15d-15(f)) for the Registrant and have:
- (a) Designed such disclosure controls and procedures, or caused such disclosure controls and procedures to be designed under my supervision, to ensure that material information relating to the Registrant, including its consolidated subsidiaries, is made known to me by others within those entities, particularly during the period in which this Annual Report is being prepared;
- (b) Designed such internal control over financial reporting, or caused such internal control over financial reporting to be designed under my supervision, to provide reasonable assurance regarding the reliability of financial reporting and the preparation of financial statements for external purposes in accordance with generally accepted accounting principles;
- (c) Evaluated the effectiveness of the Registrant's disclosure controls and procedures and presented in this Annual Report my conclusions about the effectiveness of the disclosure controls and procedures, as of the end of the period covered by this Annual Report based on such evaluation; and
- (d) Disclosed in this report any change in the Registrant's internal control over financial reporting that occurred during the Registrant's most recent fiscal quarter (the Registrant's fourth fiscal quarter in the case of an annual report) that has materially affected, or is reasonably likely to materially affect, the Registrant's internal control over financial reporting; and
- 5. The Registrant's other certifying officer and I have disclosed, based on my most recent evaluation of internal control over financial reporting, to the Registrant's auditors and the audit committee of the Registrant's board of directors (or persons performing the equivalent functions):
- (a) All significant deficiencies and material weaknesses in the design or operation of internal control over financial reporting which are reasonably likely to adversely affect the Registrant's ability to record, process, summarize and report financial information; and
- (b) Any fraud, whether or not material, that involves management or other employees who have a significant role in the Registrant's internal control over financial reporting.

Date: March 4, 2021 By: /s/ Sheri Gardzina

Name: Sheri Gardzina

Title: Chief Financial Officer (Principal Financial Officer)

## CERTIFICATION UNDER SECTION 906 OF THE SARBANES-OXLEY ACT OF 2002

In connection with the filing by IMAC Holdings, Inc. (the "<u>Registrant</u>") of its Annual Report on Form 10-K for the year ended December 31, 2020 (the "<u>Annual Report</u>") with the Securities and Exchange Commission, I, Jeffrey Ervin, certify, pursuant to 18 U.S.C. Section 1350, as adopted pursuant to Section 906 of the Sarbanes-Oxley Act of 2002, that:

- (i) The Annual Report fully complies with the requirements of Section 13(a) or Section 15(d), as applicable, of the Securities Exchange Act of 1934, as amended; and
- (ii) The information contained in the Annual Report fairly presents, in all material respects, the financial condition and results of operations of the Registrant.

A signed original of this written statement required by Section 906 has been provided to the Registrant and will be retained by the Registrant and furnished to the Securities and Exchange Commission or its staff upon request.

Date: March 4, 2021 By: /s/ Jeffrey Ervin

Name: Jeffrey Ervin

Title: Chief Executive Officer (Principal Executive Officer)

## CERTIFICATION UNDER SECTION 906 OF THE SARBANES-OXLEY ACT OF 2002

In connection with the filing by IMAC Holdings, Inc. (the "Registrant") of its Annual Report on Form 10-K for the year ended December 31, 2020 (the "Annual Report") with the Securities and Exchange Commission, I, Dwight Anthony Bond, certify, pursuant to 18 U.S.C. Section 1350, as adopted pursuant to Section 906 of the Sarbanes-Oxley Act of 2002, that:

- (i) The Annual Report fully complies with the requirements of Section 13(a) or Section 15(d), as applicable, of the Securities Exchange Act of 1934, as amended; and
- (ii) The information contained in the Annual Report fairly presents, in all material respects, the financial condition and results of operations of the Registrant.

A signed original of this written statement required by Section 906 has been provided to the Registrant and will be retained by the Registrant and furnished to the Securities and Exchange Commission or its staff upon request.

Date: March 4, 2021 By: /s/ Sheri Gardzina

Name: Sheri Gardzina
Title: Chief Financial Officer
(Principal Financial Officer)